

Credit Card Transaction Report

Q4

Q3

Q2

Q1

week_start_date

All

Revenue

57M

Amount

46M

Total Interest

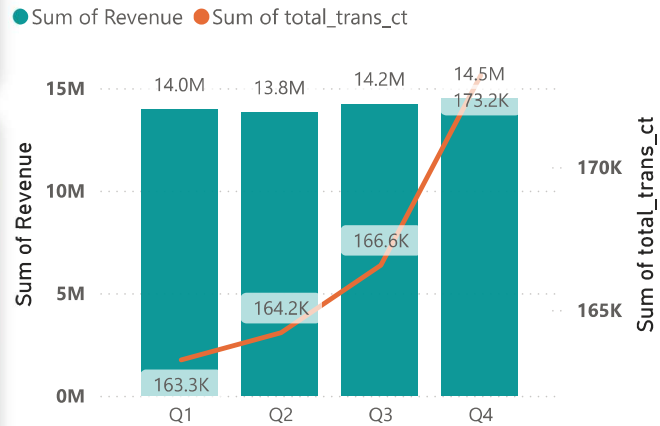
8M

Count

667K

card_category	Sum of Revenue	Sum of total_trans_amt	Sum of interest_earned
Blue	4,71,88,611.62	37840749	66,14,172.62
Gold	25,33,682.16	2091362	3,84,755.16
Platinum	11,35,608.05	953314	1,61,629.05
Silver	56,59,108.98	4647596	8,21,922.98
Total	5,65,17,010.81	45533021	79,82,479.81

QTR Revenue and total trans count



F

M

Low

Med

High

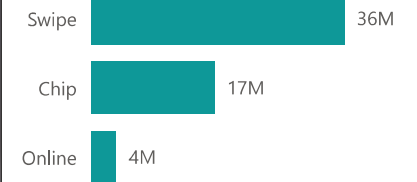
Gold

Silver

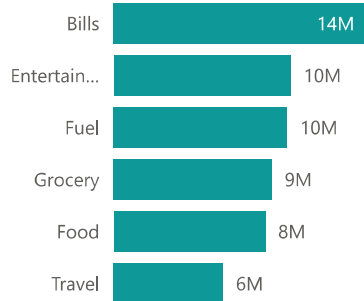
Blue

Plati...

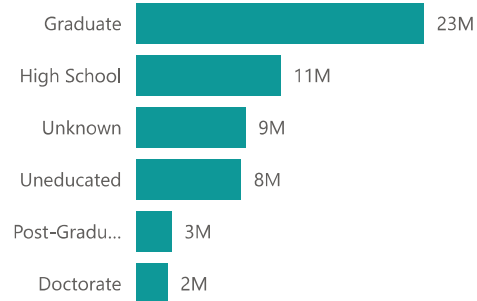
Revenue by Customer Job



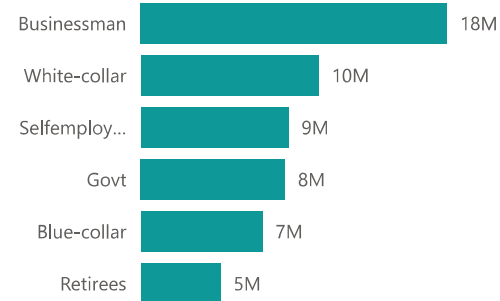
Revenue by Expenditure type



Revenue by Education level



Revenue by Customer Job



Revenue by Card Type

