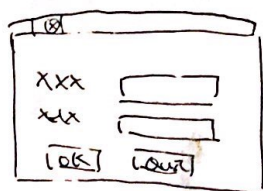
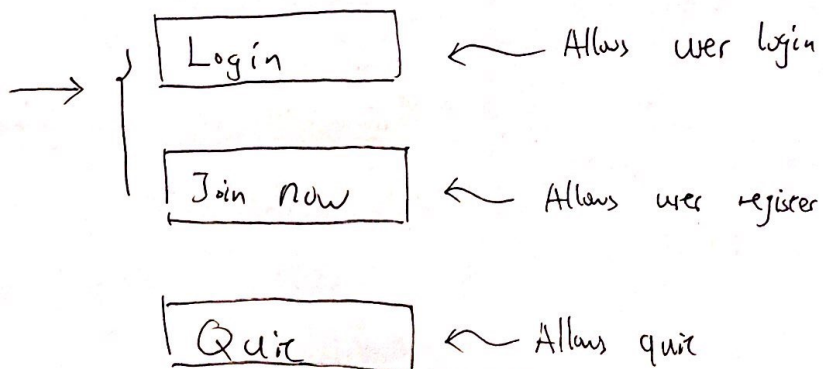


Welcome to App name



Pop up windows
when clicked.



Graph

Main Page

Stock Info

Sentiment Analysis

Corporate Finance

Modify Portfolio

View portfolio

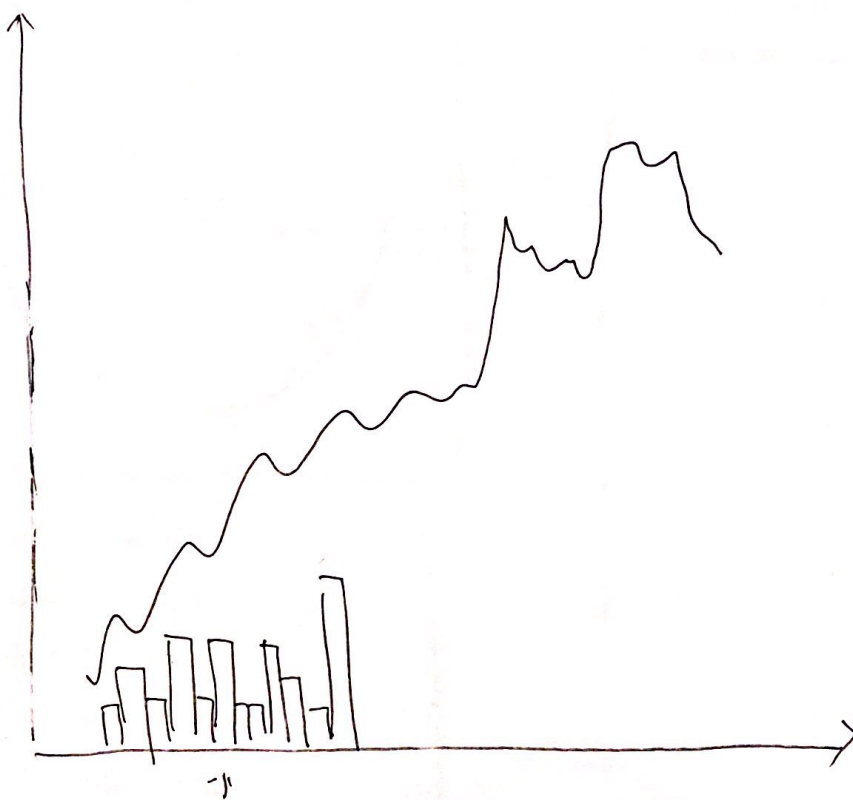
Quit/Log out

Back ← go back

Stock Info : See up

xxx	
xxx	
xxx	
xxx	
xxx	
xxx	
OK	No

↑
Pop up window
to see up graph



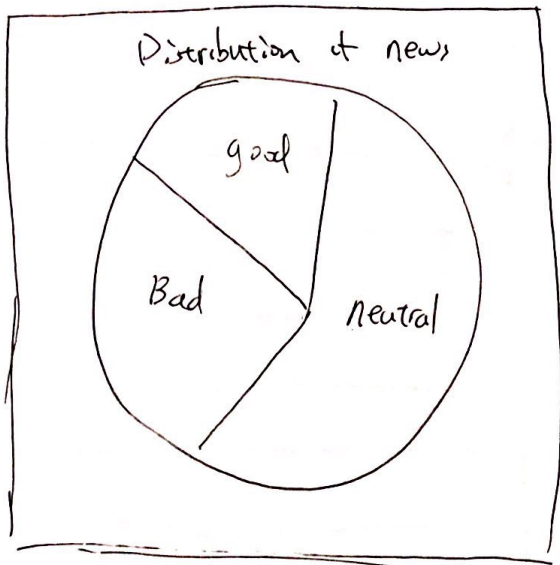
Is actually candle plot - and will include moving
average / trading volume depending on user choice

Back


Sentiment Analysis: Set up

Name
☒ ☐ ☐

↑
pop-up window that
sets up



good : x x x
Bad : x x x
Very good : x x x
Very Bad : x x x
Neutral : x x x



Scroll bars

← news page

Back

Corporate Finance: Secur →

Stock:
type:
Time:

pop-up

Balance sheet	

Cash-flow					

Income Statement					

Back

Modify : Set-ur

7

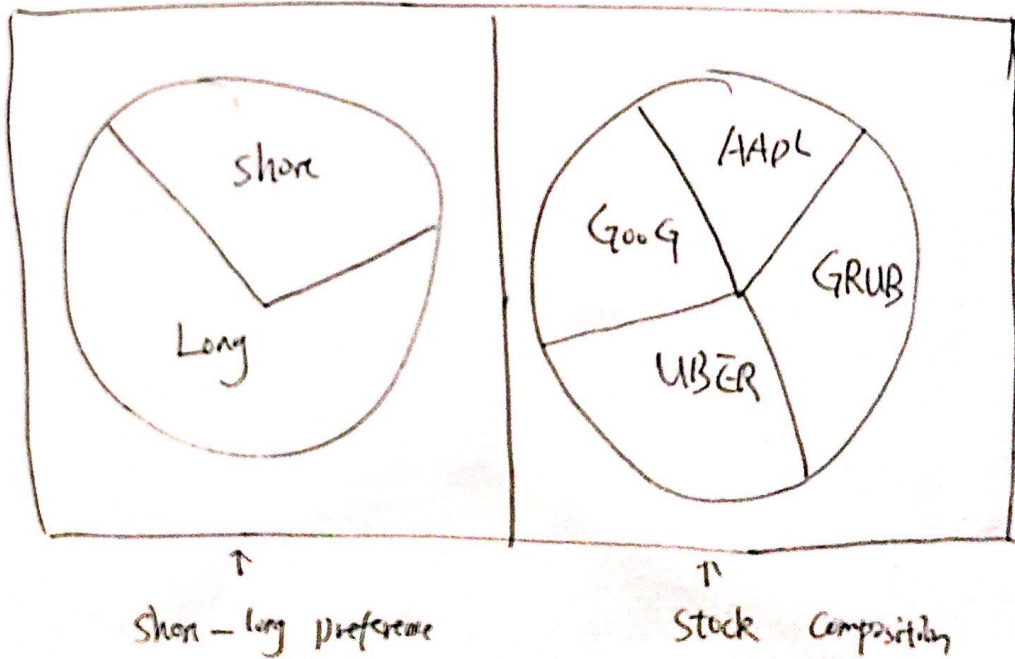
A hand-drawn form with a rectangular border. Inside, there are three rows of text labels followed by empty rectangular input boxes. The labels are 'type', 'stock', and 'quantity'. At the bottom of the form, there are two separate rectangular boxes containing the text 'OK' and 'NO'.

[illegible]

Back

Portfolio Summary :

Stat Summary	
Value: xxx	Initial Capital: xxx
Liquidity: xxx	Favored stock: xxx
Return: xxx	



Wrong Password! Reenter?

↓
redirect to login

Login

No user found! Join?

↓
Direct to register
↓
writes file locally