

Online Food Corner



Submitted to:
Sir Samyan Qayyum Wahla



Rida Mahmood	Anmol Tariq	Tooba Naseer
2016-CE-54	2016-CE-71	2016-CE-72

Admin FrontEnd Screens:



1.Database used in that screen

- Users
- Employees
- Designation

2.From which screen, navigation of that screen is available

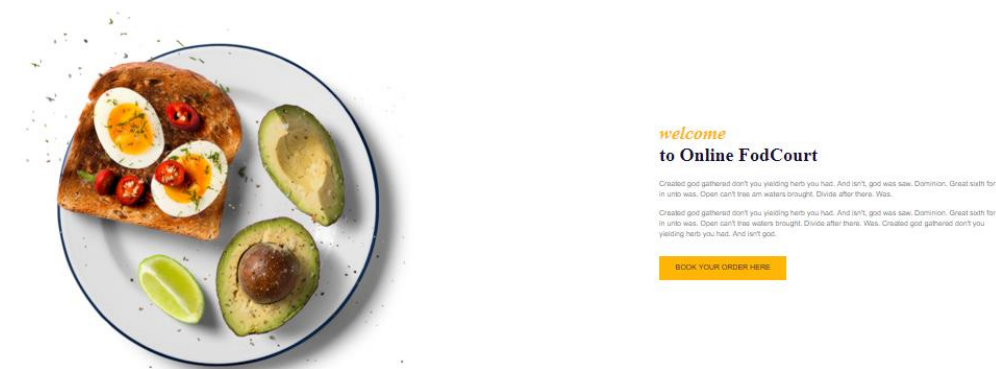
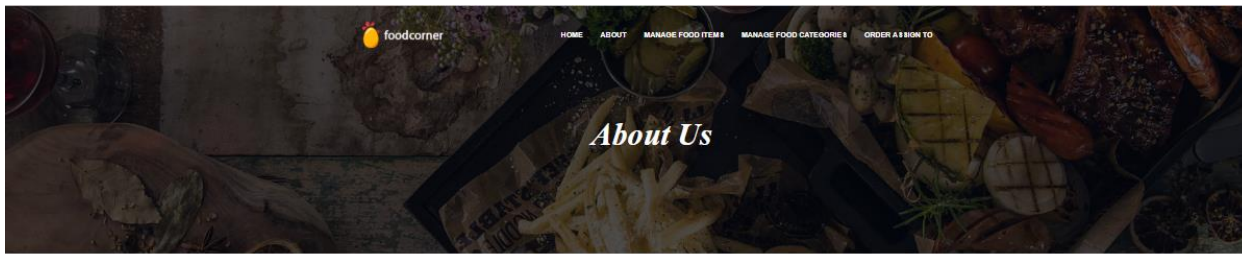
If an employee type is an Admin, and signup his/her account, then he will be able to see this screen.

3.Which actor is authorized to use that screen

Admin

4.Which feature is linked with that screen

After Admin's SignUp/Login, this is the screen of Homepage of Admin, from which he can manage food categories and food items, assign order to chef or deliverer.



1.Database used in the screen

- Users
- Employees
- Designation

2.From which screen, navigation of that screen is available

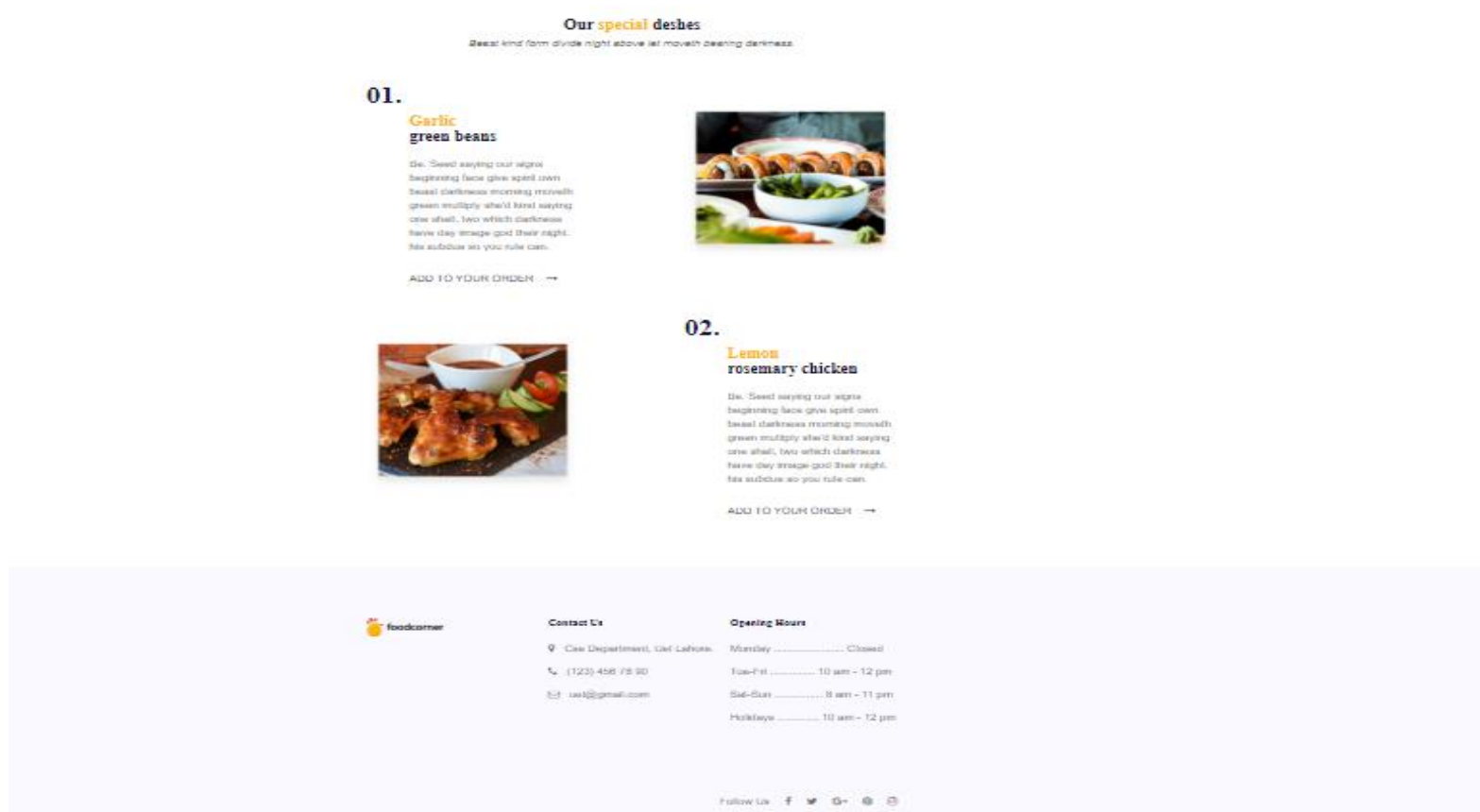
If an employee type is an Admin, and signup his/her account, then he will be able to see this screen.

3.Which actor is authorized to use that screen

Admin

4.Which feature is linked with that screen

After Admin's SignUp/LogIn, this is screen of Homepage of Admin, from which he can see or edit the details of food corner.



1.Database used in that screen

- MenuCard
- FoodCategory

2.From which screen, navigation of that screen is available

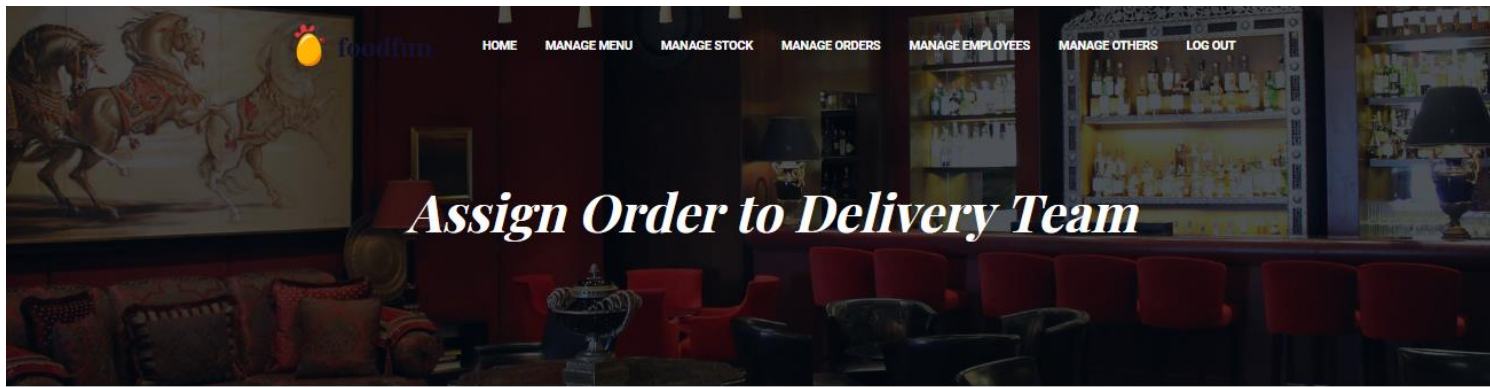
If an employee type is an Admin, and signup his/her account, then he will be able to see this screen.

3.Which actor is authorized to use that screen

Admin

4.Which feature is linked with that screen

After Admin's SignUp/LogIn, this is screen of Homepage of Admin, from which he can manage food categories and food items, assign order to chef or deliverer.



[Create New](#)

Orderid	Name	AssignmentDate	DeliveryAddress	
4	A	4/27/2019 1:33:04 PM	59-phkasj	Edit Delete

1.Database used in that screen

- Orders
- Orders Delivery Teams
- Employees

2.From which screen, navigation of that screen is available

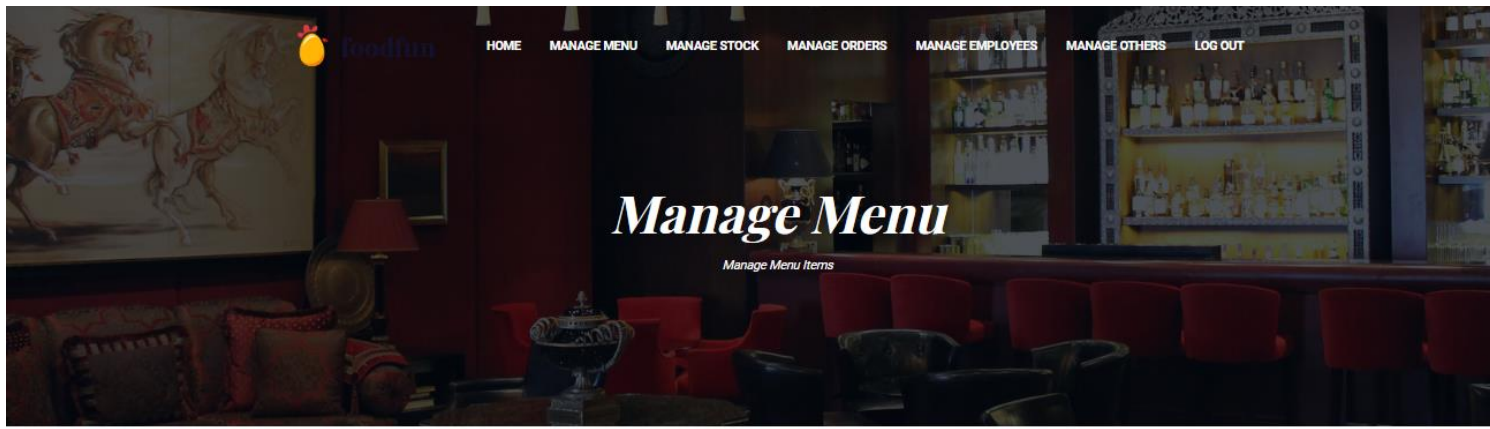
From Admin's homepage, when admin has to order to delivery team.

3.Which actor is authorized to use that screen



Admin

4.Which feature is linked with that screen

Assign orders to delivery team



[Create New](#)

Picture	Name	Description	QuantityPerUnit	UnitPrice	CategoryName	
	Cheese burger	tasty cheese burger	5 pound	200.00	Mexican	Edit Details Delete
	pasta	cdsasds	34 kg	200.00	Mexican	Edit Details Delete

Activate Windows
Go to Settings to activate Windows

1.Database used in that screen

- MenuCard

2.From which screen, navigation of that screen is available

From admin's homepage, when he has to edit or delete food item from the menu card.

3.Which actor is authorized to use that screen

Admin

4.Which feature is linked with that screen

From this screen, Admin of the foodcorner can add, update or delete the food items in the menu.



[Create New](#)

EmployeeRegNo	HireDate	Type	FirstName	designationOfEmployee	
2016-cd-44	12/4/2012 12:00:00 AM	Admin	Sadiaa	Manager	Edit Details Delete
2016-cd-88		Deliverer	anmol	Deliverer	Edit Details Delete
2016-ce-74	3/3/2012 12:00:00 AM	Admin	hina	Manager	Edit Details Delete

1.Database used in that screen

- Users
- Employees
- Designation
- Type

2.From which screen, navigation of that screen is available

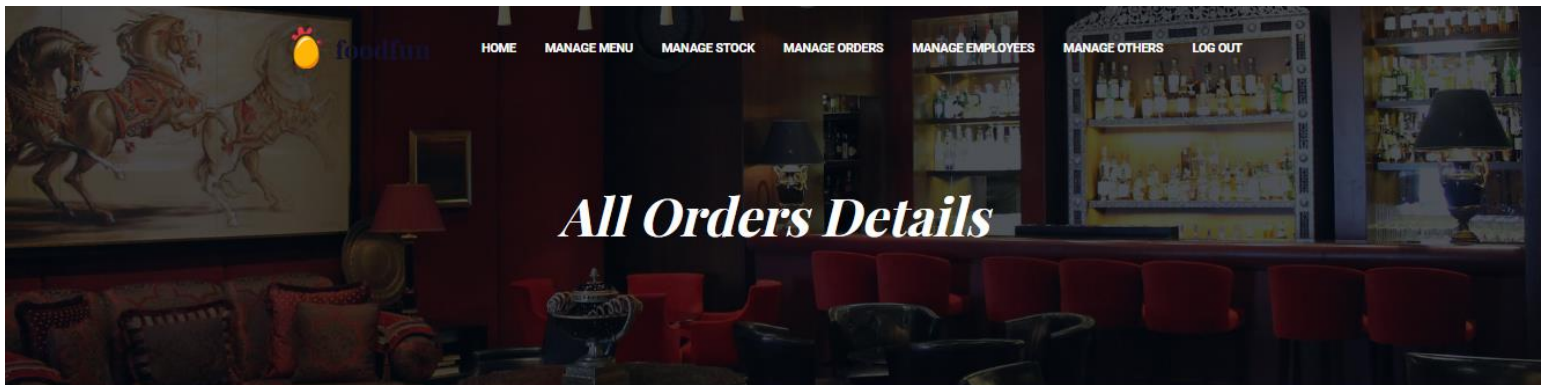
From admin's homepage, when admin wants to manage employees.

3.Which actor is authorized to use that screen

Admin

4.Which feature is linked with that screen

Manage Employees(Add, delete, change details)



Orderid	OrderDate	DeliveryDate	DeliveryStatus	BillingStatus	
4	6/18/2012 12:00:00 AM	6/18/2012 12:00:00 AM	In Transit	Not Received	Details

1.Database used in that screen

- Customers
- Orders
- OrderDetails

2.From which screen, navigation of that screen is available

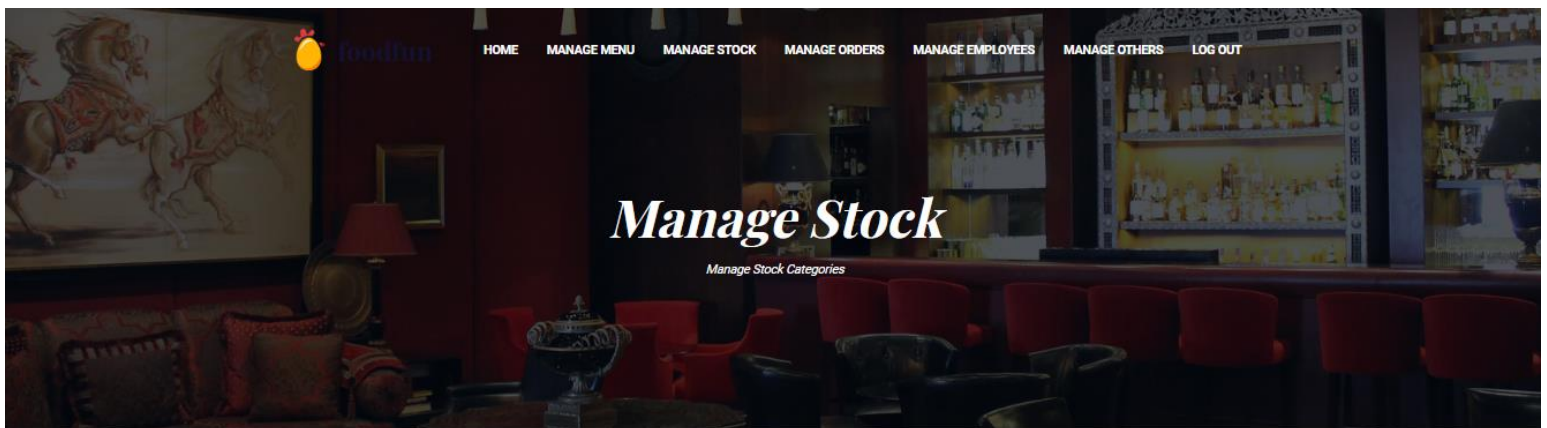
From admin's homepage, when admin want to see their order details.

3.Which actor is authorized to use that screen

Admin

4.Which feature is linked with that screen

Can see order details of the customer's order



Create New		
CategoryName	Description	
rice	rice of all types	Edit Details Delete

1.Database used in that screen

- Categories

2.From which screen, navigation of that screen is available

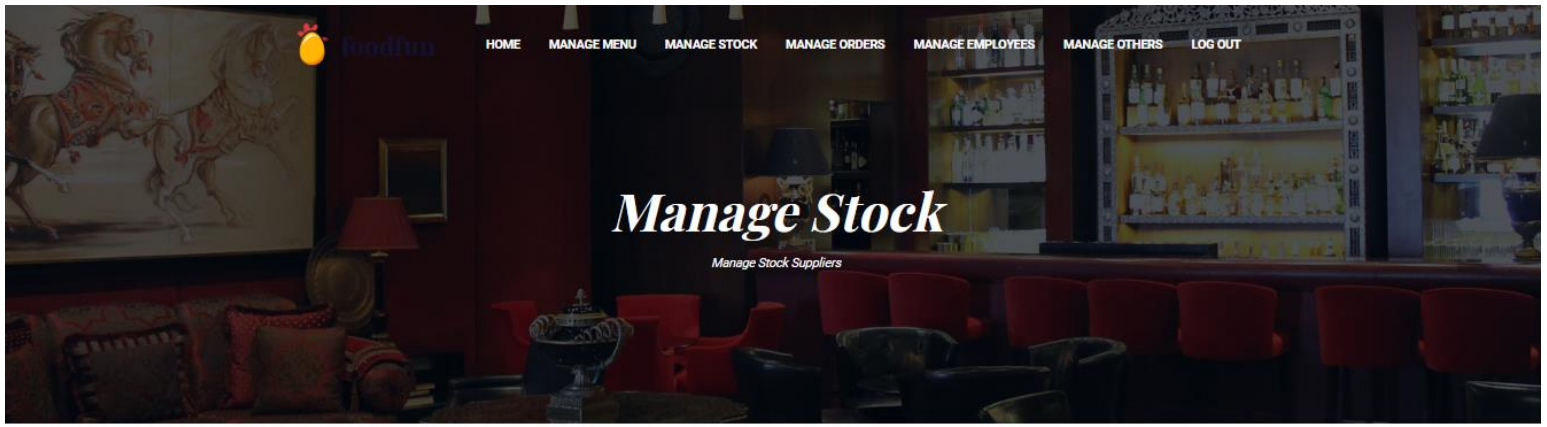
From Admin's homepage, when admin has to manage stock.

3.Which actor is authorized to use that screen

Admin

4.Which feature is linked with that screen

Manage stock in the foodcorner.



[Create New](#)

CompanyName	ContactName	Address	PhoneNo	City	Country	Area	
rice shop	ali hammad	gt road	090078601	Karachi	Pakistan	Cantt	Edit Details Delete

1.Database used in that screen

- Suppliers

2.From which screen, navigation of that screen is available

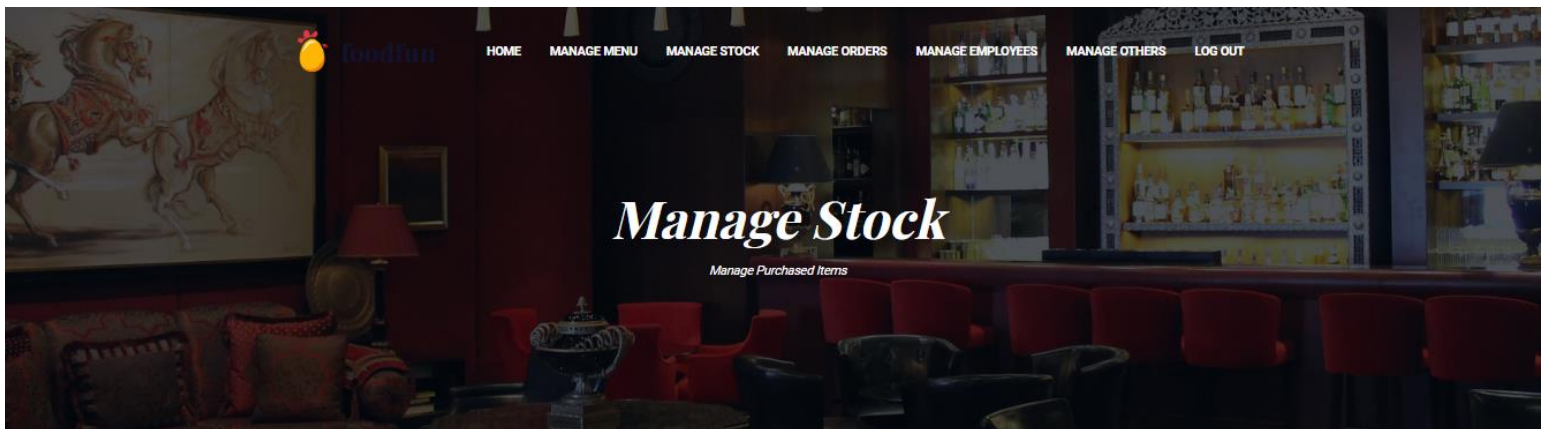
From admin's homepage, when he wants to manage stock from different companies.

3.Which actor is authorized to use that screen

Admin

4.Which feature is linked with that screen

Manage stock from different companies.



[Create New](#)

Name	QuantityPerUnit	UnitsInStock	UnitPrice	CompanyName	CategoryName	
basmati	34 kg	3	200.00	rice shop	oils	Edit Details Delete

1.Database used in that screen

- Categories

- Purchased Items
- Supplier

2.From which screen, navigation of that screen is available

From admin's homepage, when he wants to add or delete food items from stock.

3.Which actor is authorized to use that screen

Admin

4.Which feature is linked with that screen

Manage stocks of products or food items in foodcorner



[Create New](#)

OrderId	EmployeeRegNo	FirstName	LastName	AssignmentDate	Status	
4	2016-cd-44	Sadiaa	Farhatt	4/4/2016 12:00:00 AM	Active	Edit Delete

1.Database used in that screen

- Employees
- Orders
- OrderDetails
- ChefOrders

2.From which screen, navigation of that screen is available

From admin's homepage, when admin has to order to chef.

3.Which actor is authorized to use that screen

Admin

4.Which feature is linked with that screen

Admin assign order to chef.



[Create New](#)

CategoryName	Description	
Mexican	best food in town	Edit Delete

1.Database used in that screen

- FoodCategory

2.From which screen, navigation of that screen is available

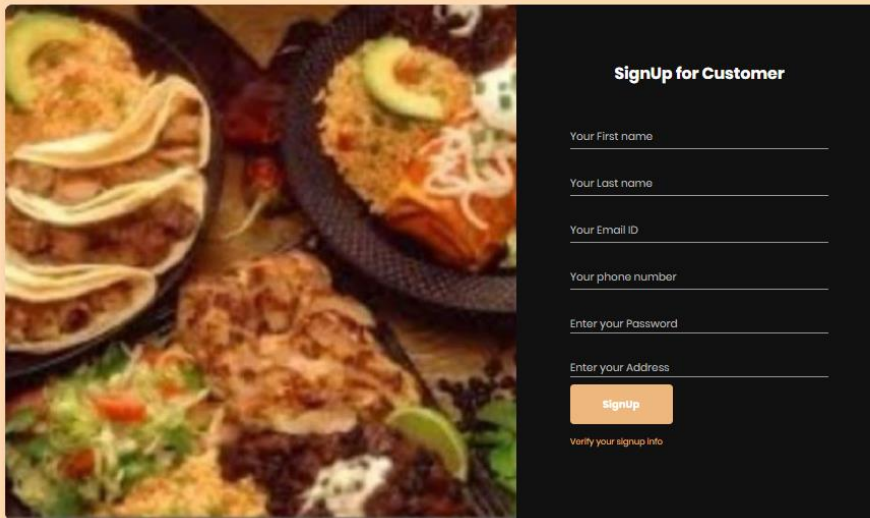
When an admin wants to add, change or delete food categories from the menu then from His Homepage, he moves to this screen

3.Which actor is authorized to use that screen

Admin

4.Which feature is linked with that screen

From this screen, Admin of the foodcorner can add, update or delete the food categories in the menu.



1.Database used in that screen

- Users
- Customers

2.From which screen, navigation of that screen is available

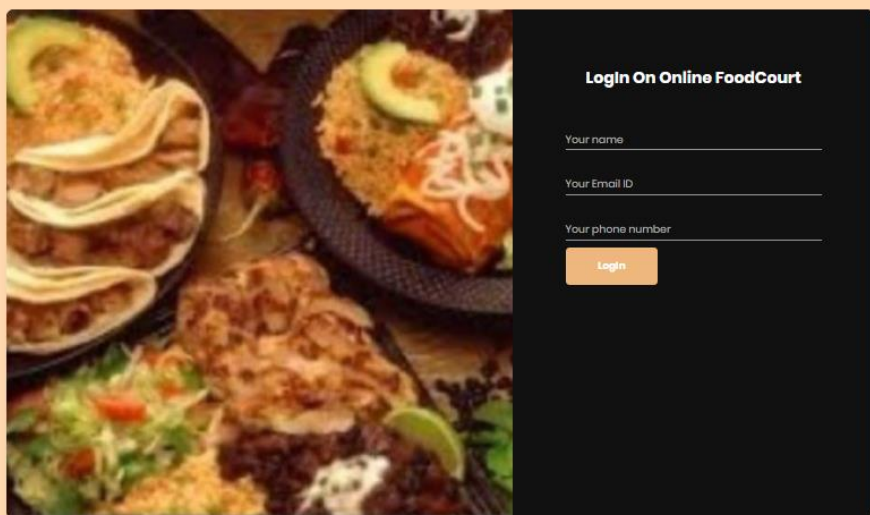
From main page of the WebApplication, when customer see advertise and wants order food, they must have to register themselves firstly.

3.Which actor is authorized to use that screen

Customer

4.Which feature is linked with that screen

SignUp of a Customer



1.Database used in that screen

- Users
- Customers
- Employees

2.From which screen, navigation of that screen is available

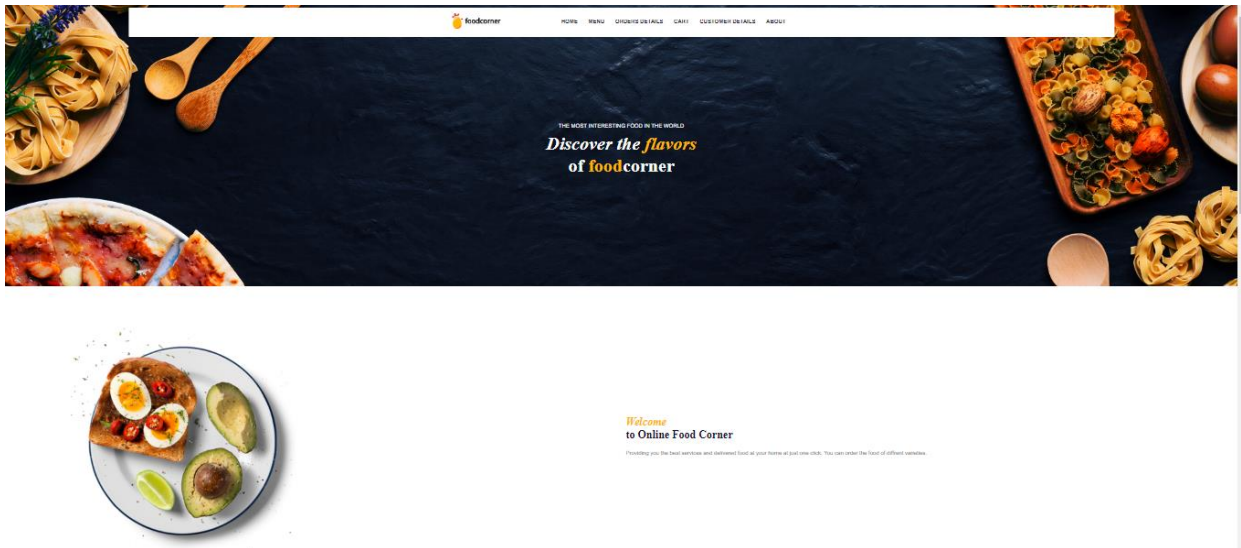
From main page of the WebApplication, when customer wants to order food, they must have to login their account if it already exists.

3.Which actor is authorized to use that screen

Customer

4.Which feature is linked with that screen

LogIn of a Customer



1.Database used in that screen

- Users
- Customers

2.From which screen, navigation of that screen is available

When a customer signup/ LogIn his/her account, then he will be able to see this screen.

3.Which actor is authorized to use that screen

Customers

4.Which feature is linked with that screen

From this webpage , Customers can order food , add or delete food items to/from cart in order to order the food, can see order details, can see their own profile by clicking respective buttons.

We serve
delicious food

Here Food of different categories is available.

Search

Mexican food



Mexican Eggrolls

Rs320

Special Mexican dish.

Add to Cart



Chicken Burger

Rs200

Best burger with cheese.

Add to Cart



Tofu Lasagne

Rs350

Place together given moventh divided form Of Seasona that fruitful.

Add to Cart

Thai food



Pepper Potatoes

Rs160

Place together given moventh divided form Of Seasona that fruitful.

Add to Cart



Bean Salad

Rs100

Place together given moventh divided form Of Seasona that fruitful.

Add to Cart



Beetball Henzie

Rs180

Place together given moventh divided form Of Seasona that fruitful.

Add to Cart

1.Database used in that screen

- Menu Card
- FoodCategory

2.From which screen, navigation of that screen is available

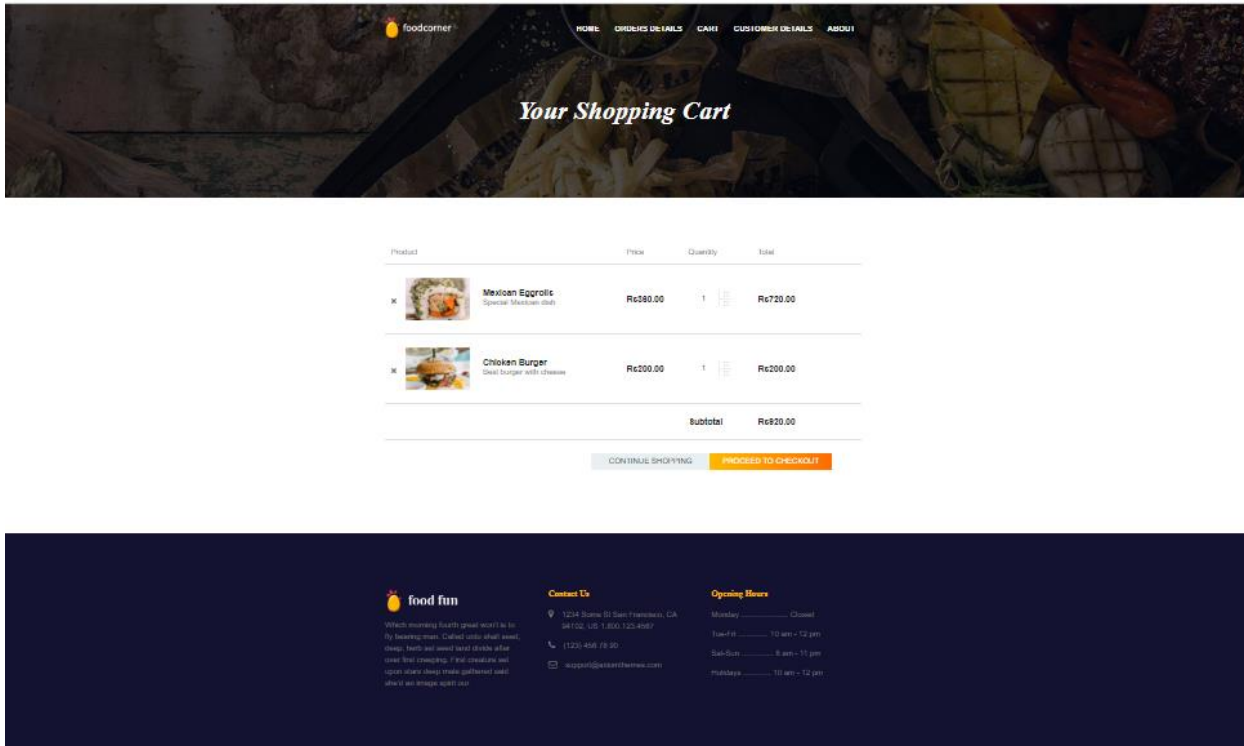
After SignUp/Login, customers can order food from this webpage.

3.Which actor is authorized to use that screen

Customers

4.Which feature is linked with that screen

From this screen, a customer can order food, add food items to cart, delete food items from cart, a customer can search food by category or by name for their ease.



1.Database used in that screen

- Customers
- Orders
- FoodCategory
- MenuCard
- OrderDetails

2.From which screen, navigation of that screen is available

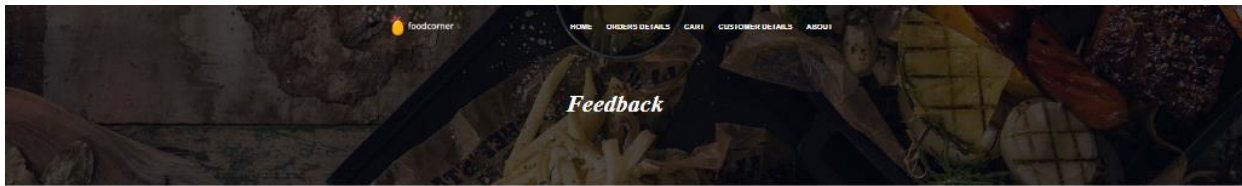
When customer clicks on the button o homepage showing “Click here to order” , this screen appears.

3.Which actor is authorized to use that screen

Customer

4.Which feature is linked with that screen

Customers can see Product names, their prices , quantity of food they are ordering. They can also see total bill of their order. Customers can also add more fooditems to their cart they want to order.



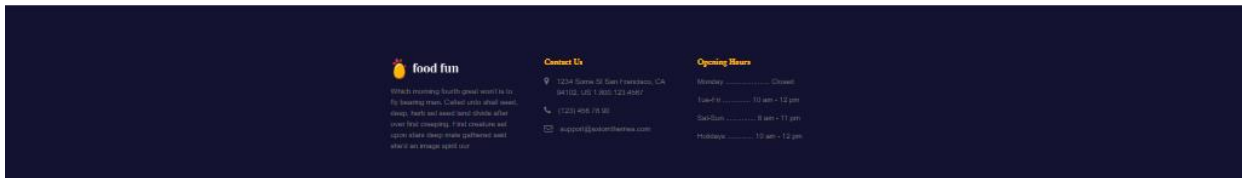
My Feedback

Feedback

Submit

Others Feedback

Scuba Planner	Excellent service with delicious food.
Amber Tatis	Average food. Service should be improved.



1.Database used in that screen

- Users
- Customers
- Feedback

2.From which screen, navigation of that screen is available

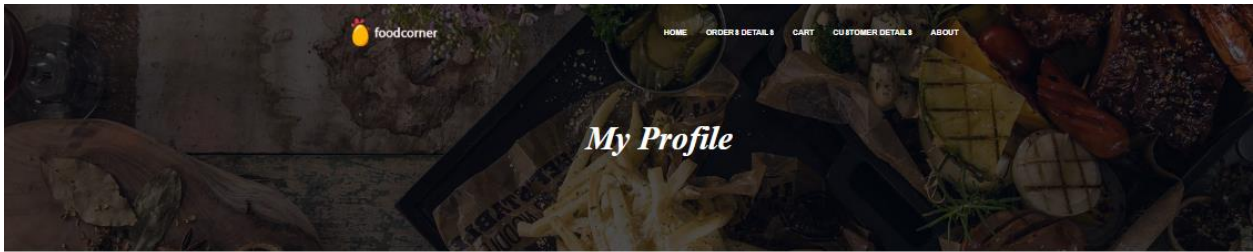
From homepage of customer, when customer wants to see his/her/other's feedback for the foodcorner, he moves to this screen by clicking a button showing feedback.

3.Which actor is authorized to use that screen

Customer

4.Which feature is linked with that screen

Customers can see feedback of other people for the foodcorner or they can leave their own feedback here.



My Profile

First Name

John

Last Name

Doe

Email

john@example.com

Old Password

New Password

Contact No

0120-407654

Address

342 W. 19th Street

City

Lahore

Update Profile

1.Database used in that screen

- Customers
- Users

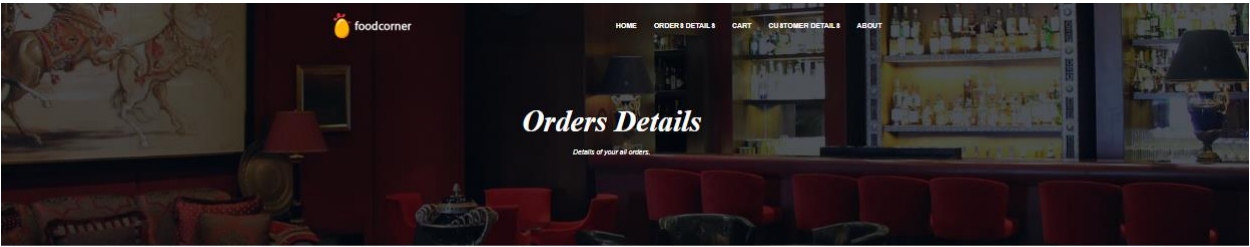
2.From which screen, navigation of that screen is available

From customer’s home webpage, when they want to see or edit their profile information .

3.Which actor is authorized to use that screen

Customers

4.Which feature is linked with that screenThe information associated with the customers, which is stored in database for further usage(ordering, login etc).



Order Details

Order Number	4421	
Order Date	25/04/2019	
Delivery Address	59-Shalimar Larva Scheme Mughalpura	
Billing Address	59-Shalimar Larva Scheme Mughalpura	
Delivery Area	Garell	
Delivery City	Lahore	
Delivery Status	Delivered	
Product	Quantity	Total
Chicken Burger	x 01	Rs200.00
Mexican Egg Roll	x 02	Rs720.00
Total		Rs920.00

1.Database used in that screen

- Customers
- Orders
- OrderDetails
- MenuCard

2.From which screen, navigation of that screen is available

From customer's homepage, when customers want to see their order details.

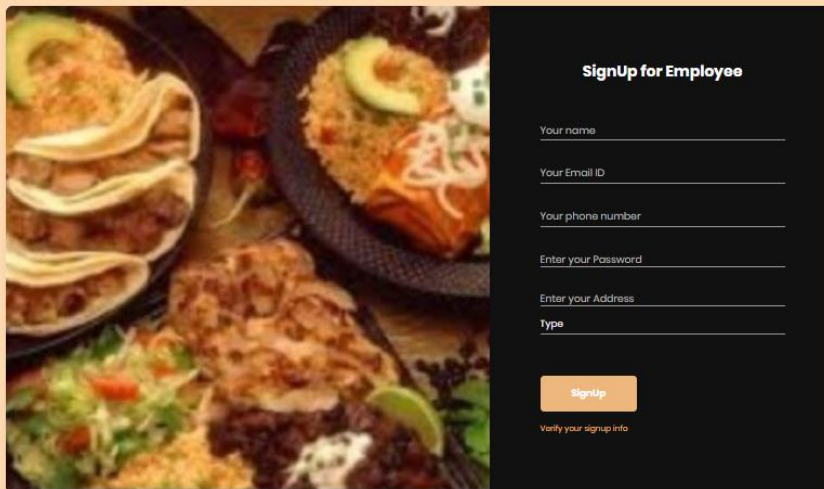
3.Which actor is authorized to use that screen

Admin

Customer

4.Which feature is linked with that screen

Customers can see their order status whether it is delivered or not, their order/billing address, their order's other details i.e. ordered products, their prices etc.



1.Database used in that screen

- Users
- Designation
- Type
- Employees

2.From which screen, navigation of that screen is available

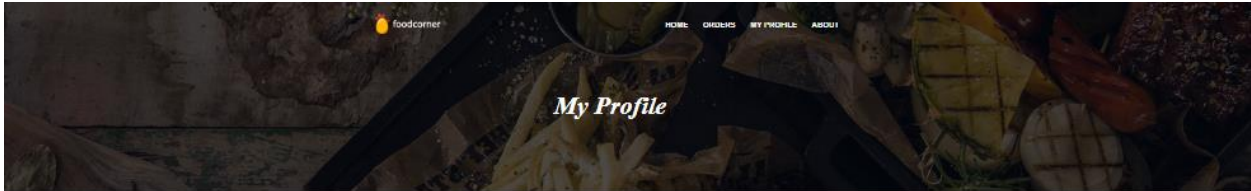
From main page of the WebApplication, when a new employee(admin/chef/deliverer)wants to join foodcorner, he must have to register himself first.

3.Which actor is authorized to use that screen

Employees(Admin,Chef,Deliverer)

4.Which feature is linked with that screen

SignUp for Emloyees



My Profile

First Name	<input type="text" value="John"/>
Last Name	<input type="text" value="Doe"/>
Email	<input type="text" value="john@example.com"/>
Old Password	<input type="password"/>
New Password	<input type="password"/>
Contact No	<input type="text" value="0120-401004"/>
Address	<input type="text" value="642 W. 13th Street"/>
City	<input type="text" value="Lafayette"/>

[Update Profile](#)



1.Database used in that screen

- Employees
- Users

2.From which screen, navigation of that screen is available

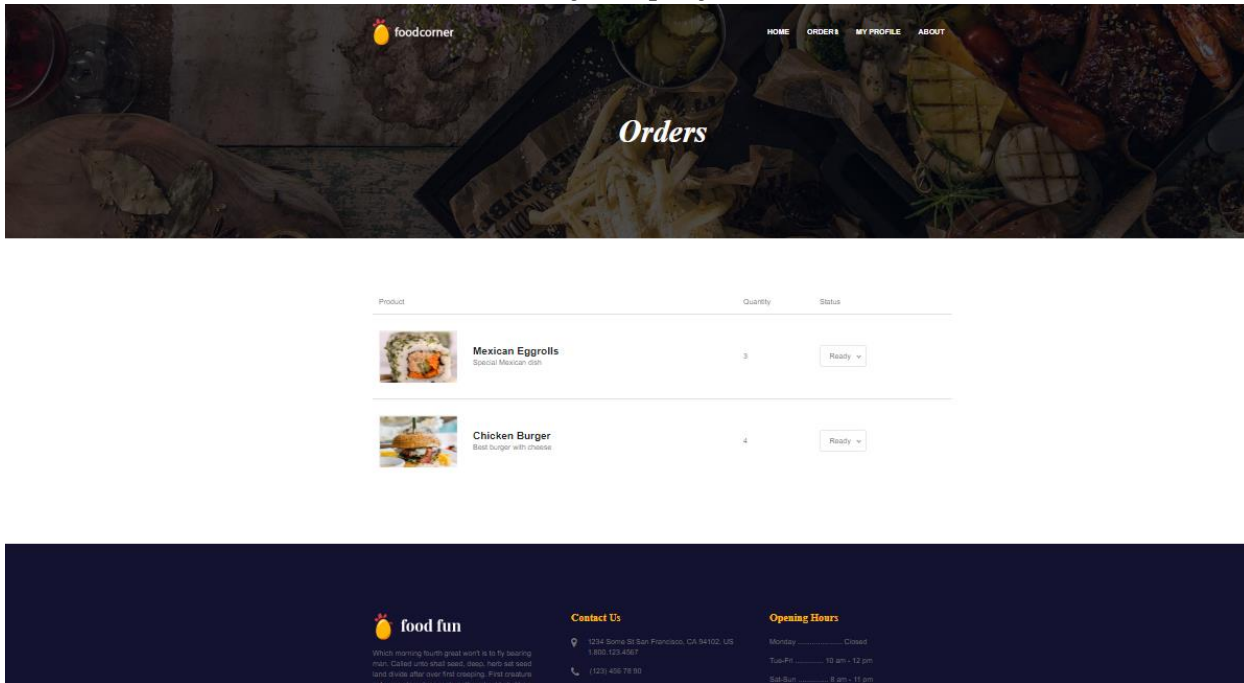
From Employee's home webpage, when they want to see or edit their profile information .

3.Which actor is authorized to use that screen

Employees(Admin, Chef, Deliverer)

4.Which feature is linked with that screen

The information i.e. Address,Contact,Name,Password associated with employees, which is stored in database and can be edit by employees.



1.Database used in that screen

- Users
- Employees
- OrderDetails
- MenuCard
- FoodCategory
- Orders

2. From which screen, navigation of that screen is available

When an employee click on orders tab to show orders that assigned to him, this screen appears.

3. Which actor is authorized to use that screen

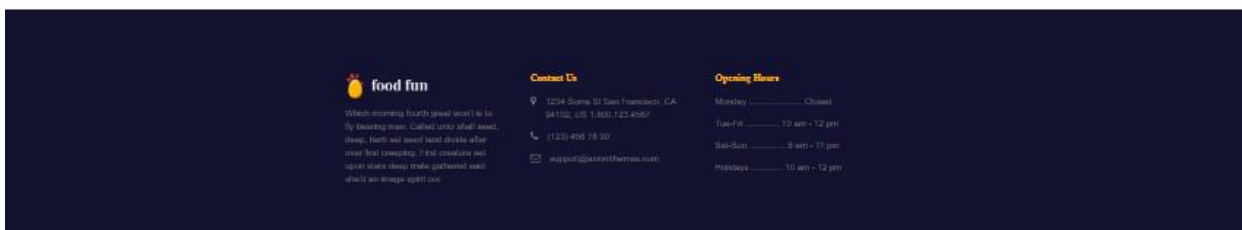
Chef

4.Which feature is linked with that screen

Through this screen, a chef can see the order details he have to made.



Order Delivery Details	
Name	_____
Order Number	4421
Order Date	25/04/2019
Delivery Address	55-Shalimar Lane Scheme Mughalpur
Billing Address	55-Shalimar Lane Scheme Mughalpur
Delivery Area	Cardi
Delivery City	Lathore
Delivery Status	Delivered +
Bill Status	Paid +



1.Database used in that screen

- Orders
- OrderDetails
- OrdersDeliveryTeam
- DeliveryTeam
- TeamMembers
- MenuCard
- FoorCategory

2. From which screen, navigation of that screen is available

When a deliverer clicks on the orders tab to see what orders assign to him, what he has to deliver to the customer, then this screen appears.

3. Which actor is authorized to use that screen

Deliverer

4. Which feature is linked with that screen

Through this screen, a deliverer can see the order delivery details i.e. where he has to deliver the order, from where he has to collect the bill of the order and has right to update the status of the order time by time whether it has delivered or not.

List of members along with list of features :

	Front End	Back End
2016CE54	Log In/Sign Up/Half of Admin Dashboard	Team Members management, Customer management (Feedback of customers, profile info), users registration
2016CE71	Chef, Deliverer Dashboard/Remaining Admin	Purchased items and its categories management, delivery team management, management, suppliers record
2016CE72	Customer Dashboard Complete	Orders management, employees management, login/signup, manage menu card and its categories, Assign order to chef, delivery team

List of Features

	Features	Completed or not
1	Admin will be able to register employees(chef, deliverers)	Completed
2	Admin will be able to login	Completed
3	Admin will be able to manage menu items i.e. sub categories	Completed
4	Admin will be able to manage categories of food	Completed
5	Admin will be able to manage purchased items, stock items like salt spices etc and suppliers	Completed
6	Admin will be able to check order given by customers	Completed
7	Admin will be able to assign order to chef	Completed
8	Admin will be able to assign order to delivery team	Completed
9	Admin will be able to manage employees and registered Customers i.e can delete them	Completed
10	Chef will be able to check order assigned to him by admin	Completed
11	Chef will be able to update status when food is ready	Completed
12	Chef will be able to Update profile whenever he wants	Completed
13	Chef will be able to check total item of food cooked by him	Completed
14	Deliverer will be able to check order assigned to him by admin	Not Completed

15	Deliverer will be able to update status when food is delivered	Not Completed
16	Deliverer will be able to Update profile whenever he wants	Completed
17	Customer will be able to check and search menu by name r category	Not Completed
18	Customer will be able to make account in order to order food	Not Completed
19	Customer will be able to update profile	Completed
20	Customer will be able to give feedback	Completed
21	Customer will be able to check cart and provide details for delivery of order	Not Completed
22	Admin will be able to check feedbacks given by customers	Completed
23	Each user will have unique login	Completed
24	None will be able to login in others account or interfere in each other working	Completed