

Yusen Logistics Hotel Revenue Management Dashboard

Report for Year 2018-2020

KPI'S

231K

Sum of adults

13K

Sum of children

974

Sum of babies

12M

Sum of AVG Daily Rate

24K

Sum of booking_changes

318K

Sum of days_in_waiting_list

2675

Sum of previous_bookin...

14K

Sum of previous_can...

Hotel

All

Year

All

Month

All

Day

All

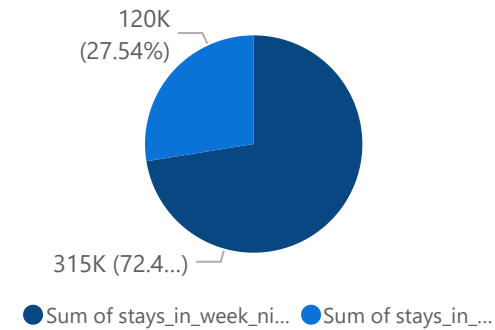
Meal

All

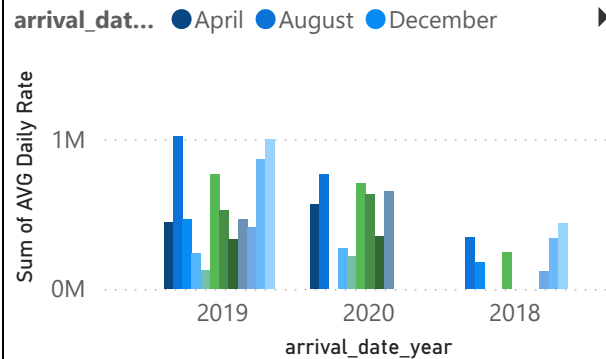
Agent

All

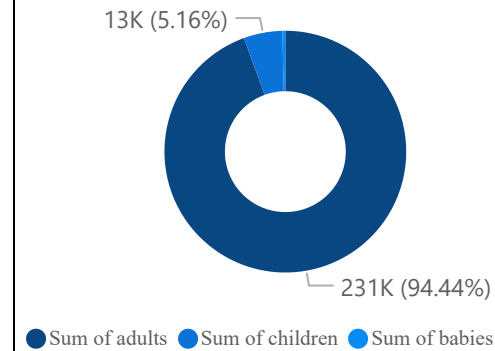
Stays in Week Nights and Weekend Nights



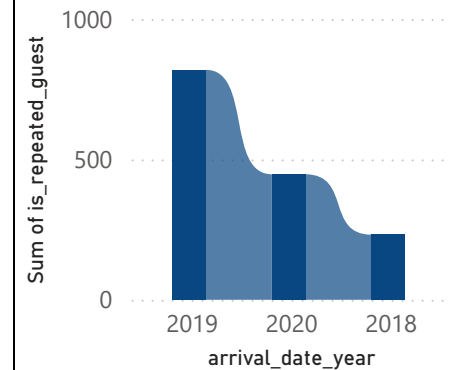
AVG Daily Rate by Year



Sum of Customer



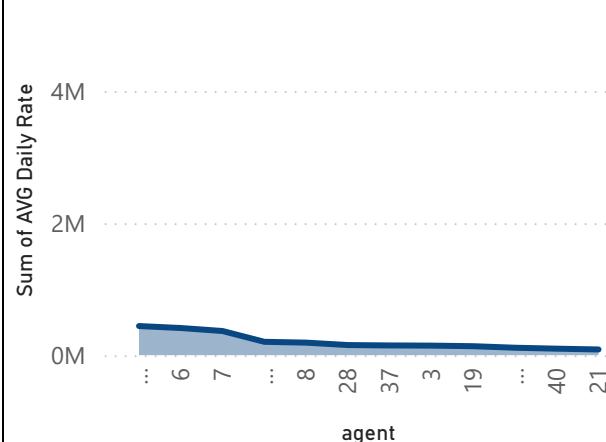
Repeated Guest



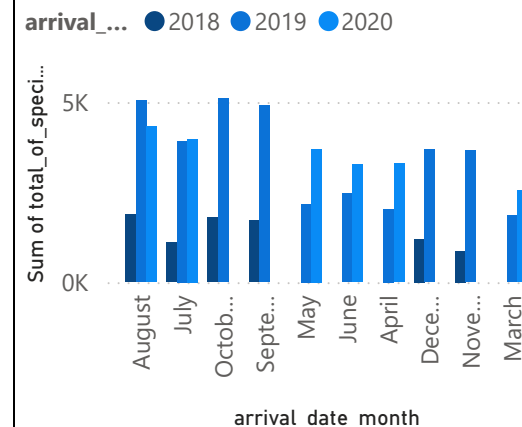
AVG Daily Rate

1436570

Agent Performance



Special Request by customer



Customer Type

