

Domino's Pizza

Domino's Sales Dashboard (Mumbai)



Location

All

Date

All

4.45K

Net Revenue

4943

Total Revenue

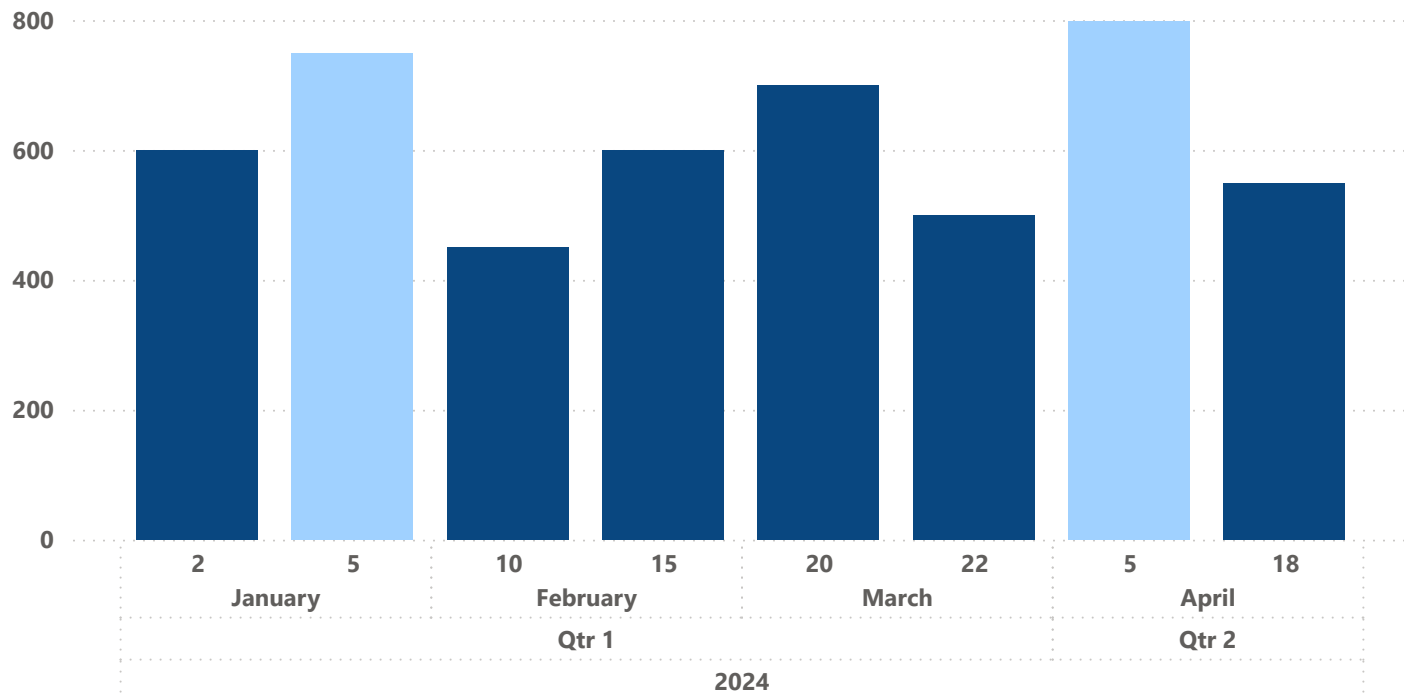
8

Total Orders

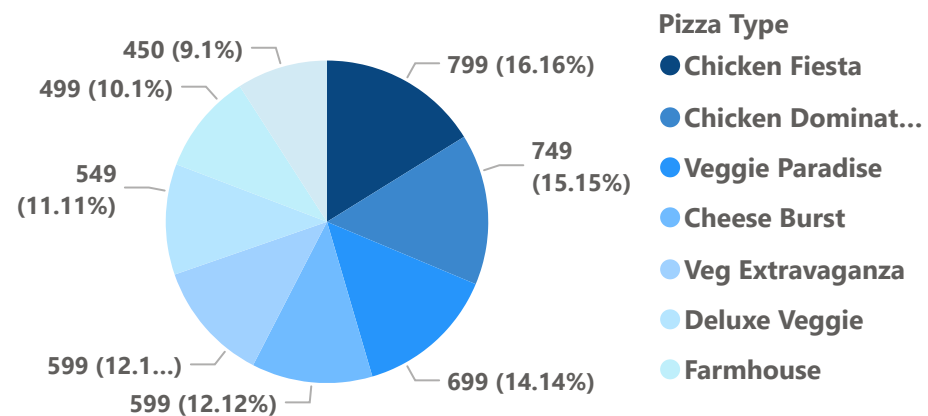
617....

AOV

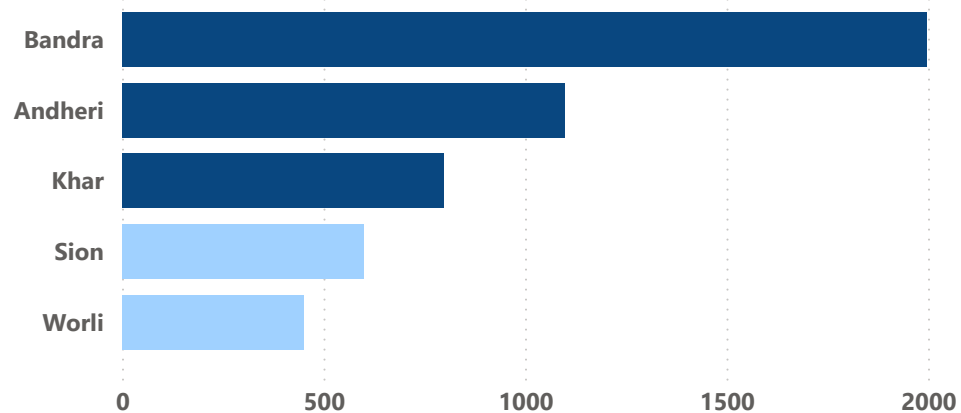
Total Revenue & Orders by Day



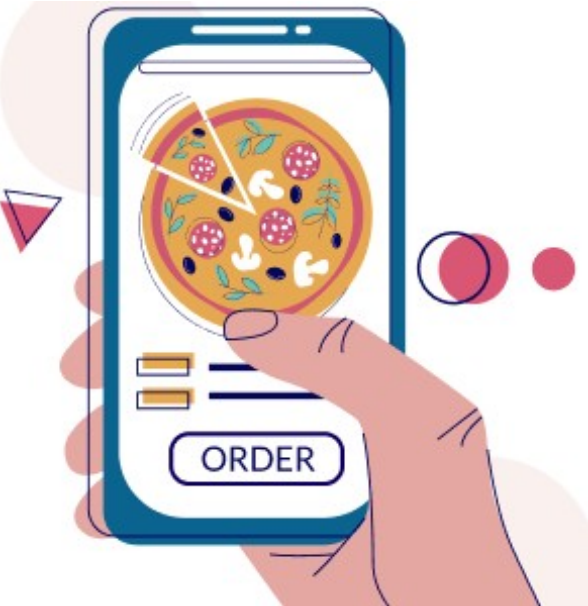
Total Revenue by Pizza Type



Total Revenue for Each Location



Customer Insights



10
Unique Customers

617.88
AOV

114
Total Orders

Age

Gender

Female

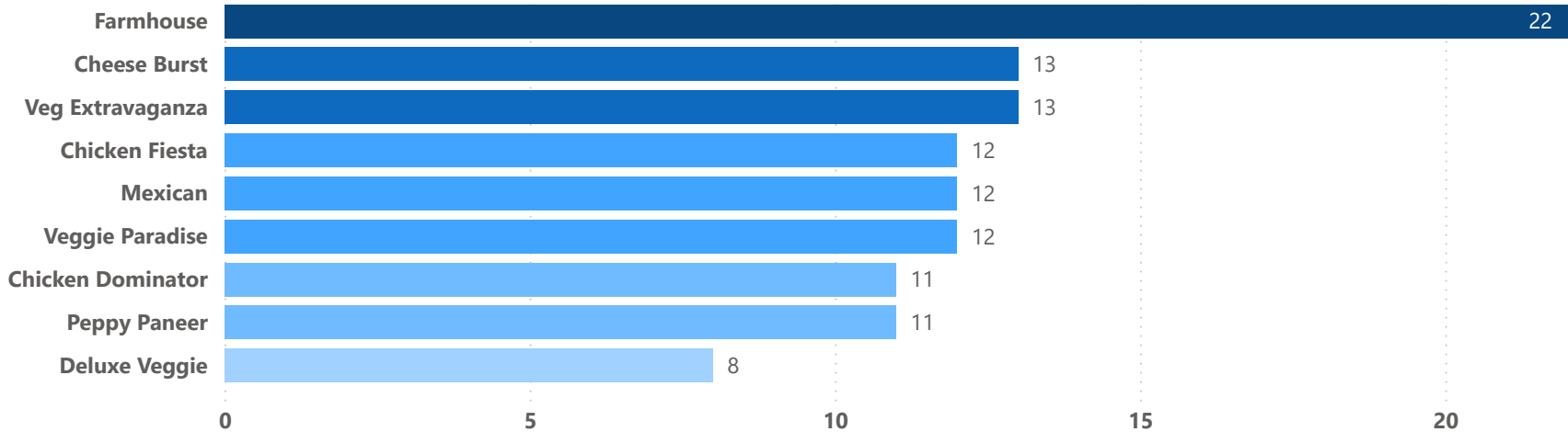
Male



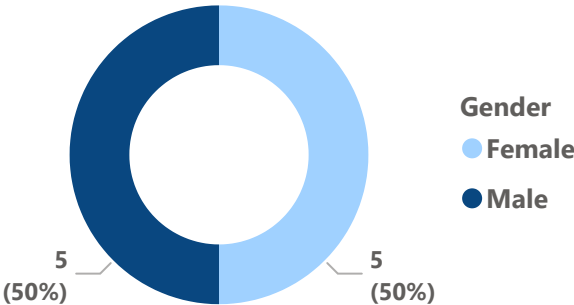
Customer Lifetime Value

Name	Total Orders	Total Revenue
Advika Sandhu	12	14441
Elakshi Bajwa	13	18565
Hirdan Sur	12	15388
Hunar Kaur	12	14500
Indranil Sarma	10	18160
Kiran Deshmukh	11	15102
Prerak Kade	12	13917
Samaira Shah	13	18665
Shaan Lakhani	8	12200
Vaibhav Goyal	11	13948
Total	114	154886

Most Preferred Pizza Types



Gender Composition



Restaurant Insights



5760

Restaurants Listed

201K

Total Revenue


40K

Commission Earned

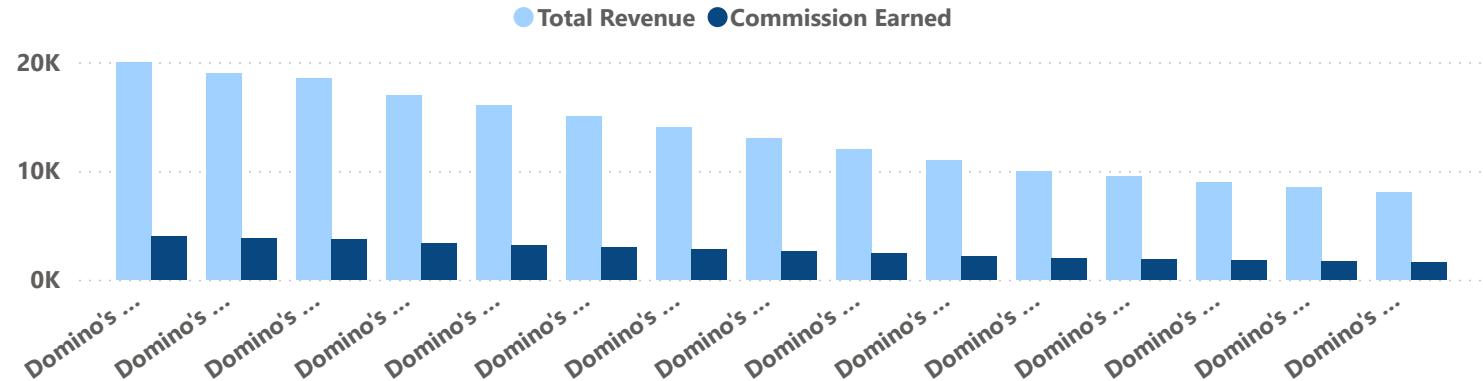
15

Total Orders

Total Revenue from each Location



Restaurants by their Revenue and Commission Earned



Customer's Favourite Restaurants

Restaurant Name	Average Rating
Domino's Pizza-Airport Road Metro Station	4.60
Domino's Pizza-Andheri(E)	5.00
Domino's Pizza-Azad Nagar Metro Station	4.90
Domino's Pizza-Bandra	5.00
Domino's Pizza-Beach Heaven Juhu	5.00
Domino's Pizza-Gigaplex IT Park	4.70
Domino's Pizza-Goregaon	5.00
Domino's Pizza-HPCL	4.70
Domino's Pizza-Lokkhandwala	4.90
Domino's Pizza-Parel	5.00
Domino's Pizza-Powai	5.00
Domino's Pizza-R Mall Mulund	4.60
Domino's Pizza-Sion East	4.80
Domino's Pizza-Sion West	5.00
Domino's Pizza-Veera Desai Road	5.00

Revenue Analysis

