


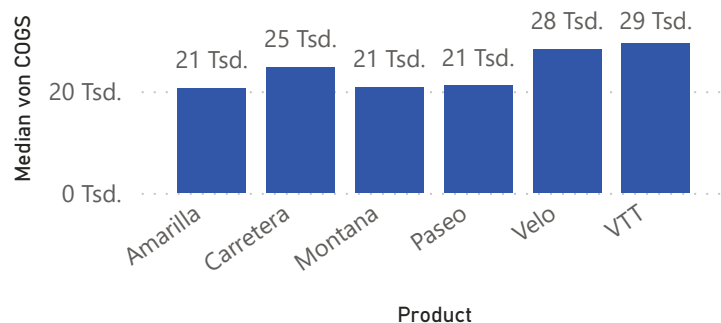
16,89 Mio.

Summe von Profit

Summe von Profit nach Country

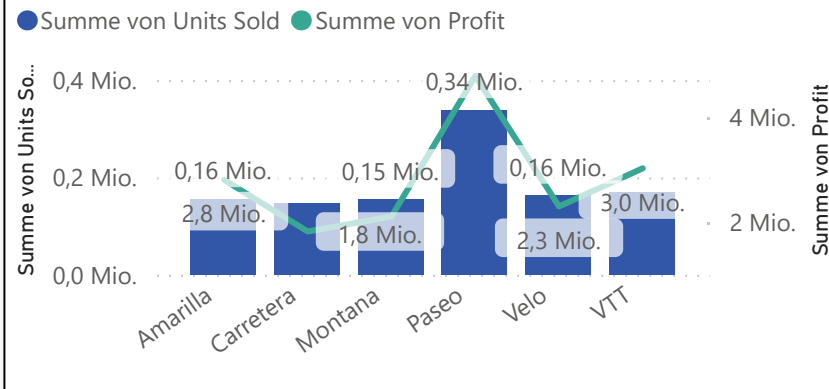


Median von COGS nach Product

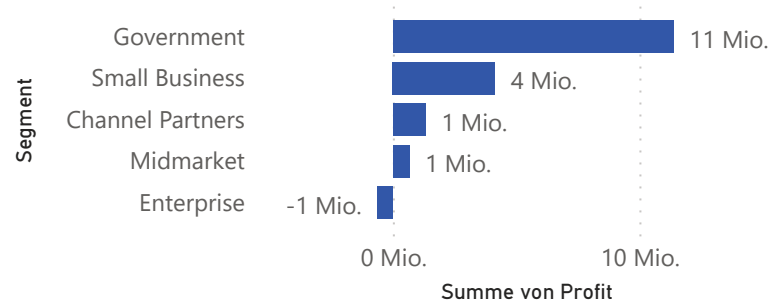


Power Bi for Financial Data Anlayisis

Summe von Units Sold und Summe von Profit nach Product



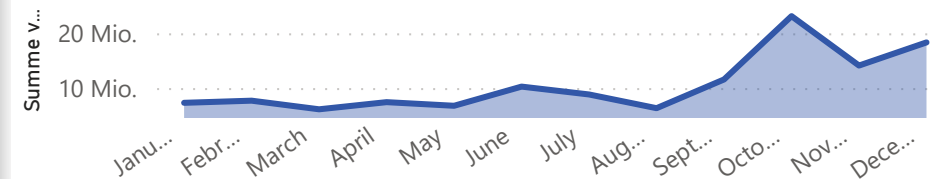
Summe von Profit nach Segment



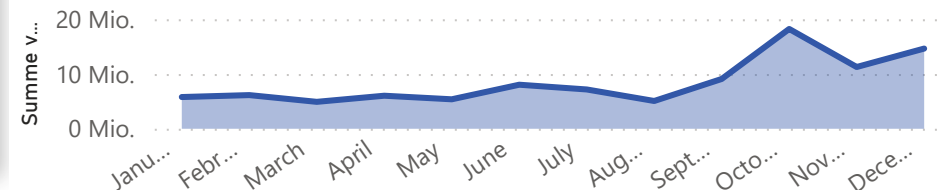
1,13 Mio. 127,93 Mio.

Summe von Units Sold Summe von Gross Sales

Summe von Gross Sales nach Month



Summe von COGS nach Month



Summe von Profit und Summe von Discounts nach Month



Product	January	February	March	April	May	June	July	August	September	October	November	December	Gesamt
Amarilla	-35.162,55	623.275,00	139.179,00	66.134,40	-32.255,50	126.849,03	26.787,54	106.916,40	635.721,23	682.620,89	75.846,75	398.191,87	2.814.104,06
Carretera	58.392,40	62.347,92	381.527,00	24.140,18	39.864,60	190.785,75	60.198,00	-46.515,31	53.872,32	315.991,72	49.675,27	636.525,04	1.826.804,89
Montana	293.968,40	7.220,82	35.667,90	337.205,50	353.733,16	115.545,32	44.378,65	162.685,90	364.726,62	266.049,36	55.395,43	78.177,82	2.114.754,88
Paseo	391.609,34	91.362,40	47.876,05	160.125,30	403.172,83	622.671,81	433.175,49	64.795,98	222.557,12	323.605,99	1.106.605,22	929.880,43	4.797.437,95
Velo	33.366,28	-20.943,75	55.917,36	89.802,30	23.387,31	385.862,35	333.606,00	71.311,45	11.556,90	1.079.709,31	85.740,28	156.676,68	2.305.992,47
VTT	71.854,82	385.285,00	9.699,56	252.576,90	40.737,66	32.039,56	25.720,00	431.872,00	498.301,08	771.803,75	-3.160,45	517.878,14	3.034.608,02
Gesamt	814.028,68	1.148.547,39	669.866,87	929.984,57	828.640,06	1.473.753,82	923.865,68	791.066,42	1.786.735,27	3.439.781,02	1.370.102,50	2.717.329,98	16.893.702,26