

Day

1/1/2021

12/31/2022

€ 25.27M

Sum of Sales, EUR

PCB4

Best Selling Product

50

Count of Customer ID

Olavi Nieminen

Best Selling Salesperson

Sales person name

☐ Amanda Niemi

☐ Emilia Saarinen

☐ Johannes Virtanen

☐ Juhani Korhonen

☐ Olavi Nieminen

Product name

☐ PCB1

☐ PCB2

☐ PCB3

☐ PCB4

☐ PCB5

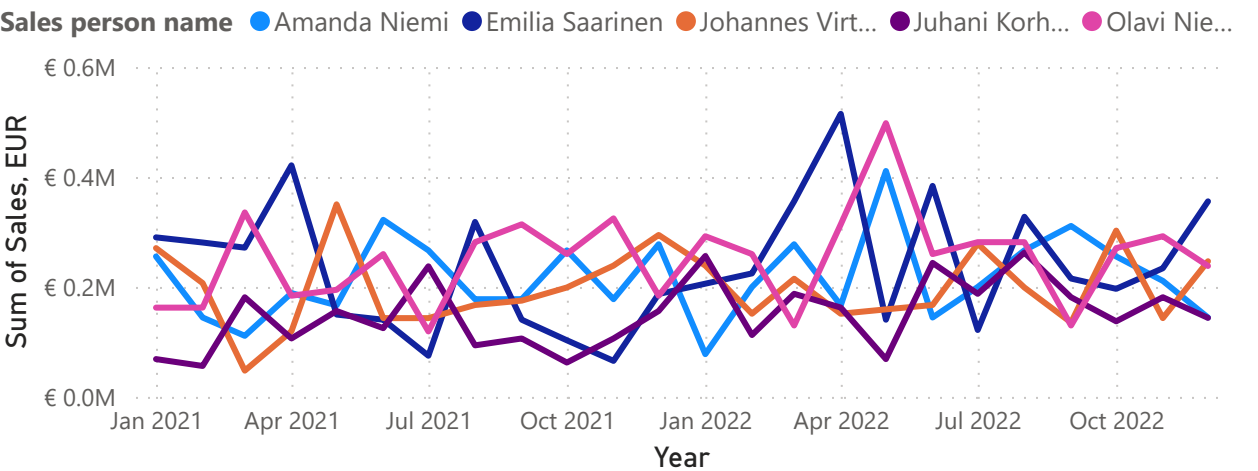
Order status

☐ Cancelled

☐ In production

☐ Shipped

Sum of Sales, EUR by Year, Month and Sales person name



Sum of Sales, EUR by Customer country



Day

1/1/2021

3/8/2022

Product name

☐ PCB1

☐ PCB2

☐ PCB3

☐ PCB4

☐ PCB5

Order status

☐ Cancelled

☐ Shipped

Help Q&A understand people better ...

Add synonyms now

what is the profit margin by customer name?

€ 20.00M

Sum of Total costs of production

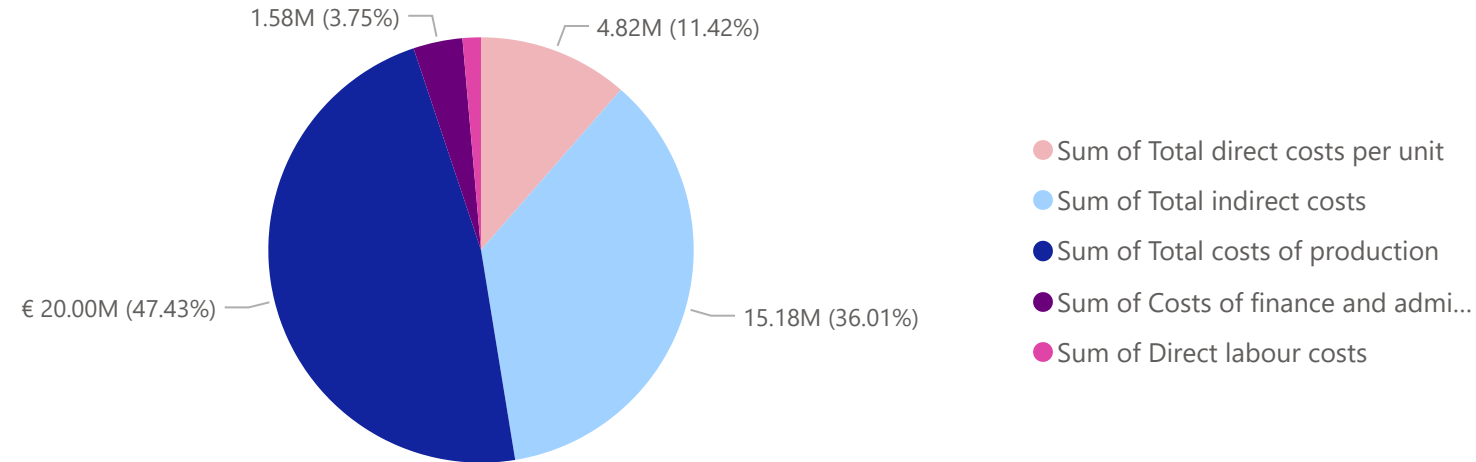
PCB3

Costliest Product

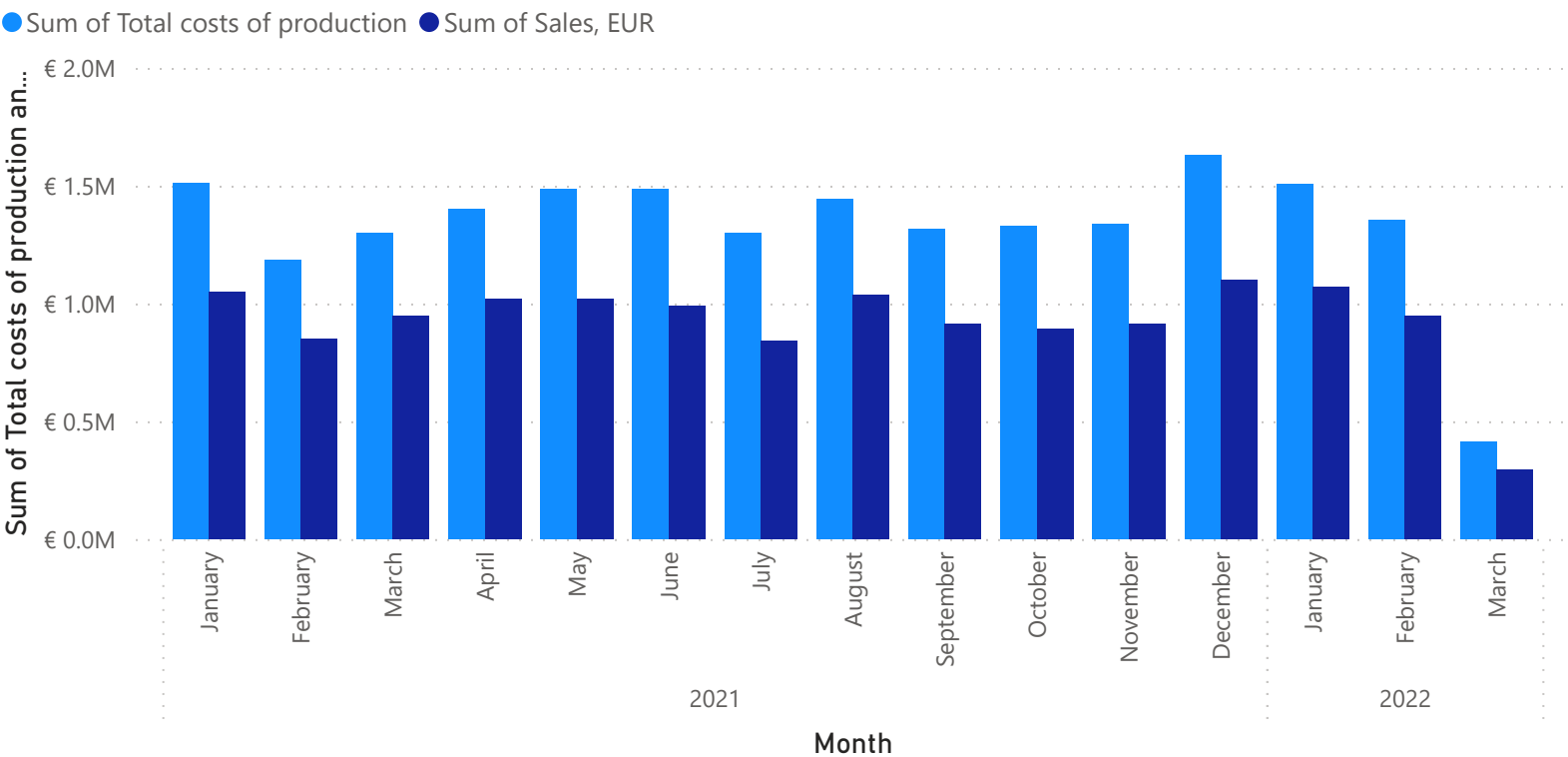
432

Count of Order number

Total Cost Distribution



Sum of Total costs of production and Sum of Sales, EUR by Year and Month



Day

1/1/2021

12/31/2022

- Sales person name
- ☐ Amanda Niemi
- ☐ Emilia Saarinen
- ☐ Johannes Virtanen
- ☐ Juhani Korhonen
- ☐ Olavi Nieminen

- Product name
- ☐ PCB1
- ☐ PCB2
- ☐ PCB3
- ☐ PCB4
- ☐ PCB5

Order status

☐ Cancelled

☐ In production

☐ Shipped

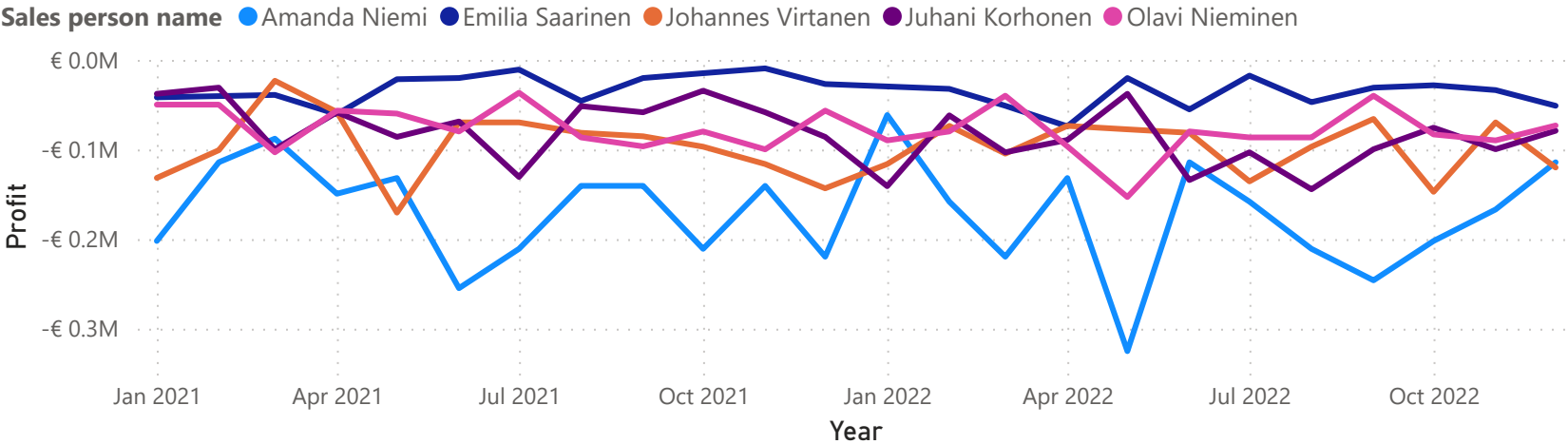
-€ 11.06M

Profit

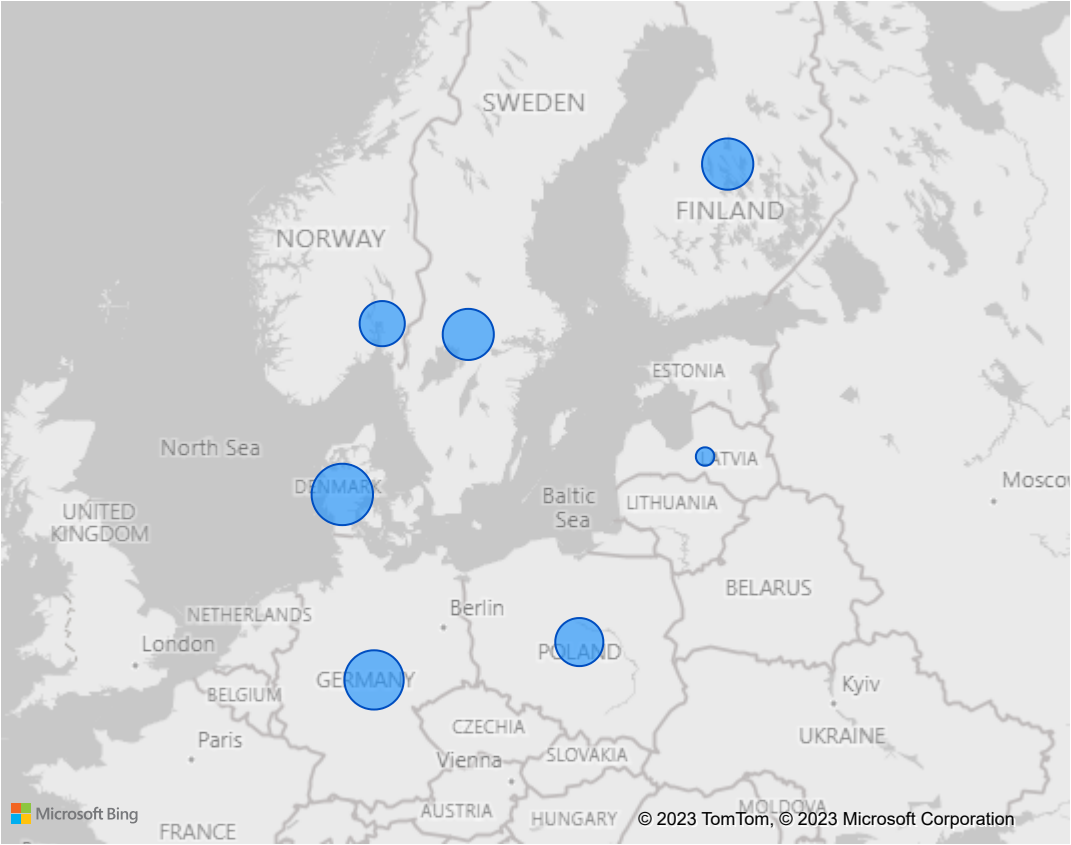
-43.78%

Profit Margin

Profit by Year, Month and Sales person name



Profit Margin by Customer country



Key influencers

Top segments



What influences Profit to 

Increase

 ?

