

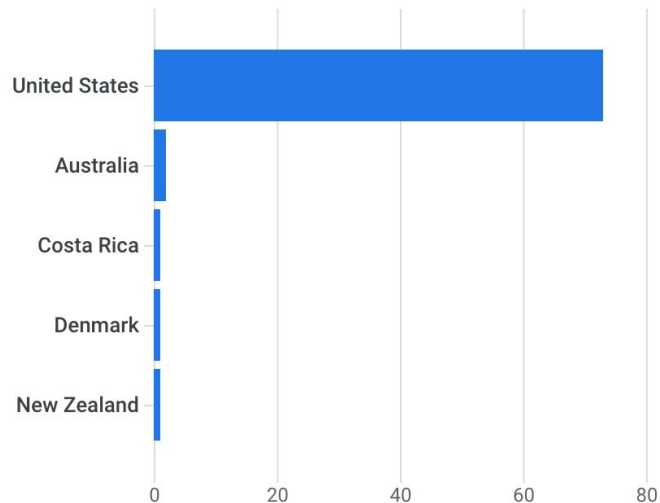
Analytics fo' yo ahz boi.

...

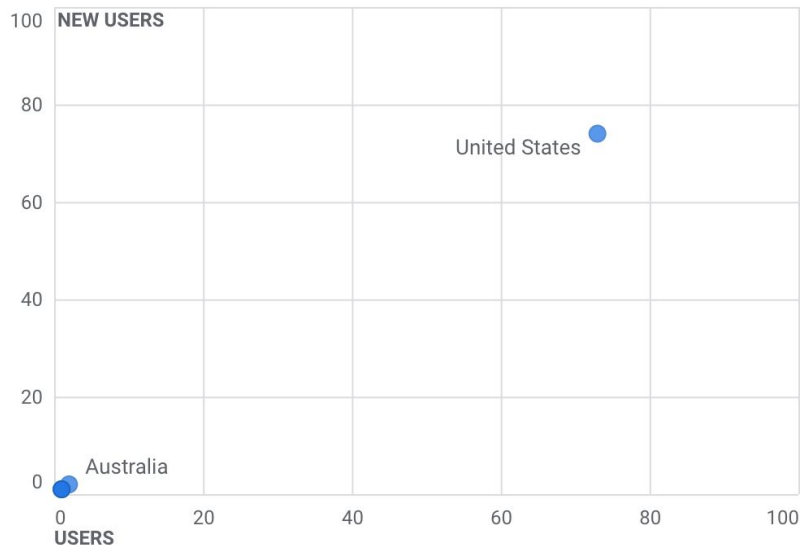
Willie Vogel

Believe it or not, the US is where my #1 fans are.

Users by Country

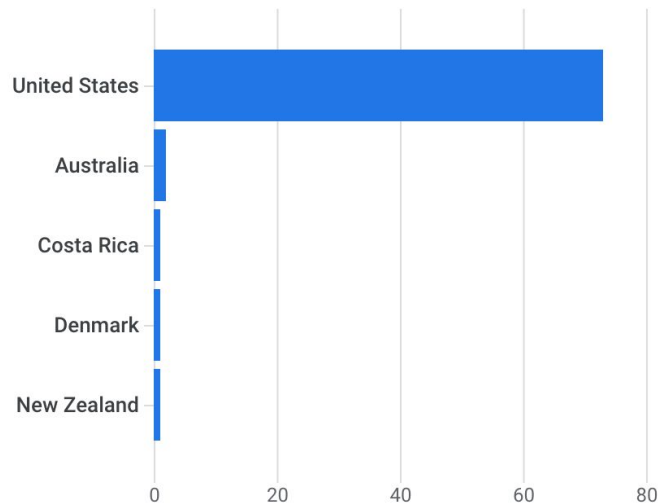


Users and New users by Country

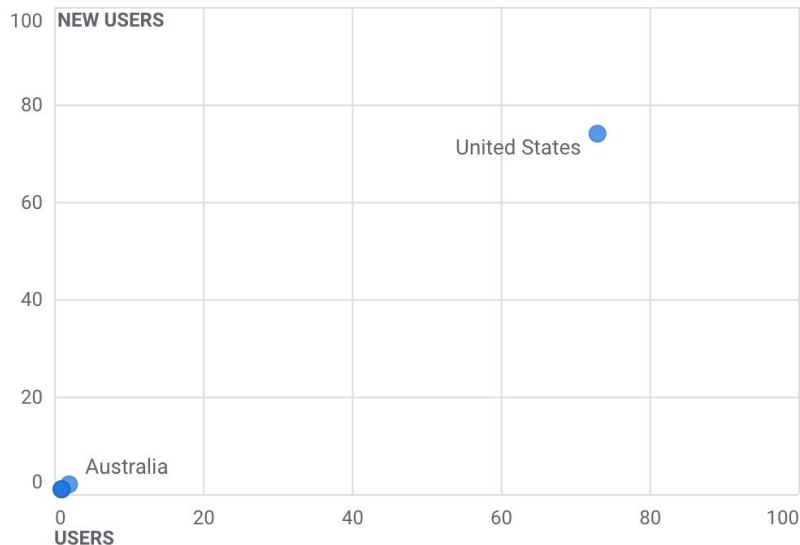


But I still can prove I have friends in other countries...

Users by Country




Users and New users by Country



As you can see, people tended not to care.

City ▾ +		Engaged sessions	Engagement rate	Engaged sessions per user	Average engagement time
Totals		24 100% of total	27.27% Avg 0%	0.308 Avg 0%	0m 04s Avg 0%
1	Boulder	10	27.78%	0.37	0m 11s
2	Denver	1	10%	0.1	0m 00s
3	Chicago	1	33.33%	0.5	0m 00s
4	Los Angeles	1	50%	0.5	0m 00s
5	New York	1	50%	0.5	0m 00s
6	Philadelphia	0	0%	0	0m 00s
7	Roseville	0	0%	0	0m 00s
8	San Jose	1	50%	0.5	0m 00s
9	San Luis Obispo	2	100%	1	0m 00s
10	Seattle	0	0%	0	0m 00s

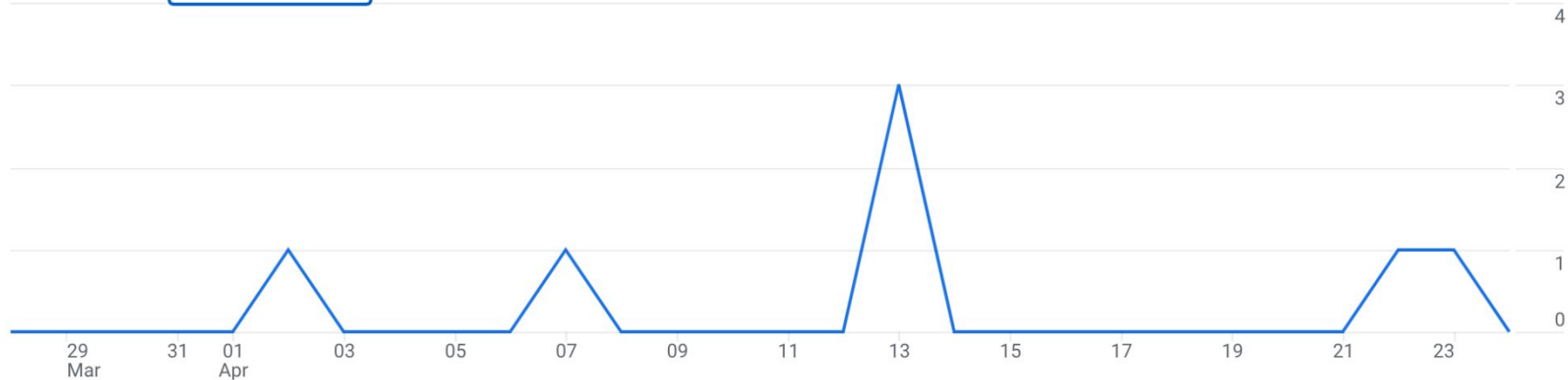
Thanks for being 100% engaged in my project, Thomas!

Country ▾ 		↓ Users	New users	Engaged sessions	Engagement rate
Totals		78 100% of total	79 100% of total	24 100% of total	27.27% Avg 0%
1	United States	73	74	22	26.51%
2	Australia	2	2	1	50%
3	Costa Rica	1	1	1	100%

I actually impressed 5 people enough for them to return! Wtf?!

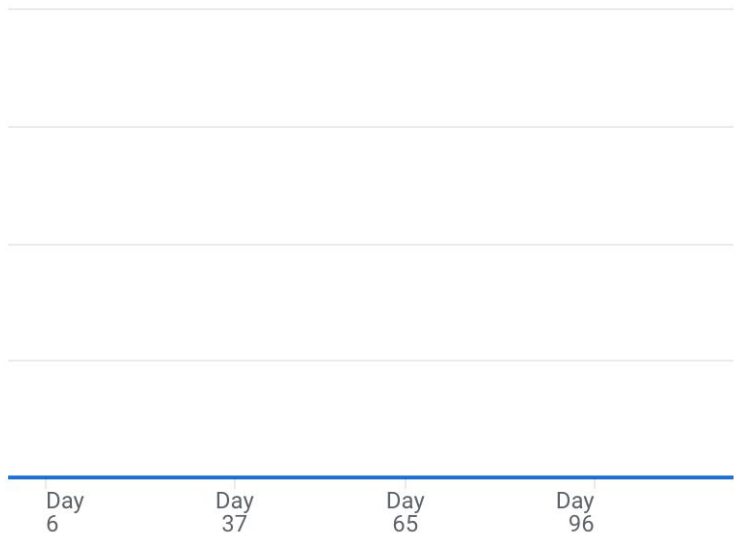
New users
79

Returning users
5



Looks about right aahahaha

Lifetime value



Last 120 days ending Apr 24

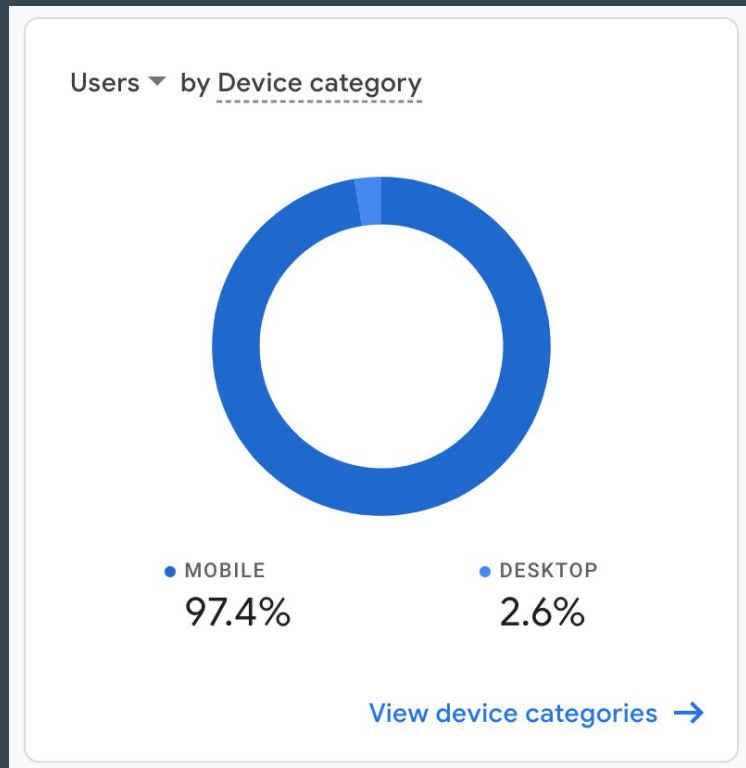
Wtf is Linux?

Users ▼ by Operating system


OPERATING SYSTEM	USERS
iOS	73
Android	3
Linux	1
Macintosh	1

[View operating systems](#) →

That's what the Snap story do.



Chrome users know how to ENGAGE, baby.

Browser ▾ 		Engaged sessions	Engagement rate	Engaged sessions per user	Average engagement time	Event count All events ▾
Totals		24 100% of total	27.27% Avg 0%	0.308 Avg 0%	0m 04s Avg 0%	409 100% of total
1	Safari	17	22.97%	0.239	0m 01s	339
2	Android Webview	1	33.33%	0.333	0m 00s	14
3	Chrome	5	55.56%	2.5	1m 57s	47
4	Safari (in-app)	1	50%	0.5	0m 00s	9