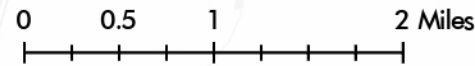







# Optimized Spatial Coverage Sample for Bus Lines

Charlotte, NC

Trevor Kapuvari, Nohman Akhtari



-  3,000m Bus Stop ( $P = 7$ )
-  2,500m Bus Stop ( $P = 10$ )
-  Demand Nodes
-  2,500 Meter Buffer
-  3,000 Meter Buffer (Undissolved)

