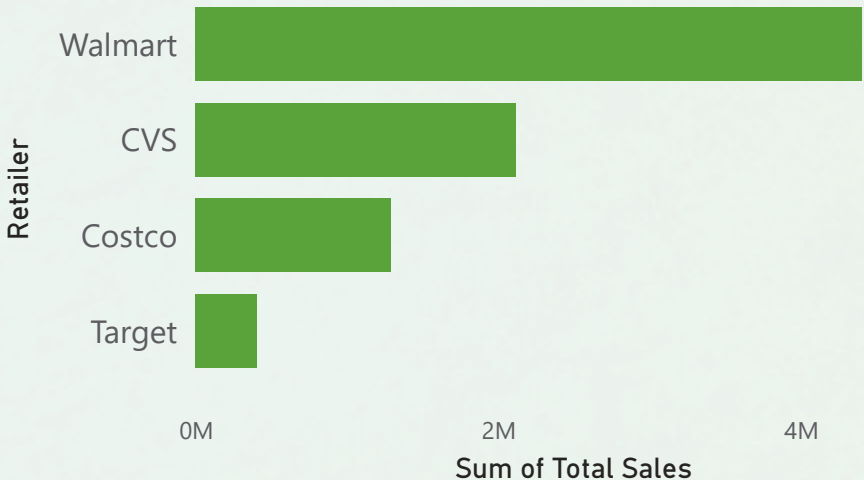
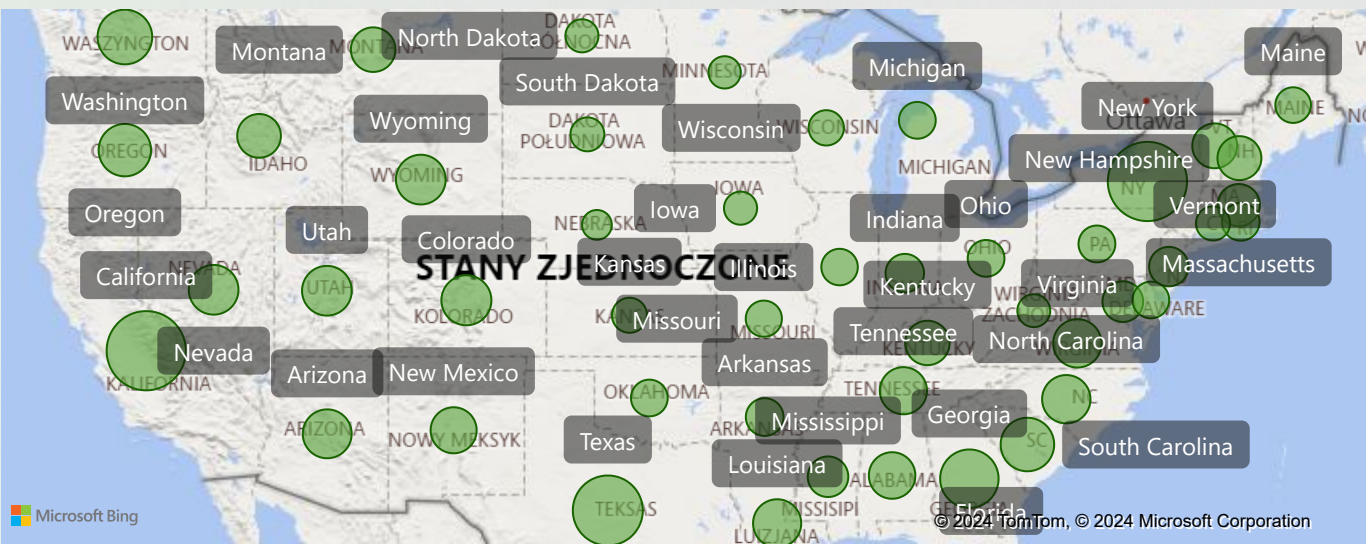


Performance tracking 2022

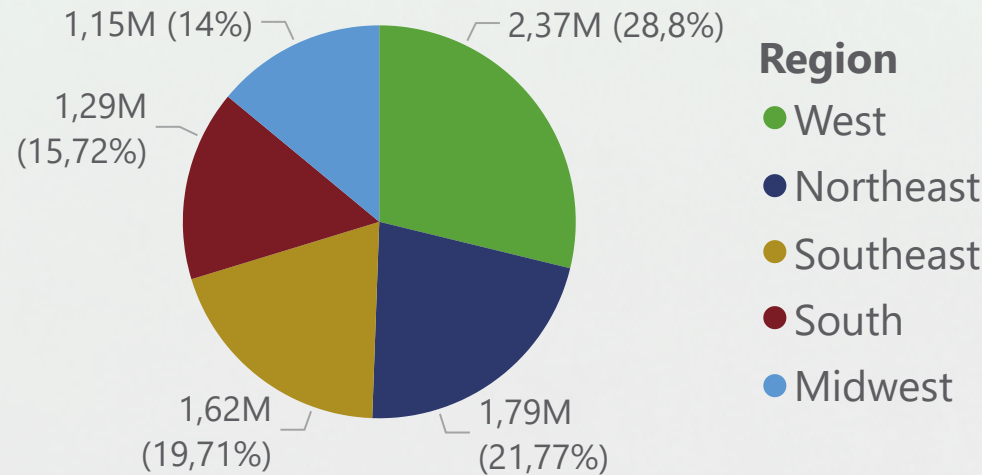
Sum of Total Sales by Retailer



Sum of Total Sales by State



Sum of Total Sales by Region



Beverage Brand	Average of Operating Margin	Average of Operating Profit	Total Sales	Units Sold
Coca-Cola	0,39	1 229,98	1 923 052,50	3989000
Dasani Water	0,38	991,39	1 639 062,50	2890500
Diet Coke	0,35	759,30	1 391 087,50	2872000
Sprite	0,35	655,59	1 158 400,00	2588500
Powerade	0,36	667,34	1 133 675,00	2042500
Fanta	0,37	570,01	969 887,50	2100000
Total	0,37	812,27	8 215 165,00	16482500