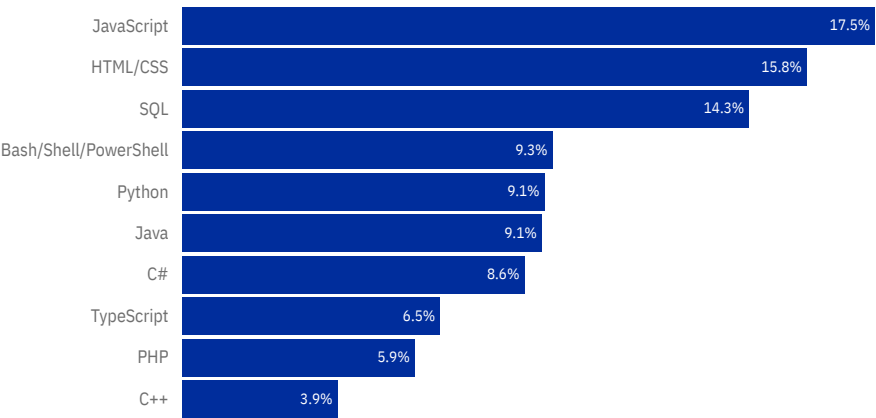
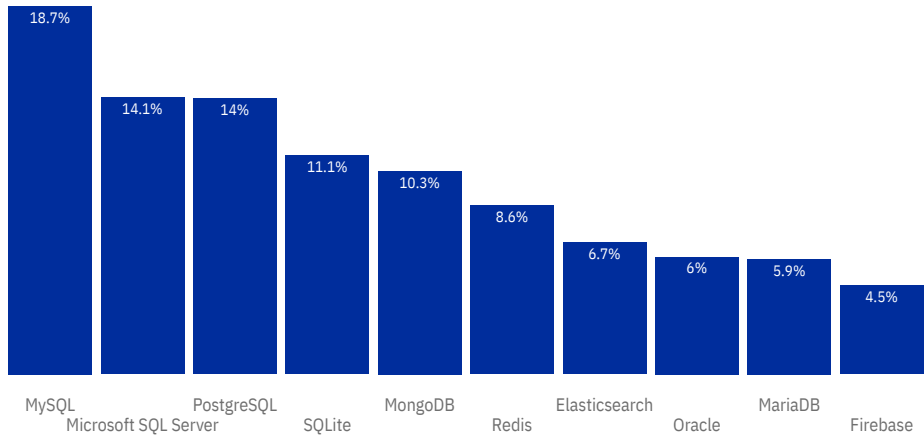


Current Technology Usage

Top 10 Current Worked Languages



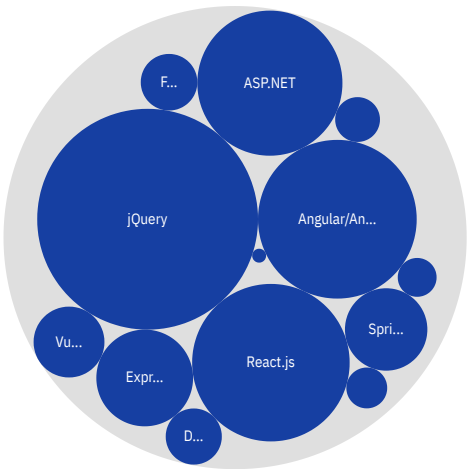
Top 10 Current Worked Databases




Top 10 Current Worked Platforms



Top 10 Current Worked WebFrame



Top 10 Next Year Working Languages

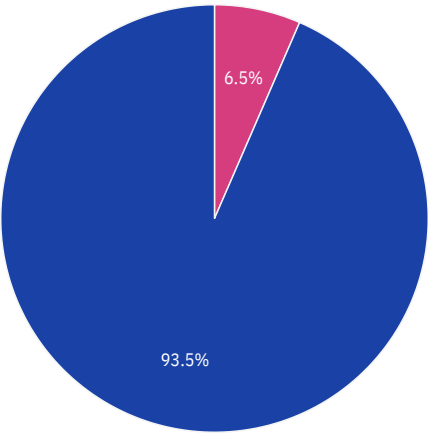


Database Technology	Percentage of Companies
PostgreSQL	16.2%
MongoDB	13.7%
Redis	12.5%
MySQL	12.3%
Elasticsearch	10.7%
Microsoft SQL Server	10.1%
SQLite	9.1%
Firebase	6.2%
MariaDB	5.2%
DynamoDB	3.9%

A bubble chart illustrating the popularity of various JavaScript frameworks and libraries. The bubbles are arranged in a circular pattern, with their size representing their popularity. The largest bubble is React.js, followed by Vue.js, Angular/An..., and Express... Other smaller bubbles include ASP.NET, R..., jQuery, F..., Dj..., and Spr...

Demographics

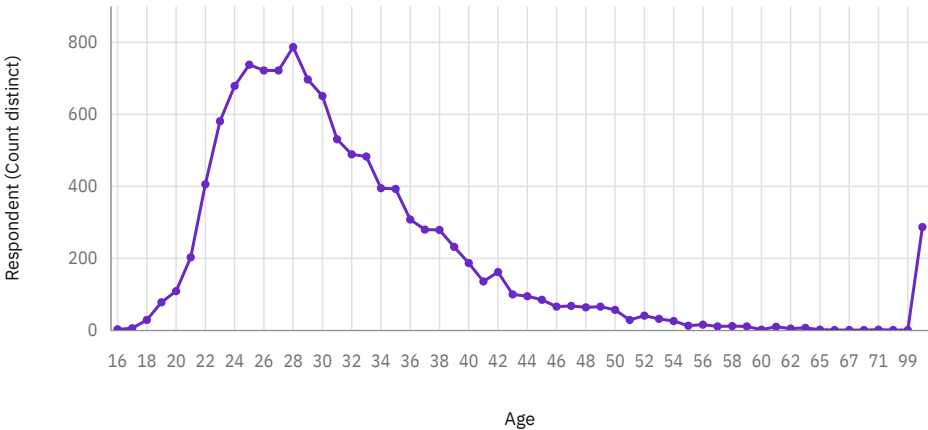
Gender Distribution of Respondent



Respondent Count of Country



Respondent Count of Age



Respondent Count by Gender and Formal Education Level

