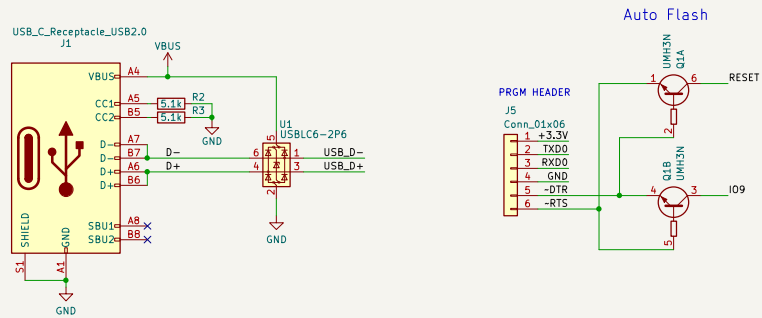
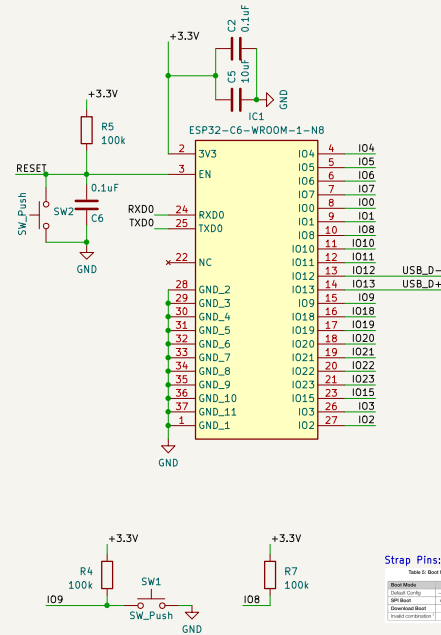


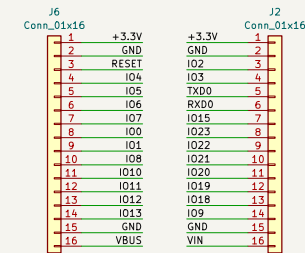
## ESP32 PROGRAMMING



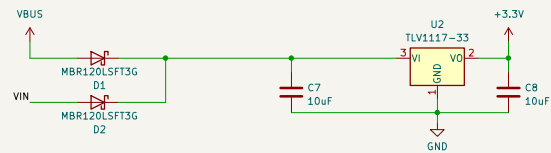
ESP32 C6 WROOM



## GPIO HEADERS



### 3.3V POWER SUPPLY / 800mA



Strap Pins:

Boot Mode	GPIO8	GPIO9
Default Config	0 (Floating)	1 (Pull-up)
SPI Boot	Any value	1
Download Boot	1	0
Invalid combination <sup>1</sup>	0	0

-  H1 MountingHole
-  H2 MountingHole
-  H3 MountingHole
-  H4 MountingHole