



Customer Expense & Spending Analysis Dashboard

Month Filter

- ☐ Select all
- ☐ January
- ☐ February
- ☐ March
- ☐ April
- ☐ May
- ☐ June
- ☐ July
- ☐ August
- ☐ September
- ☐ October
- ☐ November
- ☐ December

1.38M

Total spend

30.00K

Highest Spend

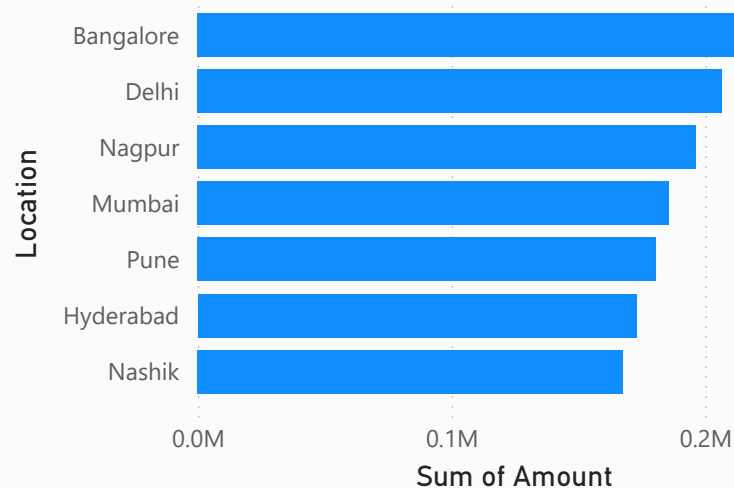
976

No. of Transactions

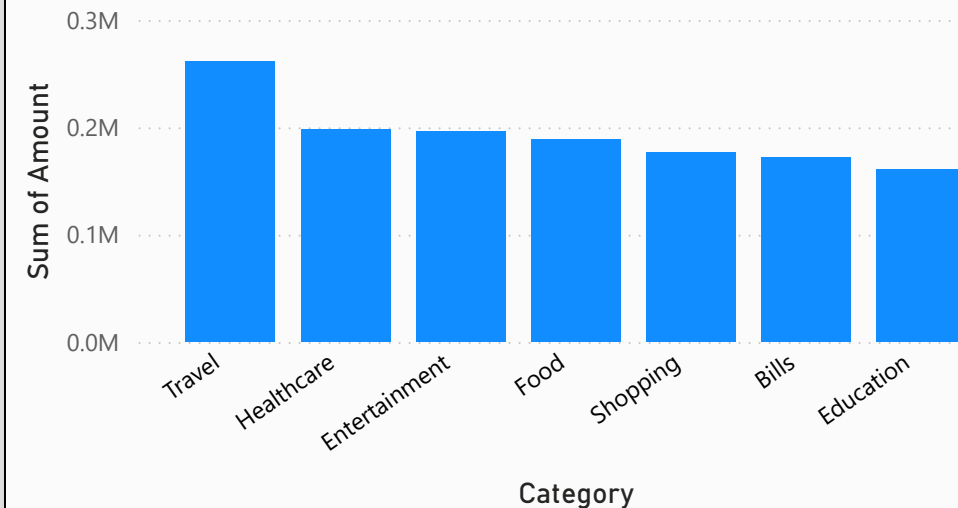
1.40K

Avg Spend

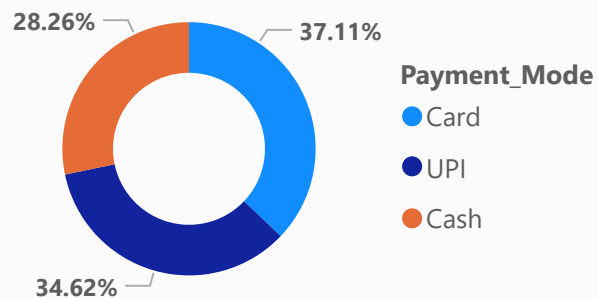
Total Spend by Location



Category-wise Total Spending Overview



Total Amount by Payment_Mode



Daily Spending Trend

