

# FOOD DELIVERY FORECAST DASHBOARD

Home

Forecast

120M  
Total Orders

31.92bn  
Total Revenue

3.96bn  
Discount

12.41%  
Discoiunt %

19.56%  
Mail %

24.81%  
Home %

Year

First Year

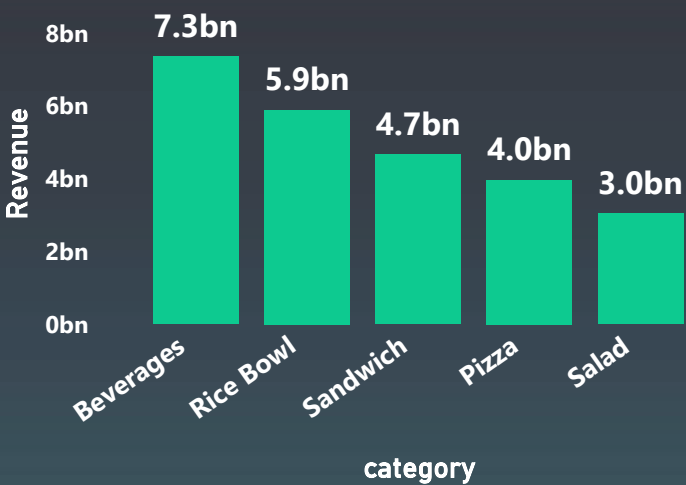
Second Year

Third Year

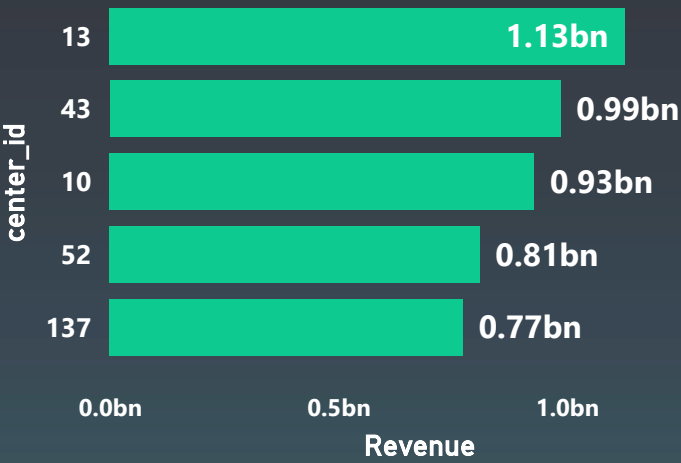
Revenue by category and cuisine



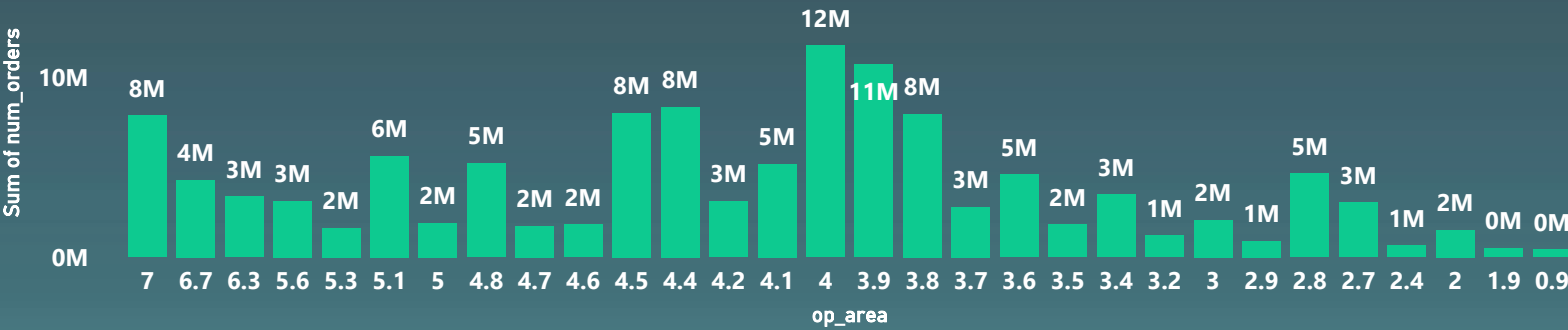
Top 5 Category by Profit



Revenue by center\_id



Sum of num\_orders by op\_area



City

All

Category

All

Clear all Filters

Home

Forecast

☐ 10

☐ 11

☐ 13

☐ 14

☐ 17

☐ 20

☐ 23

☐ 24

☐ 26

☐ 27

☐ 29

☐ 30

☐ 32

☐ 34

☐ 36

☐ 39

☐ 41

☐ 42

☐ 43

☐ 50

Number of orders by week by week

