

SUPERMARKET DASHBOARD

SALE TYPE
All

PAYMENT MODE
All

TOP CATEGORY



757

TOP PRODUCT



65



Total_Profit

5354



% Profit

151



Total_Sales

4.25K

Year

2021

2022

Mon...

Janu...

Febr...

March

April

May

June

July

Aug...

Sept...

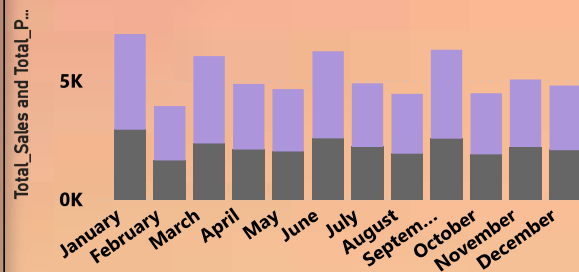
Octo...

Nov...

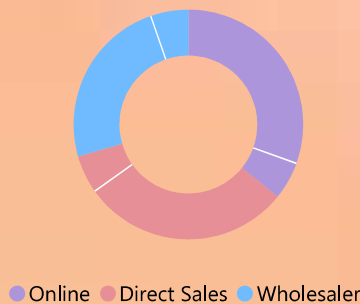
Dece...

Total_Sales and Total_Profit by Month

Total_Sales Total_Profit

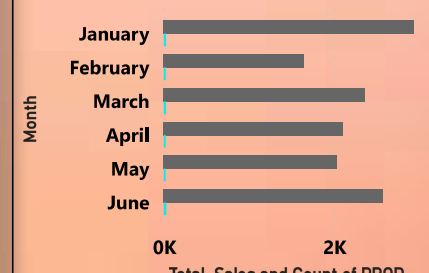


Total_Sales and Count of Day by SALE TYPE




Total_Sales and Count of PRODUCT by Month

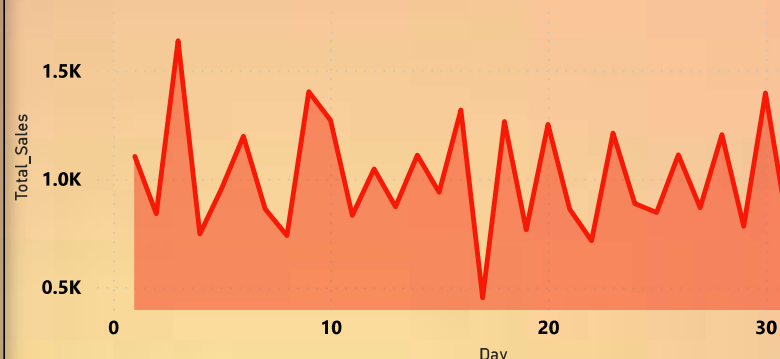
Total_Sales Count of PRODUCT



Total_Sales by CATEGORY



Total_Sales by Day



Total_Sales and Count of Day by PAYMENT MODE

