

Super Store Sales Dashboard

Central

East

South

West

Sum of Sales and Sum of Profit by State



Sales by Sub Category

Phones

0.20M

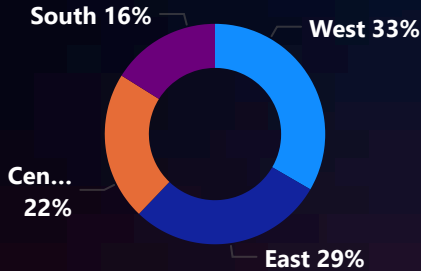
Chairs

0.18M

Binders

0.17M

Sales by Segment



Sales

1.57M

Profit

175K

Quantity

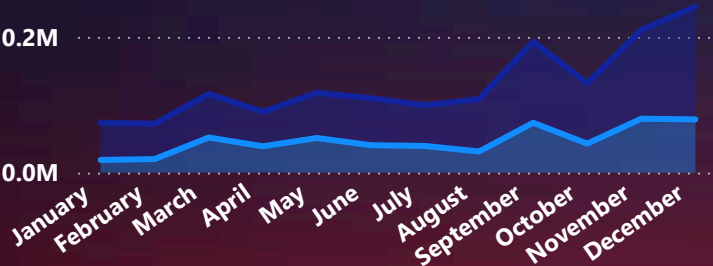
22K

Ship Days

4

Monthly Sales by YoY

Year ● 2019 ● 2020



Sales by Ship Mode

Standa...

0.33M

Second...

0.11M

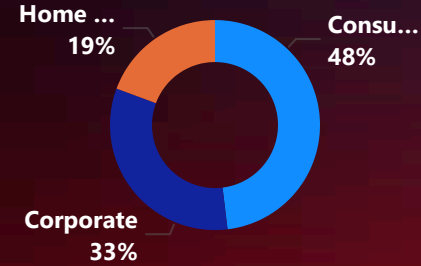
First Cl...

0.08M

Same ...

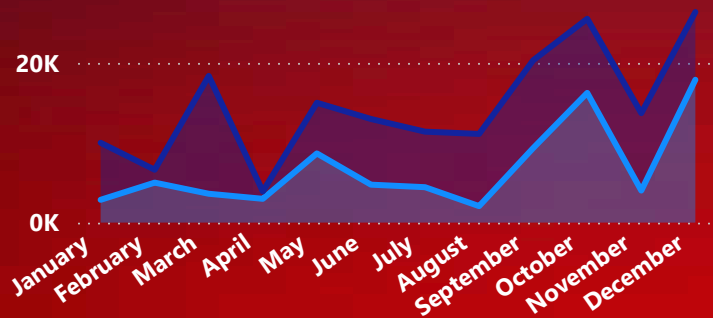
0.03M

Sales by Segment



Monthly Profit by YoY

Year ● 2019 ● 2020



Sales by Category

Office ...

0.64M

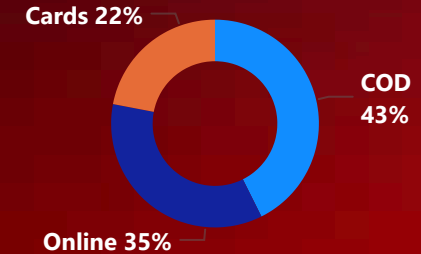
Techno...

0.47M

Furniture

0.45M

Sales by Payment Mode



Sales by Order Date

