

CÀI ĐẶT CẤU HÌNH PHP

Cài đặt Xampp: <https://www.apachefriends.org/index.html>



Apache Friends Download Hosting Community About Search...

XAMPP Apache + MariaDB + PHP + Perl

What is XAMPP?
XAMPP is the most popular PHP development environment
XAMPP is a completely free, easy to install Apache distribution containing MariaDB, PHP, and Perl. The XAMPP open source package has been set up to be incredibly easy to install and to use.

Download
Click here for other versions

XAMPP for Windows
8.2.12 (PHP 8.2.12)

XAMPP for Linux
8.2.12 (PHP 8.2.12)

XAMPP for OS X
8.2.4 (PHP 8.2.4)

New XAMPP release 8.2.12, 8.1.25 and 8.0.30
Hi Apache Friends!
We just released a new version of XAMPP for Windows for PHP versions 8.2.12, 8.1.25 and 8.0.30. New versions for Linux and OS X will come soon! You can download these new installers...
[Read more »](#)

Cài đặt Visual Studio Code: <https://code.visualstudio.com/download>



Visual Studio Code Docs Updates Blog API Extensions MCP FAQ Dev Days Search Docs Ctrl+Shift+P Download

Join a [VS Code Dev Days event](#) near you to learn about AI-assisted development in VS Code.

Download Visual Studio Code

Free and built on open source. Integrated Git, debugging and extensions.

Windows
Windows 10, 11

User Installer [x64](#) [Arm64](#)
System Installer [x64](#) [Arm64](#)
CLI [x64](#) [Arm64](#)

Linux
Debian, Ubuntu Red Hat, Fedora, SUSE


.deb [x64](#) [Arm32](#) [Arm64](#)
.rpm [x64](#) [Arm32](#) [Arm64](#)
.tar.gz [x64](#) [Arm32](#) [Arm64](#)
Snap [Snap Store](#)
CLI [x64](#) [Arm32](#) [Arm64](#)

Mac
macOS 11.0+

.zip [Intel chip](#) [Apple silicon](#) [Universal](#)
CLI [Intel chip](#) [Apple silicon](#)

By downloading and using Visual Studio Code, you agree to the [license terms](#) and [privacy statement](#).

Các Extension trong Visual Studio Code:




PHP IntelliSense

Ben Mewburn [intelephense.com](#) | 15,749,533 | ★★★★★ (398) | Sponsor

PHP code intelligence for Visual Studio Code

[Disable](#)
[Uninstall](#)
[Auto Update](#)




PHP Server

brapifra | 2,766,955 | ★★★★★ (33)

Serve your Project with PHP

[Disable](#)
[Uninstall](#)
[Auto Update](#)




PHP DocBlocker

Neil Brayfield | 1,730,578 | ★★★★★ (34)

A simple, dependency free PHP specific DocBlocking package

[Disable](#)
[Uninstall](#)
[Auto Update](#)




PHP Debug

Xdebug [xdebug.org](#) | 14,201,676 | ★★★★★ (137) | Sponsor

Debug support for PHP with Xdebug

[Disable](#)
[Uninstall](#)
[Auto Update](#)



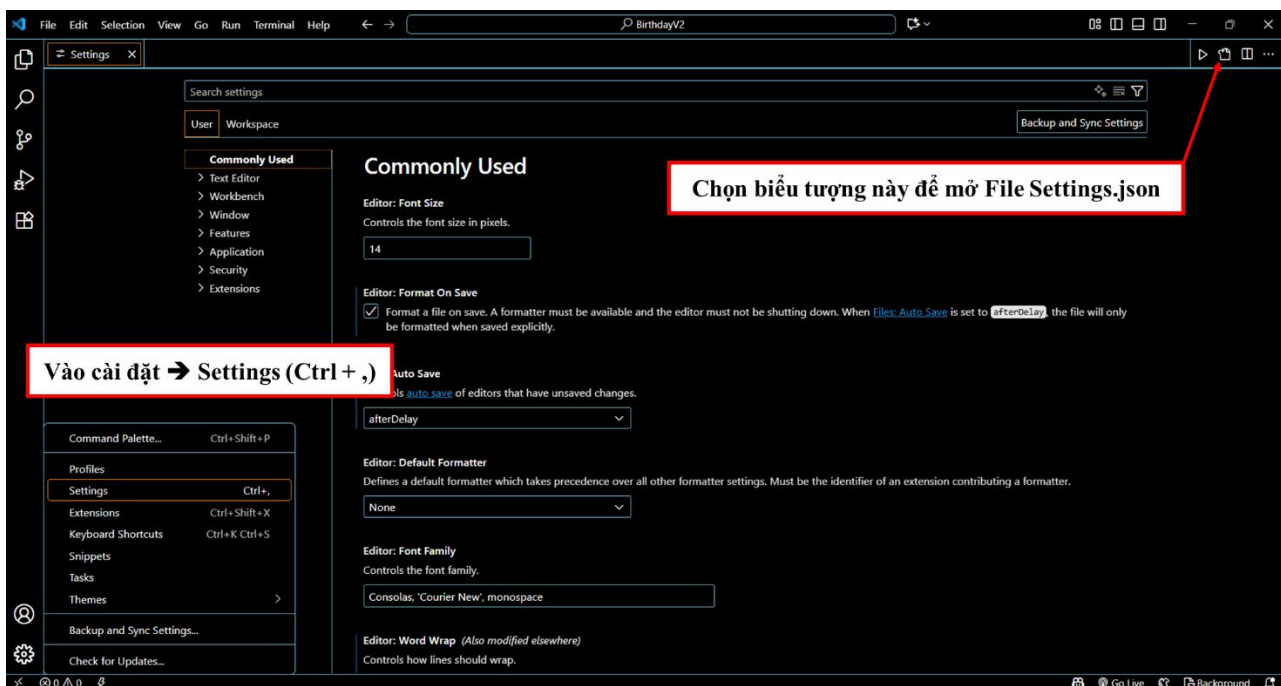
PHP IntelliSense

Damjan Cvetko | 5,319,216 | ★★★★★ (22)

Advanced Autocompletion and Refactoring support for PHP

[Disable](#)
[Uninstall](#)
[Auto Update](#)

Cài đặt trong file settings.json



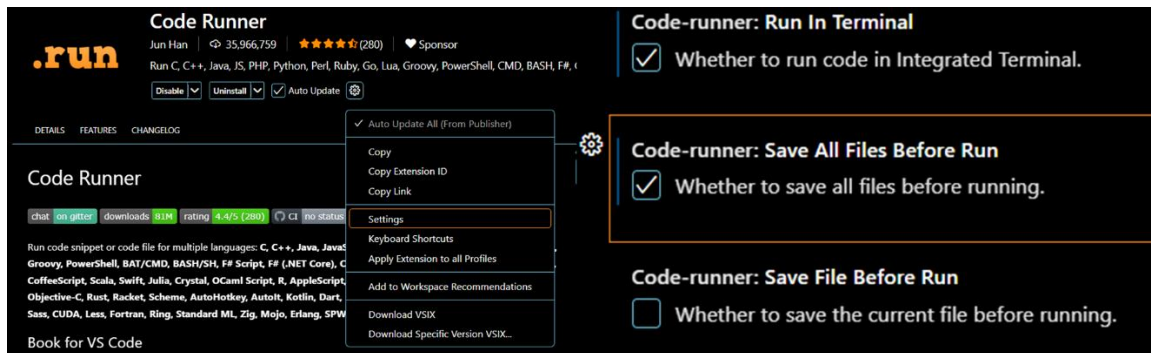
Chọn biểu tượng này để mở File Settings.json

Vào cài đặt → Settings (Ctrl+,)

Thiết lập 3 lệnh sau

```
1 {
2     "php.validate.enable": true,
3     "php.validate.executablePath": "C:/xampp/php/php.exe",
4     "php.suggest.basic": false,
5 }
```

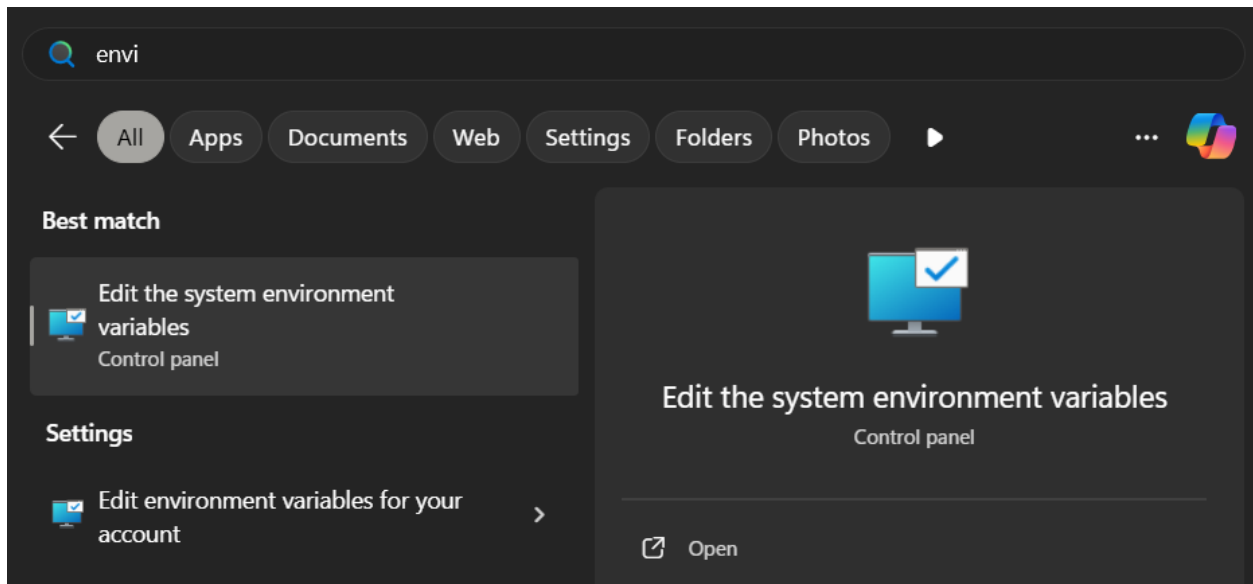
Cài đặt trong Extension Code Runner



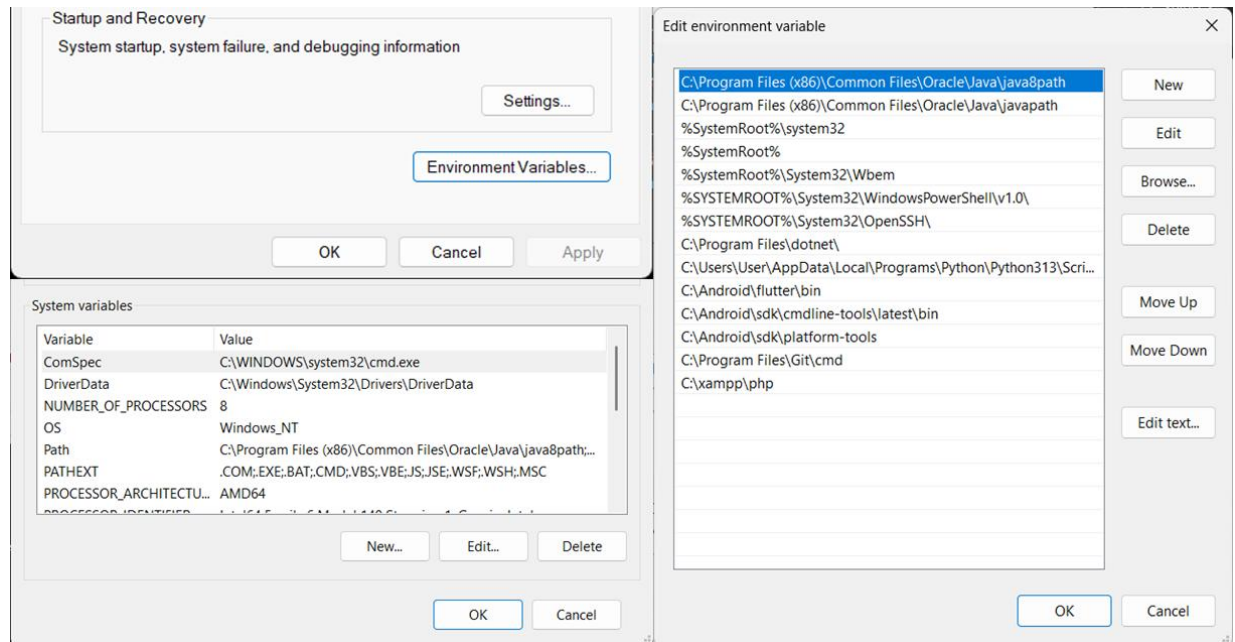
Cài đặt trong Extension PHP Server (chọn firefox)



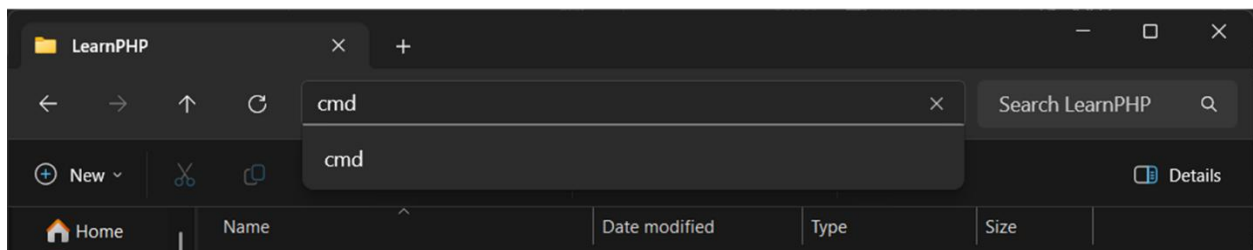
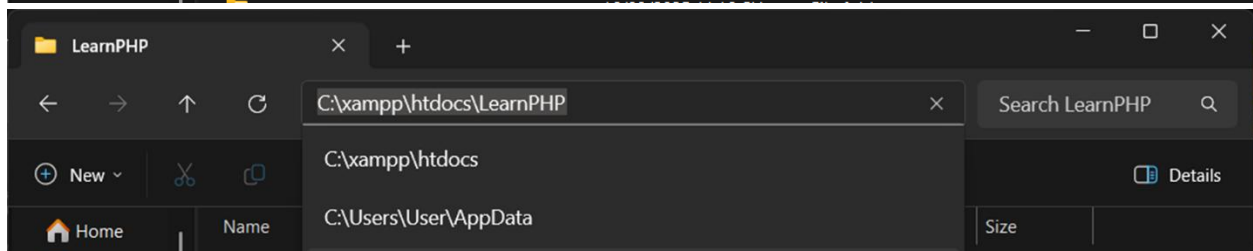
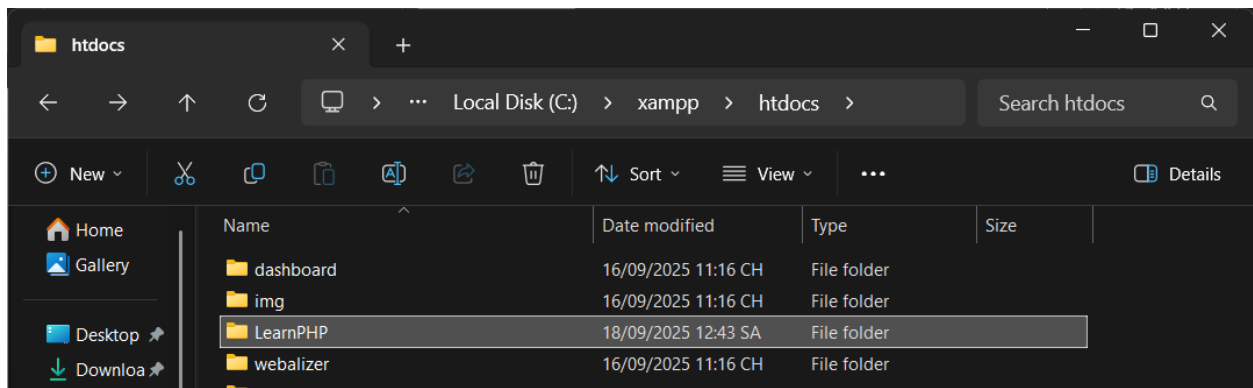
Cài đặt biến môi trường trong **Edit the system environment**



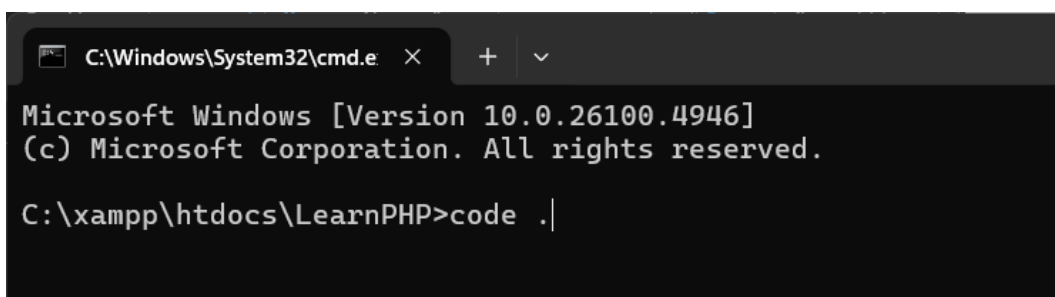
Chọn Environment Variables → Mục System variables → Chọn Path → Mục Edit environment variable → Chọn New → Thêm **C:\xampp\php**



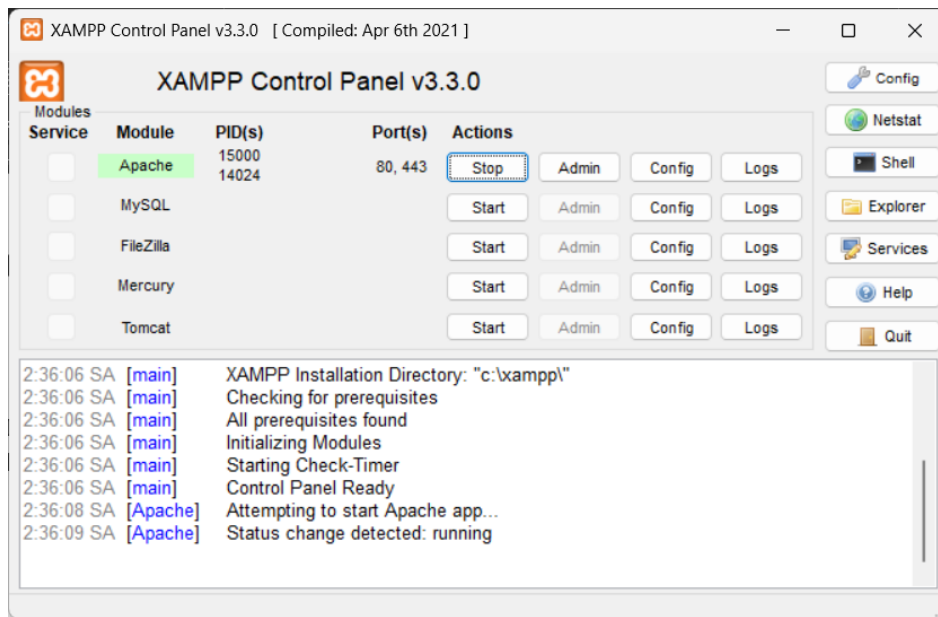
Source trong **C:\xampp\htdocs**, tạo Folder trong htdocs



Vào Folder vừa tạo, thay đường dẫn bằng cmd ➔ enter ➔ gõ “code .” để mở thư
nhạnh mục thao tác trong Visual Studio Code.



Sau đó, thiết lập XAMPP để tạo Server



Tạo File.php → Chuột phải → PHP Server: Serve project (Biểu tượng gốc phải bên trên) để chạy File.php lên Firefox

