

Sales Order Summary

CY MTD Order Amount

2.95M

CYTD Order Amount

5.49M

PYTD Order Amount

2.24M

CY Avg Discount

29.9%

PY Avg Discount

29.78%

State

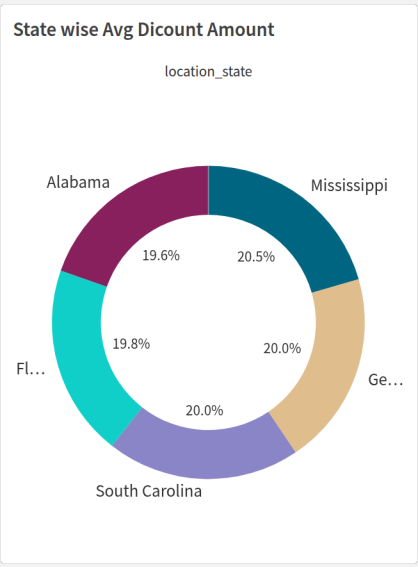
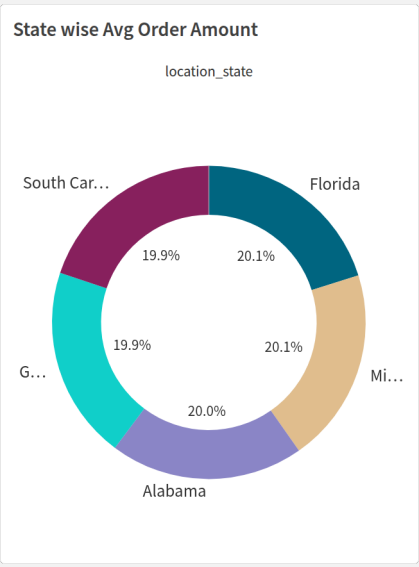
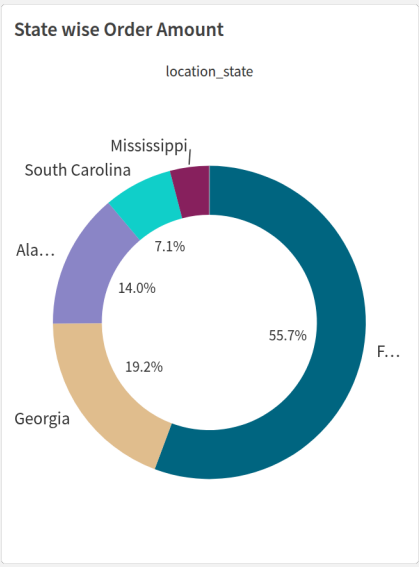
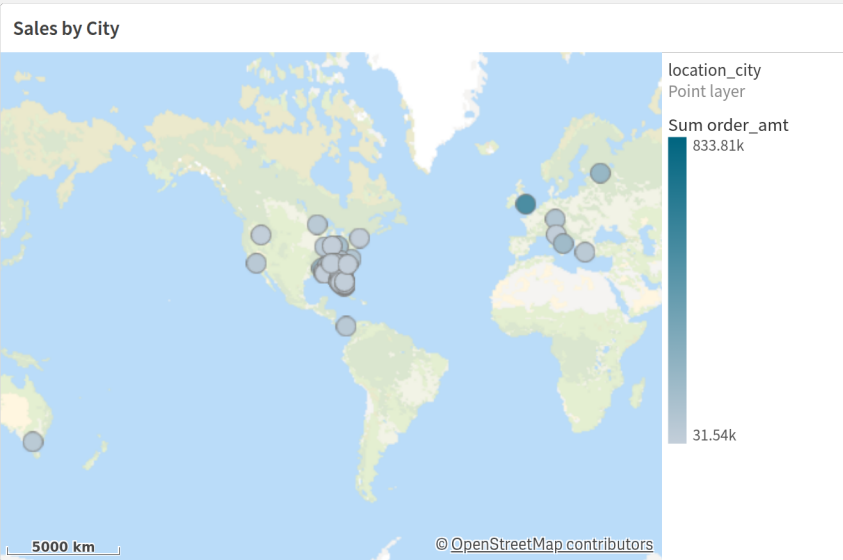
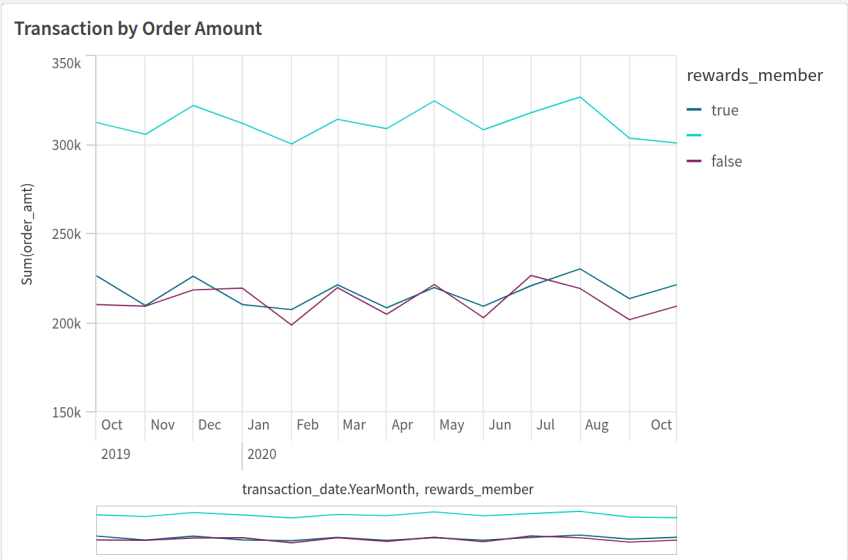
Alabama

Florida

Georgia

Mississippi

South Carolina



Transactions by State

State	Date	Order Amount
Alabama	9/5/2020	5566.16
Alabama	2/22/2020	5144.08
Alabama	6/12/2020	5094.01
Alabama	9/24/2020	4939.41
Alabama	8/8/2020	4895.56
Alabama	11/23/2019	4881.05
Alabama	6/14/2020	4867.03
Alabama	10/27/2019	4837.91
Alabama	8/2/2020	4770.61
Alabama	12/12/2019	4763.78
Alabama	8/26/2020	4730.19
Alabama	8/24/2020	4686.19
Alabama	11/18/2019	4685.59
Alabama	10/27/2020	4631.97
Alabama	3/4/2020	4629.84
Alabama	4/20/2020	4616.27
Alabama	4/30/2020	4604.8