



SALES DASHBOARD

SUPERMARKET SHOP

SALE TYPE

All

PAYMENT MODE

All



LeaneXcel
Solutions

Year

2021

2022

TOTAL SALES

30.53K



TOTAL PROFIT

\$36.55M



PROFIT %

100.00%



TOP
PRODUCT

364



TOP
CATEGORY

22.95K



Month

☐ Apr

☐ Aug

☐ Dec

☐ Feb

☐ Jan

☐ Jul

☒ Jun

☐ Mar

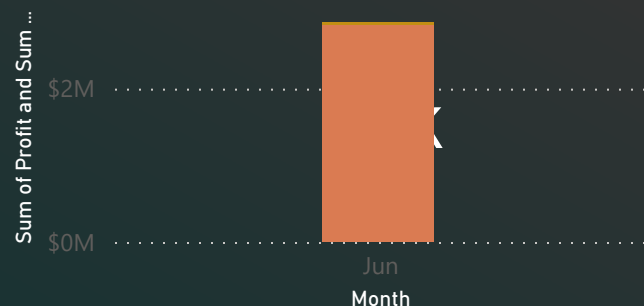
☐ May

☐ Nov




MONTHLY

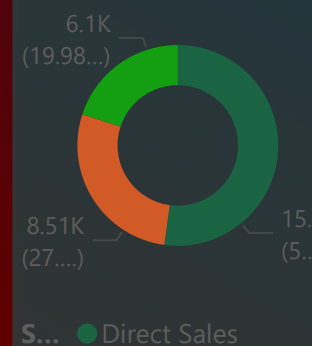
Sum of Profit Sum of Total Selling value



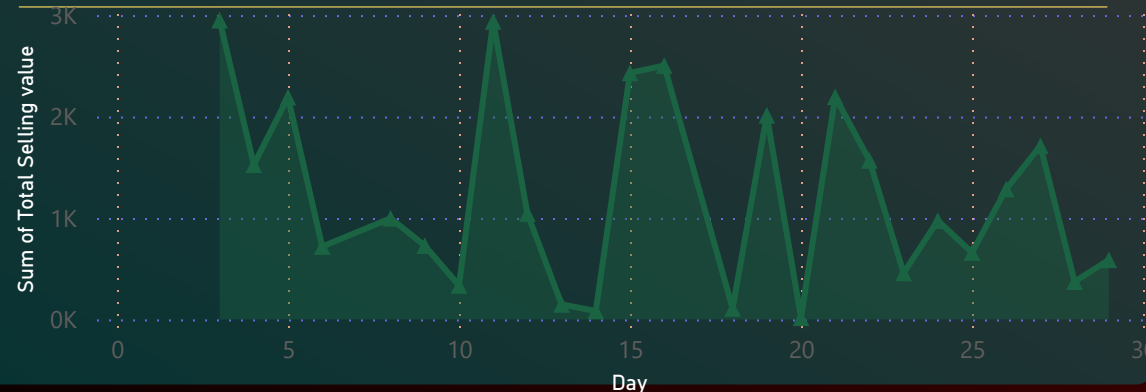
PRODUCT



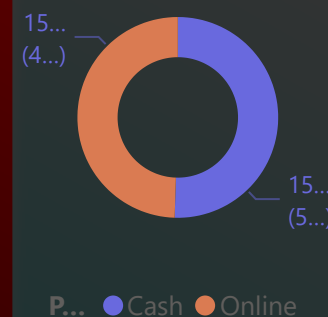
SALES TYPE



DAILY



PAYMENT MODE



CATEGORY

Category05

Category03

Category01

Category02

Category04

