

Credit Card Customer Report

Q4

Q3

Q2

Q1

Weekly Basis

All

Revenue

55M

Transaction

45M

Income

576M

CSS

3.19

Revenue by Age Group

(Blank)

30-40

4M

5M

40-50

11M

14M

50-60

9M

10M

20-30

60+

M

30M

F

25M

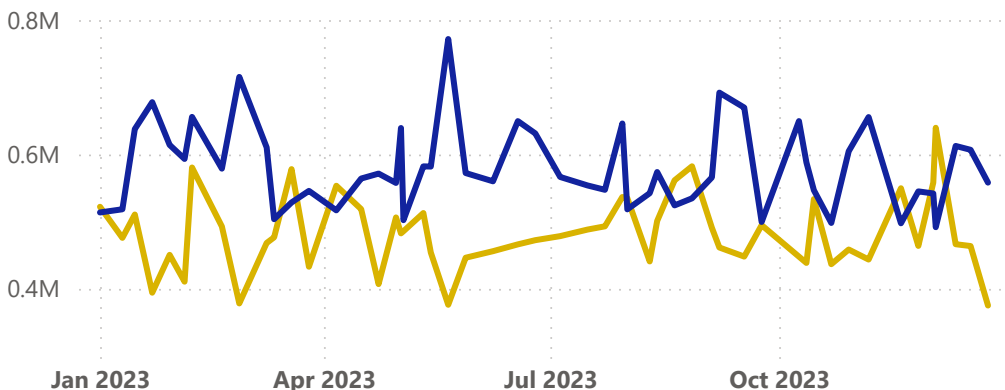
Silver

Blue

Gold

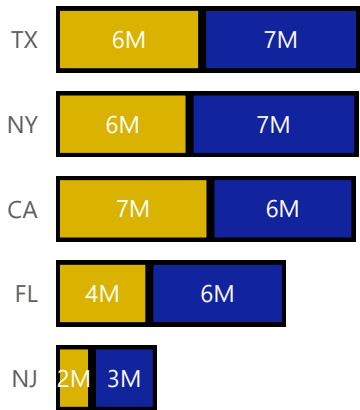
Platinum

Revenue by Week

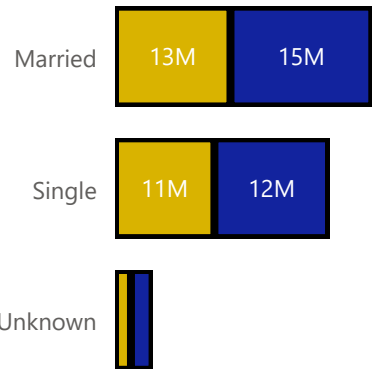


Customer_Job	Sum of Revenue	Sum of Income	Sum of Interest_Earned
Blue-collar	6904279	72262158	952801
Businessman	17387832	186959919	2539390
Govt	8111701	88773989	1160016
Retirees	4535184	48675030	630359
Selfemployed	8261758	75313288	1119742
White-collar	10114656	103930055	1441074
Total	55315410	575914439	7843382

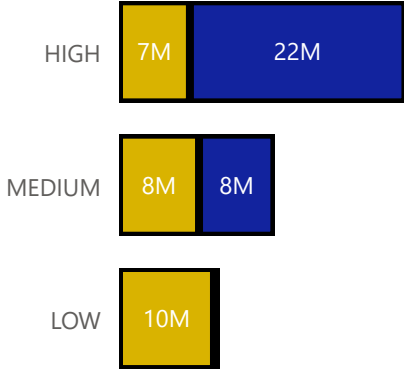
Top 5 States



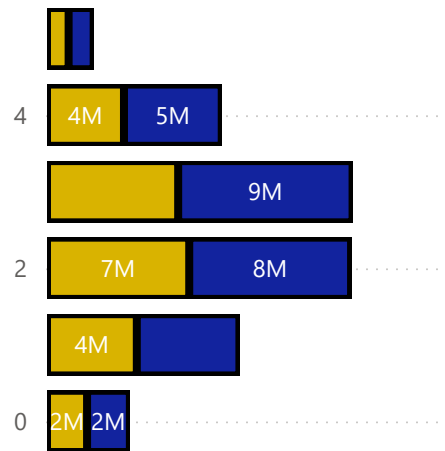
Revenue by Marital Status



Revenue by Income Group



Revenue by Dependent



Revenue By Education

