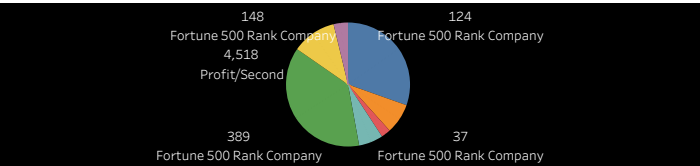
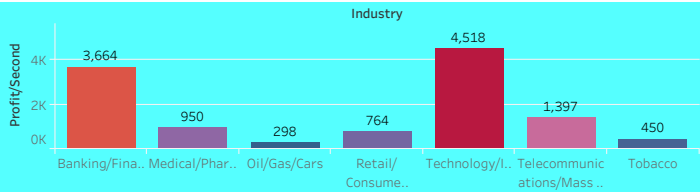


Industry Wise Rank




Fortune 500 Rank Company, Profit/Second, Fortune 500 Rank Company and Profit/Second. Color shows details about Industry. Size shows Profit/Second. The marks are labeled by Fortune 500 Rank Company, Profit/Second, Fortune 500 Rank Company and Profit/Second.

Profit In Second

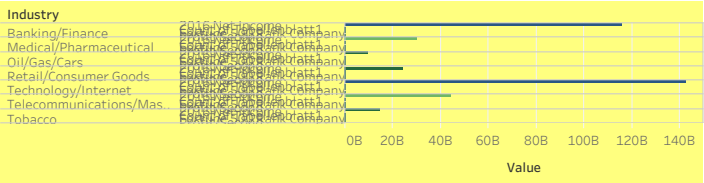


Sum of Profit/Second for each Industry. Color shows sum of Profit/Second.



Industry. Color shows details about Industry. Size shows sum of 2016 Net Income. The marks are labeled by Industry.

Industries Wise Percentage of Sale



2016 Net Income, Fortune 500 Rank Company, Profit/Second and count of Tabellenblatt1 for each Industry. Color shows 2016 Net Income, Fortune 500 Rank Company, Profit/Second and count of Tabellenblatt1.