

ANALYSIS OF FATAL ACCIDENTS IN AUSTRALIA (2014 - 2021)

Total Accident

6787

Male Victims

4991

73.54 %

Female Victims

1796

26.46 %

Above 100 Limit

1037

15.28 %

Within 100 Limit

5750

84.72 %

Christmas Period

218

Easter Period

97

Articulated Truck

587

Heavy Rigid Truck

469

State

All

2014

2021

Remote Areas

Number of Crash

| | |
|----------------|------|
| Major Cities | 2329 |
| Inner Regional | 2186 |
| Outer Regional | 1633 |
| Very Remote | 336 |
| Remote | 303 |

Total

6787

National Road Type

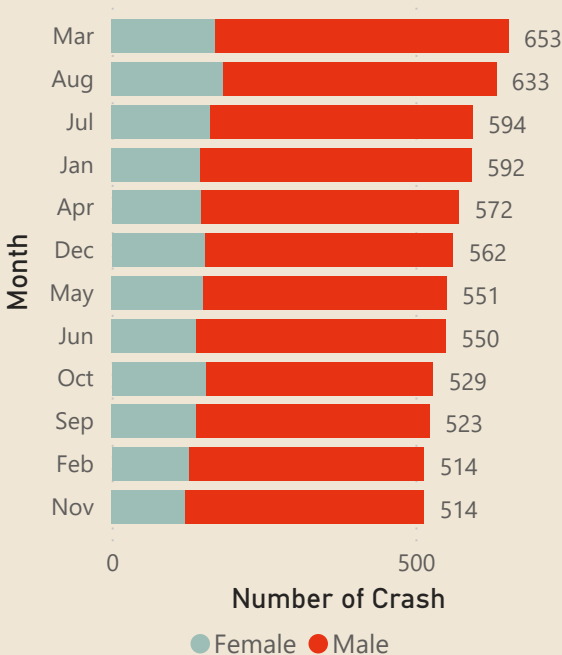
Number of Crash

| | |
|---------------------------|------|
| National or State Highway | 1999 |
| Arterial Road | 1753 |
| Local Road | 1410 |
| Sub-arterial Road | 1036 |
| Collector Road | 476 |
| Access road | 92 |
| Undetermined | 14 |
| Pedestrian Thoroughfare | 5 |
| Busway | 2 |

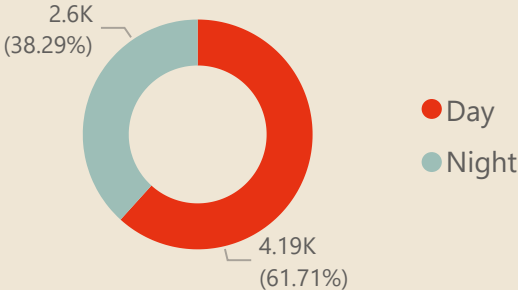
Total

6787

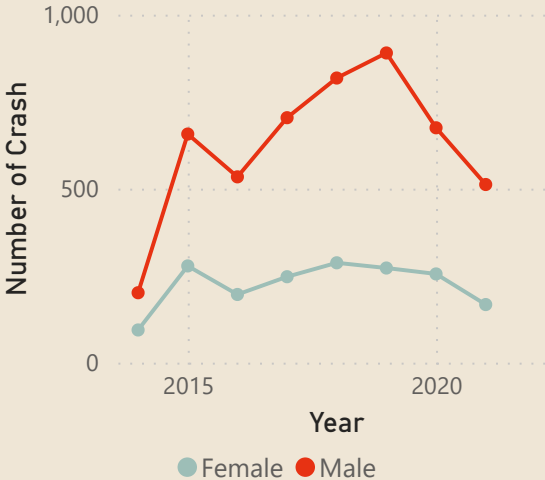
Crash by Month



Crash by Time of Day



Number of Crash by Year and Gender





ANALYSIS OF FATAL ACCIDENTS IN AUSTRALIA (2014 - 2021)

Total Accident

6787

Male Victims

4991

73.54 %

Female Victims

1796

26.46 %

Above 100 Limit

1037

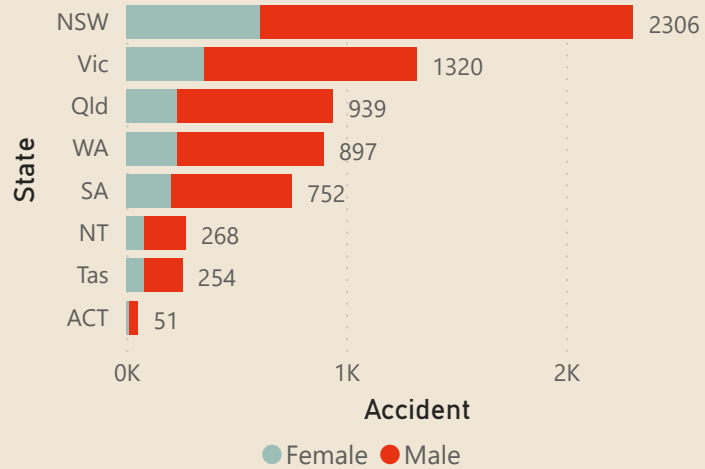
15.28 %

Within 100 Limit

5750

84.72 %

Crash by States



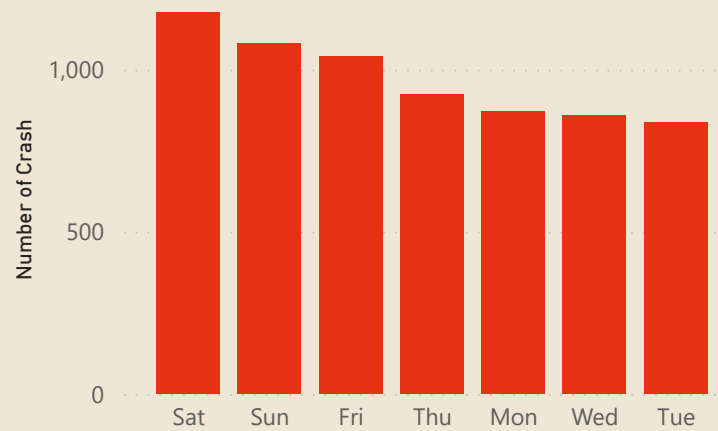
State

All

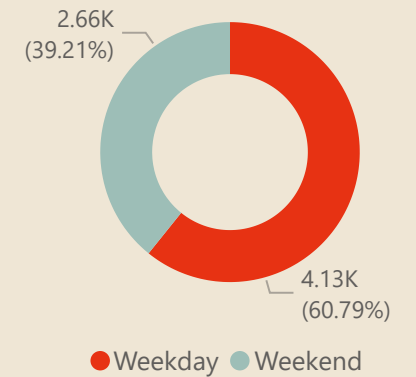
2014

2021

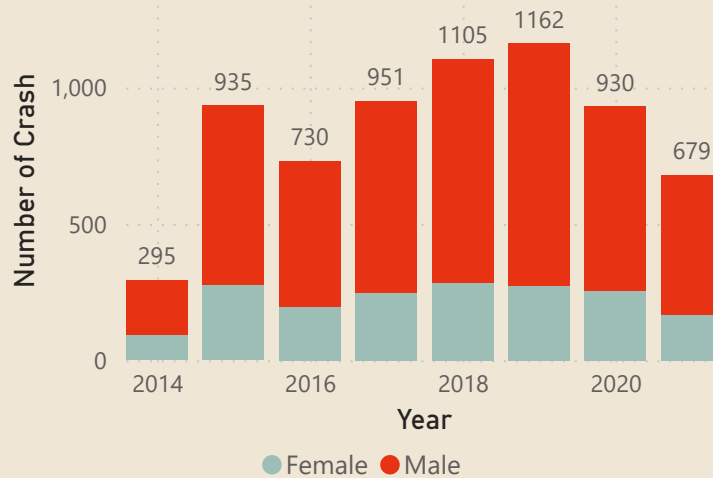
Crash by Weekday



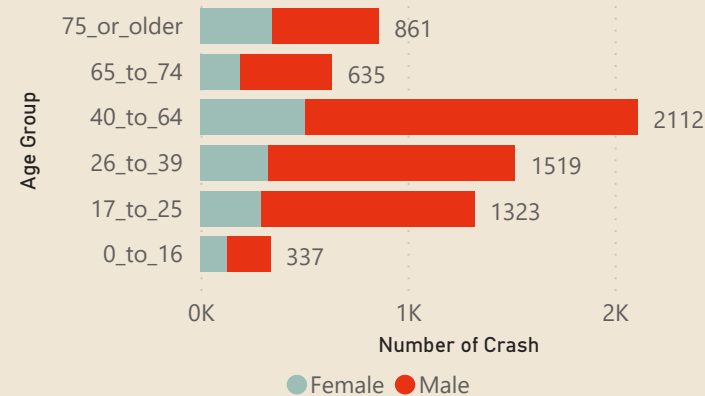
Crash by Day of week



Crash by Year



Crash by Age



Crash by Type

