

"Superstore Sales Dashboard"

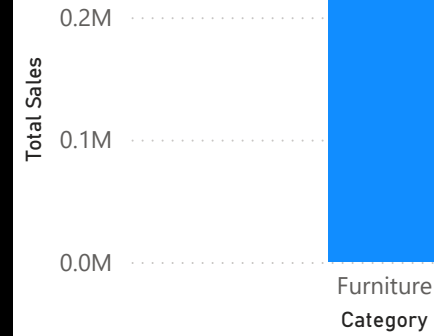
229.02K

Total Sales

0.03

Profit Margin %

Total Sales by Category



Category

- ☒ Furniture
- ☐ Office Supplies
- ☐ Technology

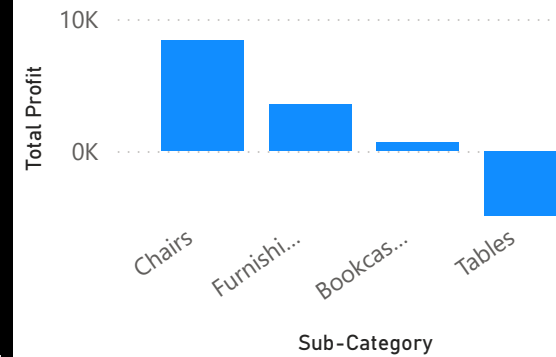
7.58K

Total Profit

540

Total Orders

Total Profit by Sub-Category



what is the total profit by
month name



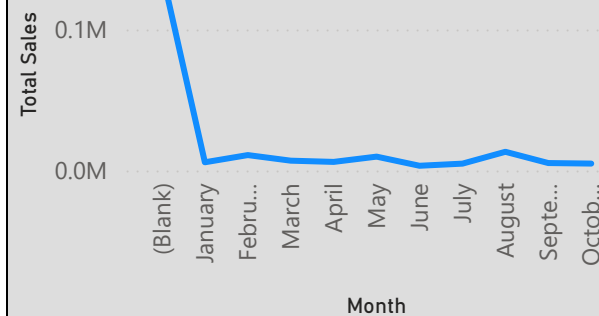
Month Name



424.11

AOV

Total Sales by Month



State

