

HR MANAGEMENT DASHBOARD

11-09-2021 14:32:28

Total Emp.

70.64%

29.35%



Full Time

63.83%

64.48%

Part Time

36.17%

35.52%

23.49K

16.59K

6894



1992

1435

557

FT/PT

FT

PT

gender

f

m

system32

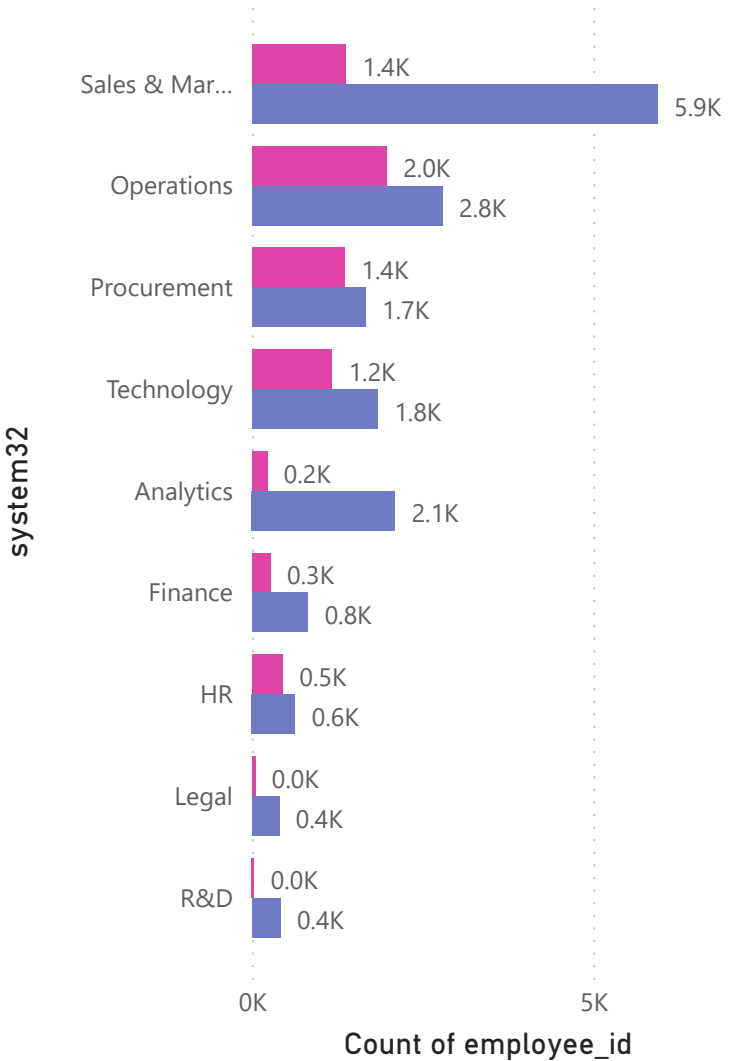
- Select all
- Analytics
- Finance
- HR
- Legal
- Operations
- Procurement

region

- Select all
- region_1
- region_10
- region_11
- region_12
- region_13
- region_14
- region_15
- region_16
- region_17
- region_18
- region_19

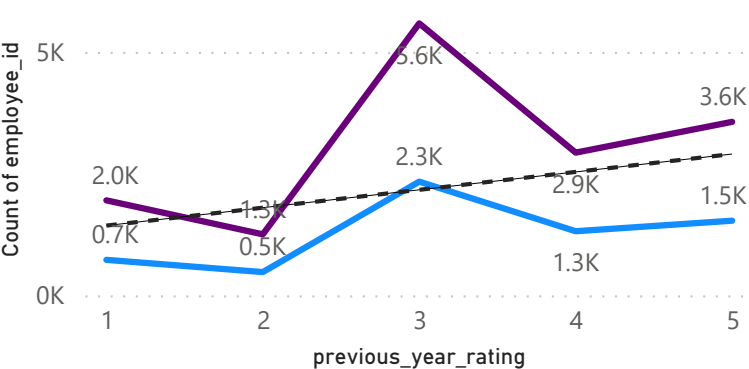
Count of employee_id by system32 and gender

gender f m

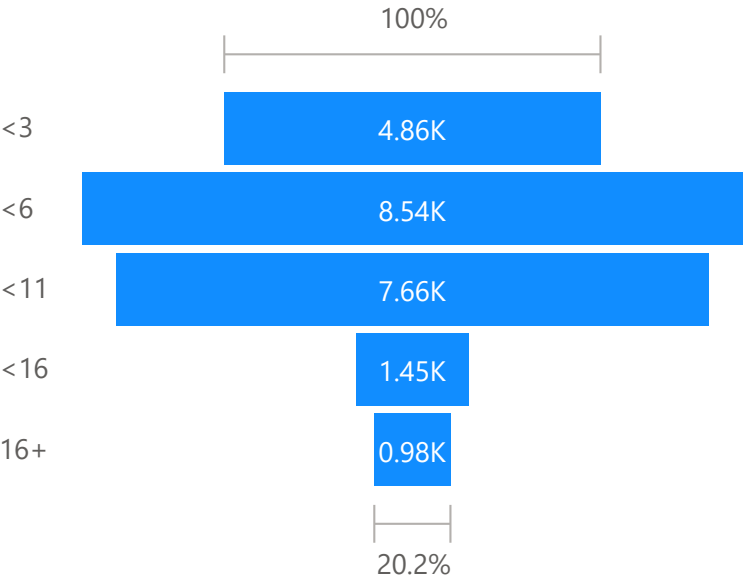


Count of employee_id by previous_year_rating and gender

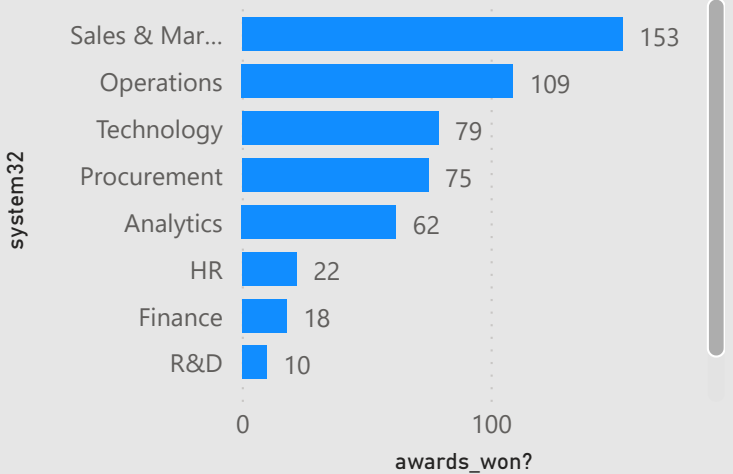
gender f m



Count of employee_id by Value



awards_won? by system32



Count of employee_id by education and gender

gender f gender J JJHGFHG m

