

BANK LOAN REPORT | OVERVIEW

Summary

Overview

Details

SELECT MEASURE

Total Loan A... ▾

STATE

All ▾

GOOD VS BAD LOAN

All ▾

PURPOSE

All ▾

Total Loan Applications

38.6K

MTD

4.3K

MoM

0.0%

Total Funded Amount

\$435.8M

MTD

\$54....

MoM

13.0%

Total Amount Received

\$473.1M

MTD

\$58.1M

MoM

15.8%

Average Interest Rate

12.0%

MTD

12.4%

MoM

3.5%

Average Interest Rate

13.3%

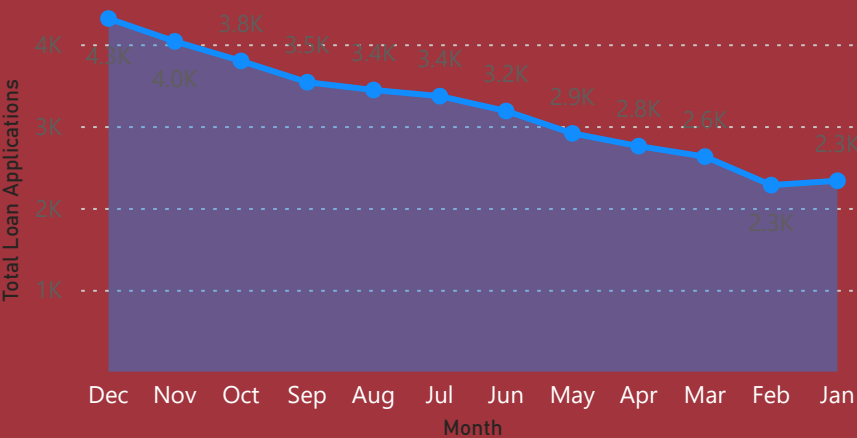
MTD

13.7%

MoM

2.7%

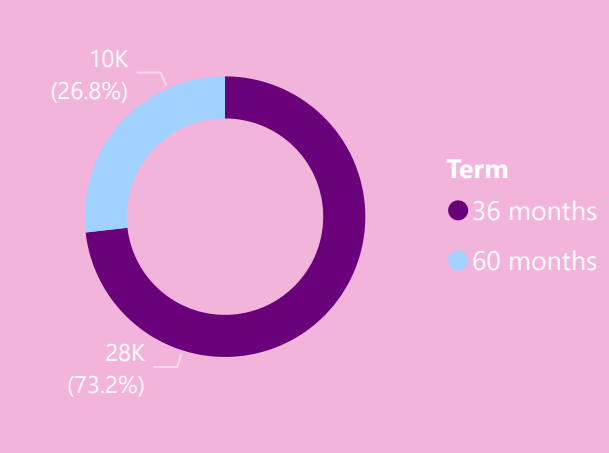
Total Loan Applications by Month



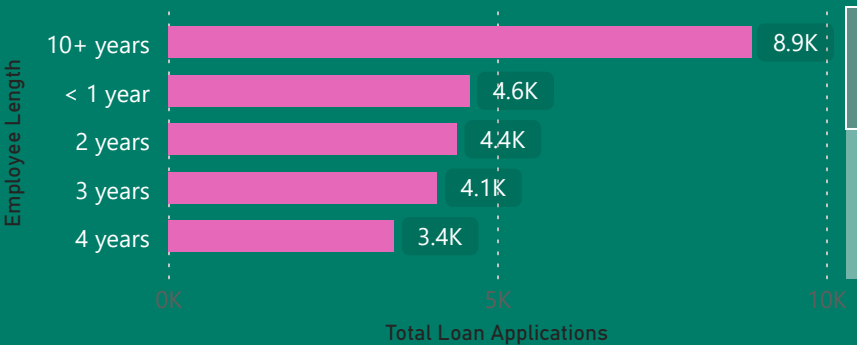
Total Loan Applications by address_state



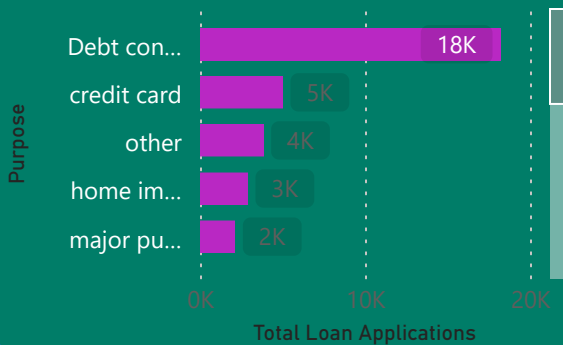
Total Loan Applications by term




Total Loan Applications by Employee Length



Total Loan Applications by Purpose



Total Loan Applications by Home Ownership



Summary

Overview

Details

STATE

GOOD VS BAD LOAN

GRADE

Total Loan Applications

38.6K

MTD4.3K

MoM0.0%

Total Funded Amount

\$435.8M

MTD\$54....

MoM13.0%

Total Amount Received

\$473.1M

MTD\$58.1M

MoM15.8%

Average Interest Rate

12.0%

MTD12.4%

MoM3.5%

Average Interest Rate

13.3%

MTD13.7%

MoM2.7%

| ID | Purpose | Home Ownership | Grade | Sub-Grade | Issue Date | Total Funded Amount | Sum of Int-Rate | Sum of installment | Total Amount Received |
|---------|--------------------|----------------|-------|-----------|-------------------|---------------------|-----------------|--------------------|-----------------------|
| 802401 | Debt consolidation | RENT | F | F1 | 11 July 2021 | \$35,000 | 0.20 | 1,305.19 | \$23,390 |
| 737345 | Debt consolidation | OWN | G | G1 | 11 April 2021 | \$35,000 | 0.20 | 1,302.69 | \$6,450 |
| 741236 | Debt consolidation | MORTGAGE | E | E5 | 11 May 2021 | \$35,000 | 0.20 | 1,295.21 | \$39,720 |
| 810107 | Debt consolidation | RENT | E | E4 | 11 July 2021 | \$35,000 | 0.19 | 1,288.10 | \$27,040 |
| 872736 | Debt consolidation | MORTGAGE | E | E4 | 11 September 2021 | \$35,000 | 0.19 | 1,288.10 | \$45,950 |
| 1038229 | Debt consolidation | RENT | E | E2 | 11 December 2021 | \$35,000 | 0.19 | 1,283.50 | \$46,200 |
| 879702 | Debt consolidation | RENT | E | E1 | 11 September 2021 | \$35,000 | 0.19 | 1,276.60 | \$45,950 |
| 936915 | Debt consolidation | RENT | E | E1 | 11 October 2021 | \$35,000 | 0.19 | 1,276.60 | \$37,410 |
| 1025160 | Debt consolidation | MORTGAGE | E | E1 | 11 November 2021 | \$35,000 | 0.19 | 1,276.60 | \$45,270 |
| 755241 | credit card | RENT | E | E2 | 11 May 2021 | \$35,000 | 0.18 | 1,272.20 | \$44,790 |
| 971188 | Debt consolidation | MORTGAGE | D | D5 | 11 October 2021 | \$35,000 | 0.18 | 1,269.73 | \$45,710 |
| 988119 | Debt consolidation | MORTGAGE | D | D5 | 11 November 2021 | \$35,000 | 0.18 | 1,269.73 | \$36,540 |
| Total | | | | | | \$43,57,57,075 | 4,647.96 | 1,26,09,065.75 | \$47,30,70,933 |