

Browser

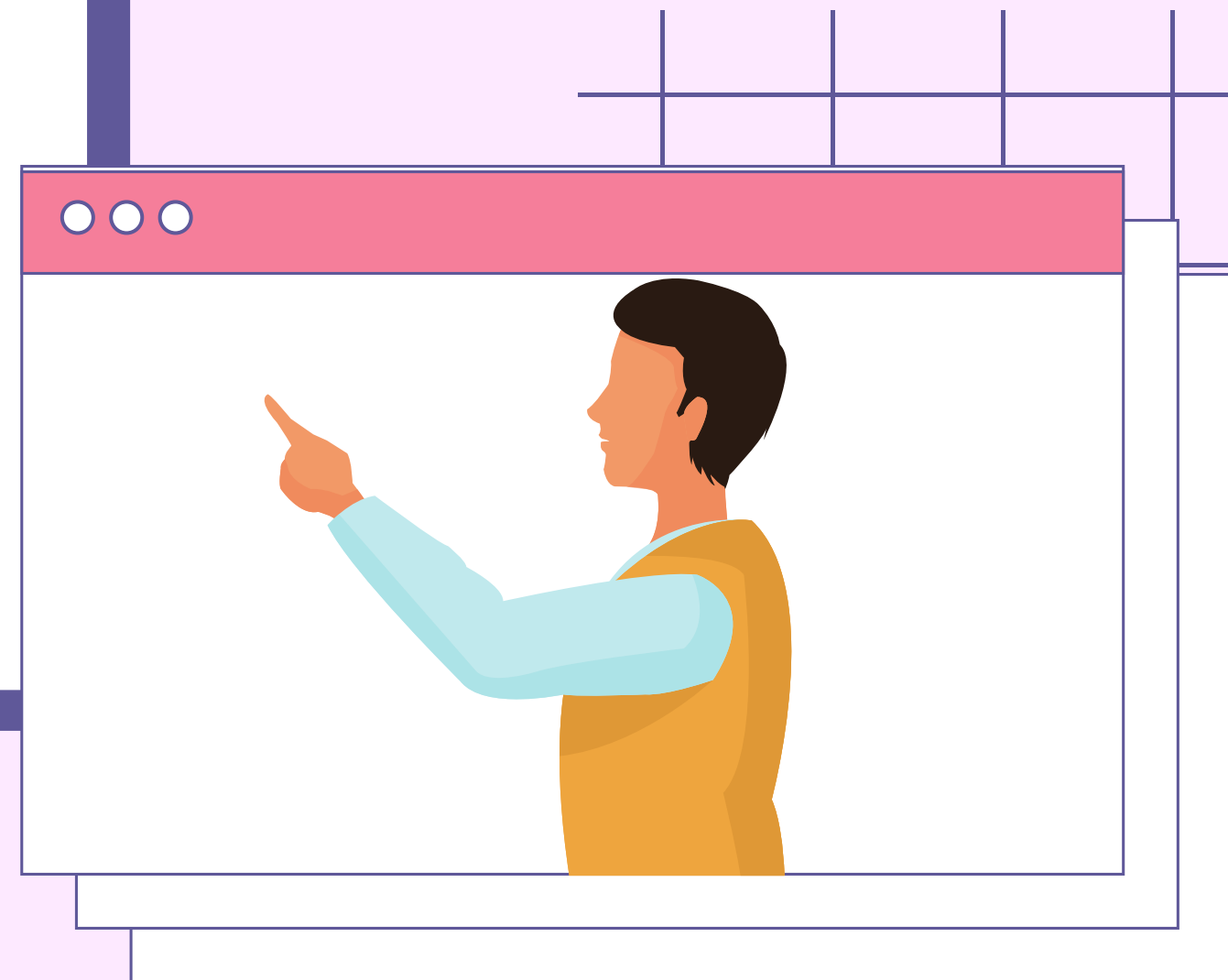


How to Use this App??



This Application is a complete Proctoring Solution that includes head tilt detection, People detection, Application change, Tab change, browser size and gaze detection. The tool is extremely simple to use and we just ask google form link to conduct the test. I have made this process extremely simple, and I am sure teachers would love it

Overview First




Steps For Teachers



Step No 1

1. First, go to `letsproctor.herokuapp.com` website.
2. Then click "Make Test" tab.
3. In the first field put the subject name and then google form link. After that put your email. We will be soon sending a mail.
4. You will get a unique id. This should be sent to the students as exam code which will be used by them during exam.



Make A Test

Chemistry

https://docs.google.com/forms/d/e/1FAIpQLSfo_GKbKshaGKzxP0vFht3HTpmUT-qxIV8YVr2RNgY78i9ing/viewform?usp=sf_mail

greatprofessortom@gmail.com

MAKE TEST

CREATE TEST

Reso Chemistry






All changes saved in Drive

Send

Total points: 2

Send form

☒ Collect emails

Send via     

Link

https://docs.google.com/forms/d/e/1FAIpQLSfo_GKbKshaGKzxP0vFht3HTpmUT-qxIV8YVr2RNgY78i9ing/viewform?usp=sf_mail

☐ Shorten URL

CancelCopy

Chemistry test

Lorem ipsum dolor sit amet, consectetur adipiscing elit. Curabitur quis sem odio. Sed commodo vestibulum leo, sit amet tempus odio consectetur in. Mauris dolor elit, dignissim mollis feugiat maximus, faucibus et eros. Pellentesque venenatis odio nec nunc hendrerit commodo.

Email *

Valid email

This form is collecting emails. [Change settings](#)

Name

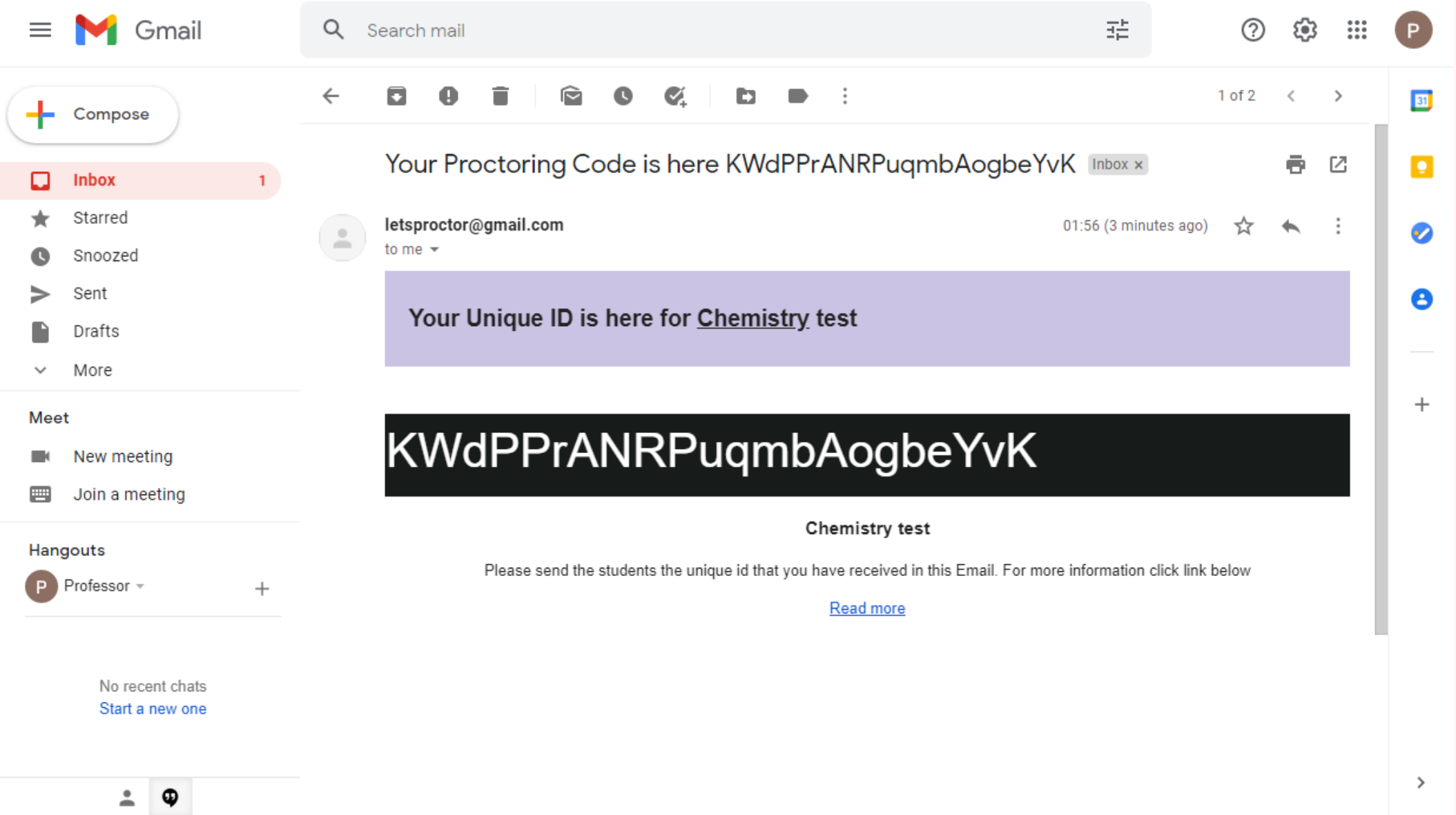
*


Test Created

This is what we got from you

Test Name: Chemistry
Google Form Link: https://docs.google.com/forms/d/e/1FAIpQLSfo_GKbKshaGKzxP0vFht3HTpmUT-qxIV8YVr2RNgY78i9ing/viewform?usp=sf_link
Email Id: greatprofessortom@gmail.com
Unique Id generated: KWdPPrANRPuqmbAogbeYvK

CHECK THE
MAIL






**SEND
UNIQUE
CODE
TO YOUR
STUDENTS**

KWdPPrANRPuqmbAogbeYvK

Steps For Students

Step No 2

1. Students too will visit `letsproctor.herokuapp.com` website.
2. Click the download button. And download the zip file
3. Unzip the file and run exe file
4. After that you will see a prompt asking name, Roll no, Email id and key for exam.
5. Now a edge browser will be opened.



Steps For Students



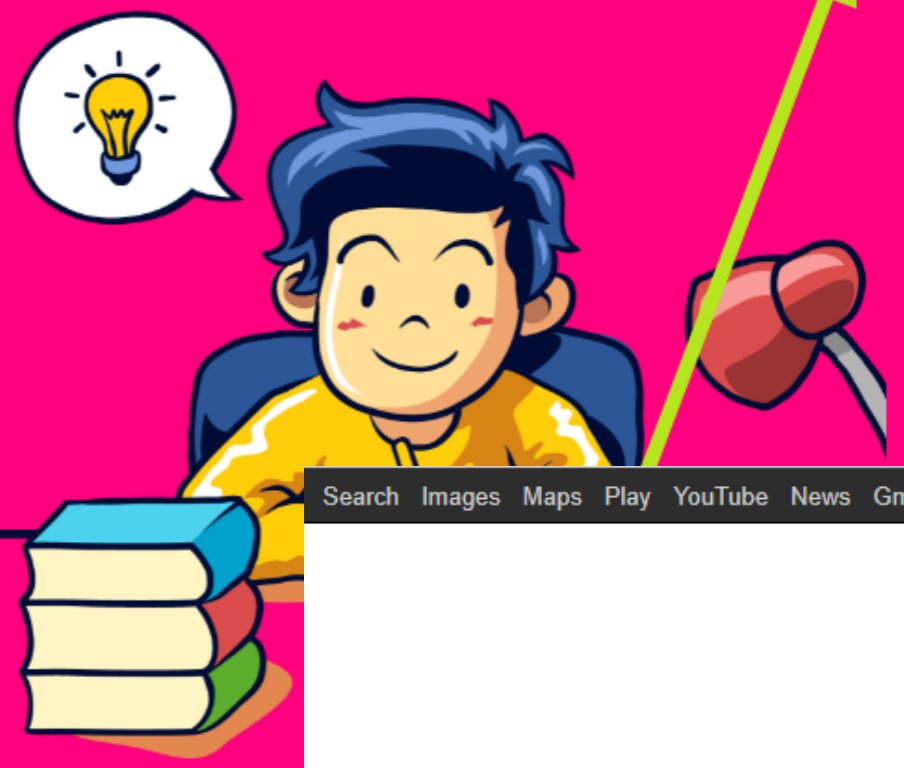
6. A small live video feed will be also opened
7. In web page put your email id and unique code. Make sure it's correct because according to that QR code will be generated
8. A exam page will be opened and you will find google form embedded in the frame. Now you can give exam
9. Make sure you don't change tabs, applications, tilt head etc as your every action will be monitored



What this App is about?

This Application is a complete solution for proctoring students during online exam. Online Education has many benefits but one disadvantage is that during exam its difficult to supervise students. So I made this app that is extremely simple to use even for people who are not well versed with technology. Also as we know that most of the teachers use Google form to conduct exam, that's why in this application too we will be asking user just a Google form link and rest all the things will be done by us.

Features in this application are as follows
Head Tilt Detection ✓
Number of People Detected ✓
Tab Change Detection ✓
Application Change Detection ✓
Browser Size Detection ✓

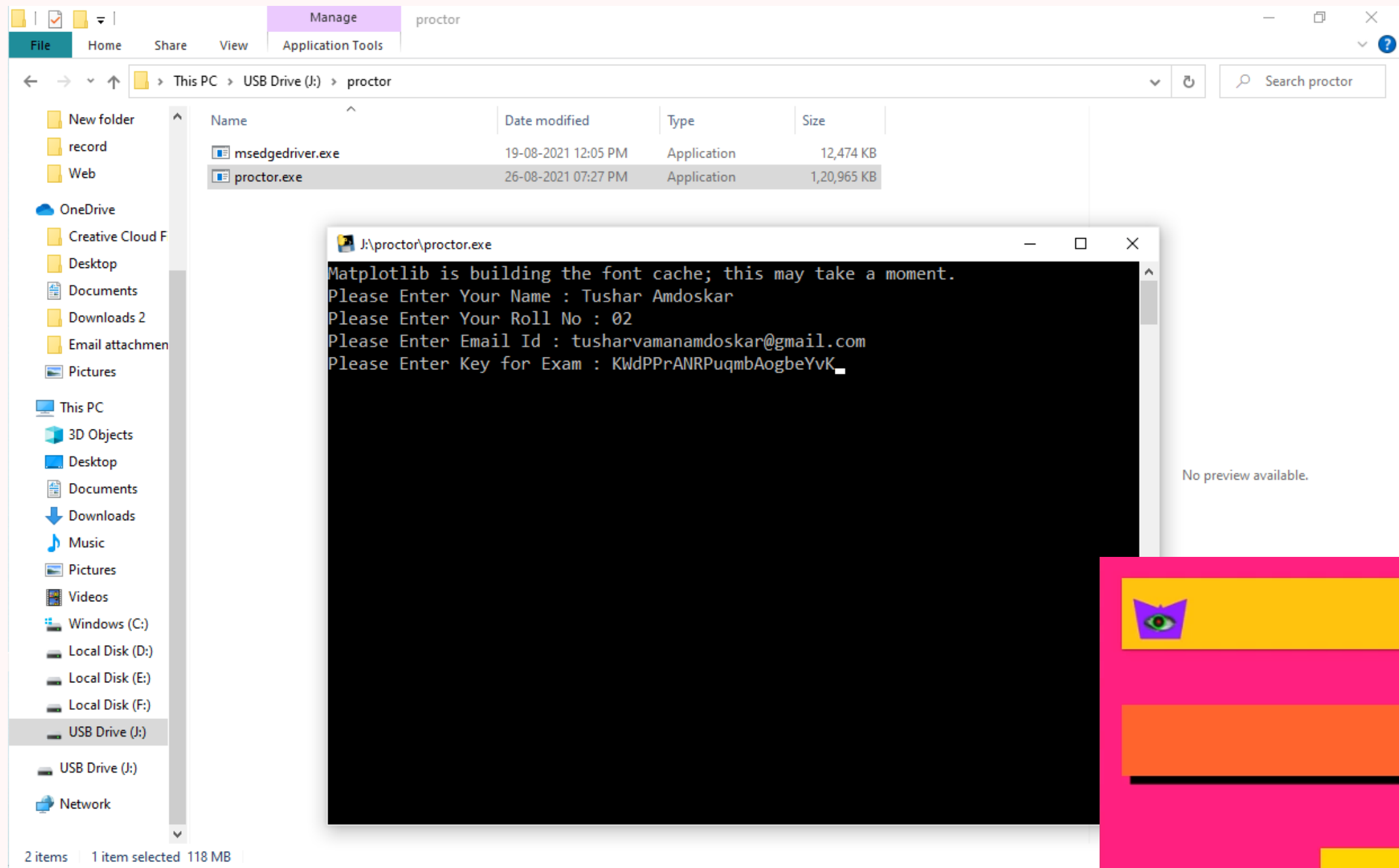


Google Drive can't scan this file for viruses.


[proctor.zip](#) (123M) is too large for Google to scan for viruses. Would you still like to download this file?

Download anyway

DOWNLOAD



WRITE DETAILS



Exam Form


Please Enter Your Email ID

Please Enter Exam Unique Code

I'M READY FOR EXAM

GIVE EXAM

Best Of Luck




Chemistry Test

Lorem ipsum dolor sit amet, consectetur adipiscing elit. Curabitur quis sem odio. Sed commodo vestibulum leo, sit amet tempus odio consectetur in. Mauris dolor elit, dignissim mollis feugiat maximus, faucibus et eros. Pellentesque venenatis odio nec nunc hendrerit commodo.


*Required

Email *



Check Results

1. To check the results go to `letsproctor.herokuapp.com/resultform` page
2. Put Student Email Id, Roll no and Paper Code
3. You Will get detailed table of probable violations made.



Proctoring Result

These are Violations Detected

Eye Position	Tilted Head	Multiple or no People	Tab Changed	Application Changed	Browser Size Reduced
23	7	3	0	2	19

Screenshots for manual check

Violation	Image
	Eyes not on screen

Face Tilts

Face Tilt Detected

Face Tilts

Eyes not on screen

Eyes not on screen

Eyes not on screen

Application Changed

Window Size Issue

THAT'S
ALL
FLOCKS

