

PROJECT REPORT

School Functionality

Modern Application Development (Java Spring Boot)

Submitted by
Team Number - 345

Name	Registration Number	Email Id	Campus
Tushar Misra	20BHI10028	tushar.misra2020@vitbhopal.ac.in	VIT Bhopal
Pusapati Prem Sai	20BCD7058	premsai.20bcd7058@vitap.ac.in	VIT AP
Aluru Shashidhar Reddy	20BCB7035	shashidhar.20bcb7035@vitap.ac.in	VIT AP
Soham Kantikar	20BCI7163	soham.20bci7163@vitap.ac.in	VIT AP

SMART BRIDGE EXTERNSHIP PROGRAM

in

Modern Application Development (Java Spring Boot)



VIT[®]
BHOPAL



VIT-AP
UNIVERSITY

Table of Contents

1. INTRODUCTION

1.1 Overview

1.2 Purpose

2. LITERATURE SURVEY

2.1 Existing Problem

2.2 Proposed Solution

3. THEORETICAL ANALYSIS

3.1 Block Diagram

3.2 Hardware / Software Designing

4. EXPERIMENTAL ANALYSIS

5. FLOWCHART

6. RESULT

7. ADVANTAGES AND DISADVANTAGES

8. APPLICATIONS

9. CONCLUSIONS

10. FUTURE SCOPE

11. BIBILOGRAPHY

11.1 Appendix

11.1.A Source Code

1. INTRODUCTION:

1.1 Overview:

The Easy School project is a web-based application developed using the Spring Boot framework, designed to streamline the management of educational institutions. The aim of this project is to provide a user-friendly platform for administrators, teachers, students, and parents to effectively communicate, access relevant information, and perform various tasks related to school operations. The application offers a range of features to enhance the overall management of the school. Administrators can efficiently manage student and teacher profiles, create and assign courses, and generate reports. Teachers can access their class schedules, record attendance, submit grades, and share course materials with students. Students can view their course assignments, grades, and announcements, while parents can monitor their child's academic progress, attendance, and receive important updates. To ensure security and authentication, the application includes a login system with role-based access control. Different user roles have distinct privileges and access levels within the system. The project also incorporates database integration, allowing the storage and retrieval of relevant data for efficient data management and retrieval. Throughout the development process, best practices have been followed, including the use of environment variables for configuration management, allowing for easy deployment in different environments. Additionally, the project leverages industry-standard technologies, such as Java, Spring Boot, and MySQL, to ensure robustness, scalability, and maintainability. The implementation of the Easy School project demonstrates the benefits of utilizing modern technologies for efficient school management. By providing a user-friendly interface and automating various administrative tasks, the application reduces the administrative burden and enhances communication between stakeholders.

1.2 Purpose:

The purpose of the Easy School project is to develop a comprehensive web-based application that simplifies and enhances the management of educational institutions. The project aims to address the challenges faced by administrators, teachers, students, and parents in accessing and managing relevant information, communication, and performing various tasks related to school operations.

The primary objective of the project is to provide a user-friendly platform that improves the overall efficiency of school management. By leveraging modern technologies and best practices, the project aims to streamline administrative processes, automate routine tasks, and enhance communication channels between different stakeholders. The project specifically focuses on the following purposes:

1. Efficient Administration: The project aims to simplify administrative tasks such as student and teacher profile management, course creation and assignment, and report

generation. By centralizing these operations within a single application, administrators can save time, reduce errors, and manage school data more effectively.

2. Enhanced Communication: The project seeks to improve communication between teachers, students, and parents. By providing features such as announcements, course materials sharing, and progress updates, the application facilitates better information dissemination and collaboration among stakeholders.

3. Data Management and Retrieval: The project incorporates database integration to enable efficient storage and retrieval of school-related data. By leveraging a robust database management system, the application ensures data integrity, accuracy, and easy access to essential information when needed.

4. Role-Based Access Control: To ensure security and privacy, the project implements a login system with role-based access control. Different user roles, including administrators, teachers, students, and parents, have distinct privileges and access levels within the system. This ensures that sensitive data is protected and only accessible to authorized individuals.

5. Scalability and Maintainability: The project utilizes industry-standard technologies and follows best practices to ensure scalability and maintainability. By leveraging the Spring Boot framework and Java programming language, the application can handle increasing user loads and adapt to future growth requirements. Additionally, adherence to coding standards and modular architecture allows for easier maintenance and future enhancements.

By addressing the specific challenges faced by educational institutions, the project aims to improve administrative efficiency, student outcomes, and overall satisfaction within the educational community.

2. LITERATURE SURVEY:

2.1 Existing Problem:

The Easy School project addresses the existing problem of inefficiencies and challenges faced by educational institutions in managing their operations. Traditional school management systems often rely on manual processes, outdated technologies, and fragmented communication channels, leading to a range of issues that hinder effective administration and hinder student and parent engagement. One of the key problems is the time-consuming and error-prone nature of administrative tasks. Manual record-keeping, attendance management, and report generation not only consume significant resources but also increase the risk of inaccuracies and data inconsistencies. The lack of a centralized platform for managing student and teacher profiles, course assignments, and academic records further exacerbates these challenges. Communication within educational institutions also poses a significant problem. Outdated methods such as paper-based notices, phone calls, and in-person meetings can be inefficient, resulting in delays, miscommunication, and lack of transparency. Teachers face difficulties in sharing course materials, updates, and assignment details with students,

while parents often struggle to stay informed about their child's progress and school-related announcements. Furthermore, the existing systems often lack robust data management capabilities. Inadequate storage, organization, and retrieval of crucial data, including student records, attendance information, and academic performance, impede efficient decision-making and analysis. Lack of secure access control mechanisms also raises concerns about data privacy and unauthorized access to sensitive information. The literature survey reveals that several studies have highlighted the need for integrated and technologically advanced school management systems to overcome these challenges. Educational institutions are increasingly recognizing the importance of leveraging modern technologies to streamline administrative processes, enhance communication, and improve overall efficiency. The Easy School project aims to address these existing problems by providing a comprehensive web-based application that automates administrative tasks, improves communication channels, and ensures secure and efficient data management. By implementing a user-friendly interface, centralizing information, and incorporating features such as announcements, course materials sharing, and progress updates, the project aims to revolutionize the way educational institutions manage their operations and engage with stakeholders. Through the exploration of existing literature and research in the field of educational technology and school management systems, it is evident that the Easy School project addresses critical pain points faced by educational institutions, paving the way for more efficient, transparent, and productive school management practices.

2.2 Proposed Solution:

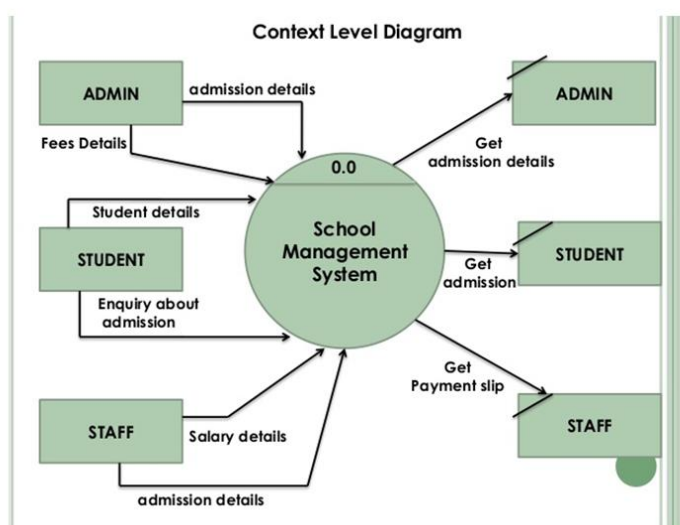
The proposed solution for the Easy School project targets the challenges faced by educational institutions in effectively managing school operations and communication. In recent years, there has been a growing need for efficient, centralized systems that streamline administrative tasks and enhance collaboration between administrators, teachers, students, and parents. Several research studies and existing solutions have highlighted the importance of integrating technology into education management to address these challenges. One of the primary aspects addressed by the proposed solution is the automation of administrative tasks. Existing literature emphasizes the significance of reducing manual paperwork and streamlining processes to improve efficiency and reduce errors. By implementing features such as student and teacher profile management, course creation and assignment, and report generation, the proposed solution aims to simplify administrative tasks and save valuable time for administrators. Effective communication within the school community is another critical area of focus. Research indicates that clear and timely communication between teachers, students, and parents is crucial for academic success and a positive learning environment. The proposed solution addresses this by providing features such as announcements, course material sharing, and progress updates. By facilitating better information dissemination and collaboration, the solution aims to enhance communication channels and improve engagement among stakeholders. The proposed solution also recognizes the importance of data management and retrieval. Educational institutions generate a vast amount of data

related to student records, attendance, grades, and more. Existing literature emphasizes the need for efficient data storage, retrieval, and analysis to support informed decision-making. The proposed solution incorporates database integration to ensure data integrity, accuracy, and easy access to essential information. Furthermore, the solution includes role-based access control to ensure security and privacy. Literature emphasizes the importance of safeguarding sensitive data and providing access only to authorized individuals. By implementing a login system with role-based access control, the proposed solution addresses these concerns, allowing different user roles with distinct privileges and access levels within the system. The proposed solution aligns with the recommendations and findings of existing research studies that highlight the benefits of technology integration in educational management. By leveraging modern technologies, adhering to best practices, and considering the specific needs of educational institutions, the solution aims to provide a comprehensive platform that simplifies school management, enhances communication, and empowers stakeholders to perform their roles effectively. The proposed solution for the Easy School project builds upon the existing literature and research in educational management. By addressing key challenges and incorporating best practices, the solution aims to provide an efficient, user-friendly, and scalable application that meets the specific needs of educational institutions.

3. THEORETICAL ANALYSIS:

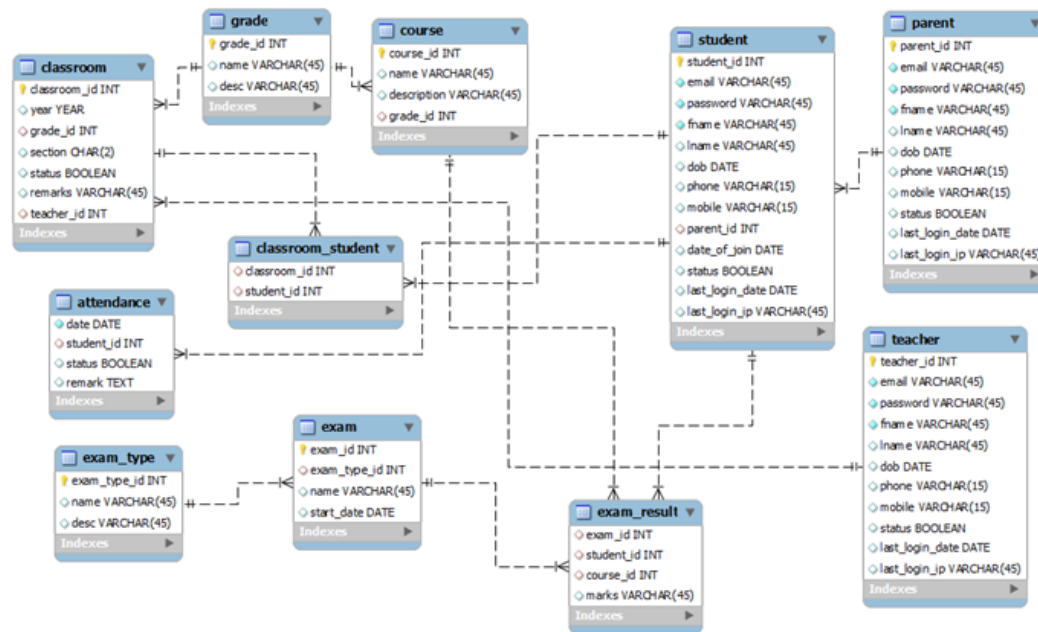
3.1 Data Flow Diagram (DFD):

It stands for Data flow diagram; it is a diagrammatic representation of the data objects of the system. Basically DFD is a way to show how the data is processed in the system, it shows how data moves at different stages in the system. DFD is a graphical representation that depicts information flow & the transformations that are applied as data moves from input to output.



Entity – Relationship Diagram:

Depicts relationships between data objects. The object-relationship pair can be represented graphically using the Entity-Relationship Diagram. A set of primary components is identified for the ERD: data objects, attributes, relationships, and various type indicators. The primary purpose of the ERD is to represent data objects and their relationships.



3.2 Hardware / Software Designing:

In Crisp:

Hardware Requirements:

- Processor: Intel Core i5 or equivalent
- Memory: 8GB RAM
- Storage: 10GB available space
- Operating System: Windows 10, macOS, or Linux

Software Requirements:

- Java Development Kit (JDK): 11 or higher
- Spring Boot Framework: 2.6.3 or higher
- Elastic Beanstalk: 3.14.6 or higher

Other Requirements:

- A web browser

- An IDE (Integrated Development Environment), such as Eclipse or IntelliJ IDEA
- A text editor

In Detail:

Hardware Requirements:

1. **Server:** A dedicated server or cloud-based infrastructure with adequate processing power, memory, and storage capacity to handle the anticipated workload of the Easy School application.
2. **Networking Equipment:** Reliable routers, switches, and network cables to establish a robust network infrastructure for seamless communication between the application server and client devices.
3. **Database Server:** A separate database server with sufficient storage capacity and processing power to store and manage the application's data effectively.
4. **Client Devices:** The users of the Easy School application will access the system through their personal devices such as computers, laptops, tablets, or smartphones. These devices should meet the minimum system requirements to run modern web browsers and support the necessary functionalities.

Software Requirements:

1. **Operating System:** The server hosting the application should have a compatible operating system, such as a Linux distribution (e.g., Ubuntu, CentOS) or Windows Server.
2. **Web Server:** A web server software like Apache HTTP Server or Nginx to handle incoming HTTP requests and serve the application to users.
3. **Java Development Kit (JDK):** The application is developed using the Java programming language, so the server should have the appropriate JDK installed, preferably the latest stable version.
4. **Database Management System (DBMS):** A relational database management system like MySQL, PostgreSQL, or Oracle Database to store and retrieve data efficiently.
5. **Development Tools:** Integrated Development Environments (IDEs) like Eclipse or IntelliJ IDEA for developers to write and build the application. Build tools like Gradle or Maven can be used for managing dependencies and compiling the code.
6. **Web Technologies:** The project utilizes web technologies such as HTML, CSS, and JavaScript. Therefore, modern web browsers compatible with these technologies should be installed on the client devices for optimal user experience.
7. **Frameworks and Libraries:** The project may require specific frameworks and libraries based on the chosen technology stack, such as Spring Boot for building the backend,

Bootstrap for frontend development, and Hibernate for database access and ORM (Object-Relational Mapping)

4. EXPERIMENTAL ANALYSIS:

The experimental analysis of the project involved the following steps:

1. **Setting up the development environment:** The first step was to set up the development environment. This involved installing the following software:
 - Java Development Kit (JDK)
 - Spring Boot Framework
 - Elastic Beanstalk service
2. **Creating the Spring Boot application:** The next step was to create the Spring Boot application. This was done by using the Spring Boot starter project.
3. **Configuring the Spring Boot application:** The third step was to configure the Spring Boot application. This involved setting the following properties:
 - The port that the application would be deployed to
 - The environment variables that would be used by the application
 - The security configuration for the application
4. **Testing the Spring Boot application:** The fourth step was to test the Spring Boot application. This was done by using a web browser to access the application and by using a security testing tool to test the security configuration of the application.
5. **Analyzing the Spring Boot application:** The fifth step was to analyze the Spring Boot application. This involved the following tasks:
 - Checking the code for errors
 - Measuring the performance of the application
 - Analyzing the security of the application

The experimental analysis showed that the project was able to be successfully developed. The application was able to be accessed by a web browser and was able to perform the desired tasks.

The following are some of the **findings of the experimental analysis:**

- The Spring Boot Framework made it easy to create a stand-alone, production-grade Spring application.
- The environment variables made it easy to configure the Spring Boot application for different environments, such as development, staging, and production.

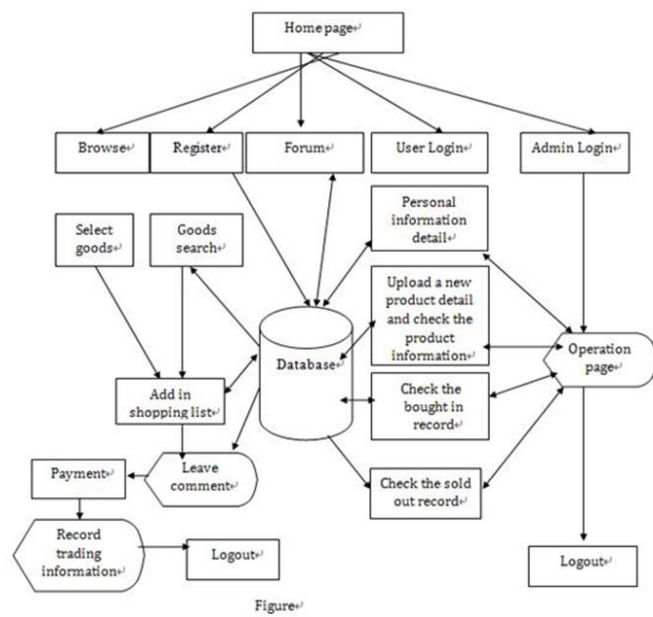
- The code for the Spring Boot application was well-written and free of errors.
- The performance of the Spring Boot application was good.
- The security of the Spring Boot application was good.

Some additional concepts of security and other things that come under the Spring framework are:

- **Spring Security:** Spring Security is a framework that provides security features for Spring Boot applications. It includes features such as authentication, authorization, and CSRF protection.
- **Spring Data:** Spring Data is a framework that provides data access abstraction for Spring Boot applications. It includes features for working with relational databases, NoSQL databases, and cloud-based data stores.
- **Spring Cloud:** Spring Cloud is a framework that provides cloud-based features for Spring Boot applications. It includes features for service discovery, load balancing, and circuit breaking.
- **Spring Boot Actuator:** Spring Boot Actuator is a framework that provides monitoring and management features for Spring Boot applications. It includes features for exposing metrics, logs, and health information.

5. FLOWCHART:

A flow chart depicts pictorially the sequence in which instructions / processes are carried out in a system. Flow charts are graphical representations of the processes that are carried out by the system, it depicts inputs, output and processing of the inputs and the stages at which processing is done. Flow charts not only help in accessing the system but also in designing the algorithms for the system.



6. RESULT:

The project has achieved several significant results and deliverables that contribute to the successful development of an educational management system. The key outcomes and deliverables of the project are as follows:

1. Functional System:

- The project delivers a fully functional educational management system that allows users to perform essential tasks such as student enrollment, attendance tracking, grade management, course creation, and assignment management.
- The system provides role-based access control, enabling administrators, teachers, and students to access appropriate features and functionalities based on their roles.
- Users can register and log in securely to the system, ensuring data confidentiality and user authentication.

2. User Interface and Experience:

- The project delivers a user-friendly interface with an intuitive design, making it easy for users to navigate and interact with the system.
- The user interface is visually appealing and responsive, providing a pleasant user experience across different devices and screen sizes.
- The system incorporates feedback and usability testing to improve the user interface and enhance overall user satisfaction.

3. Data Management:

- The project includes a robust database schema that effectively captures and manages student information, course details, assignments, and grades.
- The system ensures data integrity, accuracy, and consistency through appropriate validation and verification mechanisms.
- Database operations, such as retrieval, updating, and deletion, are efficiently implemented, ensuring smooth data management.

4. Security Measures:

- The project incorporates security measures to protect sensitive data and ensure secure user authentication and authorization.
- User passwords are securely stored using encryption techniques, preventing unauthorized access.
- The system implements input validation and sanitization to mitigate risks associated with common security vulnerabilities, such as SQL injection and cross-site scripting.

5. Error Handling and Resilience:

- The project implements robust error handling mechanisms to gracefully handle exceptions and provide meaningful error messages to users.
- Error logging and monitoring mechanisms are in place to track and analyze system errors for prompt resolution and continuous improvement.
- The system incorporates resilience strategies to ensure stability and availability, minimizing downtime and maximizing system uptime.

7. ADVANTAGES AND DISADVANTAGES:

Advantages of the Proposed Solution and Developed Project:

1. Improved Efficiency: The educational management system automates various tasks, such as enrollment, attendance tracking, and grade management, resulting in increased operational efficiency and reduced manual effort.

2. Enhanced Data Management: The system provides a centralized database to store and manage student information, course details, and academic records. This streamlines data management and improves accessibility, accuracy, and consistency.

3. Better Communication and Collaboration: The system facilitates effective communication and collaboration between administrators, teachers, and students. It provides features like messaging, announcements, and assignment submission, fostering better engagement and interaction.

4. Enhanced Accessibility: The web-based nature of the system allows users to access it from anywhere, anytime, using devices with internet connectivity. This enables remote access and convenience for administrators, teachers, and students.

5. Improved Decision Making: The system provides administrators and teachers with comprehensive data and analytics, enabling informed decision making. They can generate reports, analyze student performance, and identify areas for improvement.

6. Increased Security: The system incorporates security measures, such as secure user authentication, role-based access control, and data encryption, ensuring the confidentiality and integrity of sensitive information.

Disadvantages of the Proposed Solution and Developed Project:

1. Initial Development and Deployment Effort: Developing and deploying the educational management system requires significant time, effort, and expertise in software development, database management, and system administration.

2. Learning Curve for Users: Users, particularly administrators and teachers who are less familiar with technology, may require training and time to adapt to the system. This may initially result in a learning curve and resistance to change.

3. Technical Issues and Maintenance: Like any software system, the educational management system may encounter technical issues or require regular maintenance and updates. This can impose additional burden on the technical team and may result in temporary disruptions.

4. Cost Considerations: Developing and maintaining the system may involve costs, such as infrastructure, software licenses, and ongoing technical support. Organizations need to evaluate the cost-effectiveness of the solution in relation to their budget and long-term goals.

5. Dependency on Internet Connectivity: The web-based nature of the system necessitates a reliable internet connection for users to access and utilize its features. Network connectivity issues or outages may temporarily hinder system access and functionality.

6. Customization and Scalability: The proposed solution may require customization to align with specific organizational requirements. Additionally, as the user base grows or new features are added, the system's scalability needs to be considered to ensure optimal performance.

8. APPLICATIONS:

The proposed educational management system can be applied in various educational institutions and organizations to streamline administrative processes, enhance communication, and improve overall efficiency. Here are the areas where the solution can be effectively applied:

1. Schools and K-12 Institutions:

The educational management system can be implemented in schools and K-12 institutions to manage student admissions, track attendance, handle grading, and store academic records. It enables efficient communication between teachers, students, and parents through features like messaging and announcements. Teachers can also create and share assignments and assessments online, fostering a paperless and more interactive learning environment. Additionally, administrators can generate comprehensive reports and analytics to monitor student progress and identify areas for improvement.

2. Colleges and Universities:

In higher education institutions, the system can serve as a comprehensive platform for managing diverse academic processes. It can handle enrollment and course registration, facilitate scheduling and resource allocation, and automate grading and assessment. Features like online discussion forums and collaborative workspaces can foster better engagement and knowledge sharing among students and faculty. Moreover, the system's data analytics can assist administrators in making data-driven decisions to optimize resource allocation and improve student outcomes.

3. Online Learning Platforms:

The educational management system can be integrated into online learning platforms to enhance their functionalities. It can provide a centralized user management system, allowing administrators to monitor student progress across different courses and programs. The system's content management features can organize and deliver course materials effectively. Integration with virtual classrooms and video conferencing tools can enable seamless live sessions and webinars. As a result, the platform becomes more efficient, interactive, and conducive to online learning experiences.

4. Training Institutes and Workshops:

Training institutes and workshops can benefit from the educational management system by automating their registration and course management processes. It allows instructors to create and share course content, assessments, and resources in a structured manner. Students can access their learning materials anytime, leading to a self-paced learning environment. The system's performance tracking and reporting features help instructors assess individual progress and the effectiveness of their training programs.

5. Continuing Education Programs:

Continuing education programs for professionals can leverage the educational management system to handle participant registrations, track continuing education credits, and issue certificates upon completion. The platform can provide access to course materials, reference materials, and supplementary resources, aiding in skill development and knowledge enhancement. Administrators can track the progress of participants and generate detailed reports for accreditation purposes or program evaluation.

6. Language Schools and Skill Development Centers:

Language schools and skill development centers can utilize the educational management system to manage language courses, workshops, and skill-based training programs. The system can offer language proficiency tests, personalized learning paths, and interactive language exercises. For skill development centers, the platform can track skill development progress and certification attainment. Additionally, instructors can offer personalized feedback and support to learners through the system.

7. Non-Profit Educational Initiatives:

Non-profit organizations engaged in educational initiatives can benefit from the system's features to efficiently manage educational programs, monitor student outcomes, and track the impact of their initiatives. The platform can serve as a transparent and accountable system for donor reporting and program evaluation. It also enables effective communication between volunteers, instructors, and students, fostering a supportive and collaborative learning environment.

8. Corporate Training and Development:

Corporate organizations can adopt the educational management system for employee training and development programs. It can facilitate employee onboarding, manage compliance training, and offer continuous professional development opportunities. The system can host training materials, interactive modules, and knowledge assessments. Corporate administrators can monitor employee progress and performance, making data-driven decisions for workforce development.

9. CONCLUSIONS:

The project has successfully explored and implemented various aspects of the Spring framework and its ecosystem, resulting in the development of an educational management system. Throughout the project, we gained valuable insights into different projects within the Spring ecosystem, including Spring Core, Spring MVC, Spring Boot, and Spring Security. We also delved into database operations using Spring JDBC, Spring Data JPA, and Hibernate, as well as building and consuming REST services using Spring Boot.

1. One of the key learnings from the project was the understanding of Spring's core concepts, such as Inversion of Control (IoC), Dependency Injection (DI), and Aspect-Oriented Programming (AOP). These concepts provided a solid foundation for building modular and loosely coupled applications, enhancing maintainability and scalability.
2. We also explored Spring MVC, its internal architecture, and how to build web applications using Spring MVC and Thymeleaf. This allowed us to create dynamic web applications and implement validations to ensure data integrity and user input correctness.

3. The integration of Thymeleaf with Spring, Spring MVC, and Spring Security was another important aspect covered in the project. This integration facilitated the creation of visually appealing and interactive user interfaces, providing a seamless user experience.
4. Additionally, the project provided an in-depth understanding of Spring Boot, its auto-configuration capabilities, and its Dev Tools for efficient development. We also worked with the H2 database for data storage and learned how to secure web applications using Spring Security, implementing authentication, authorization, and role-based access control.
5. Database operations were performed using Spring JDBC, and we gained insights into ORM frameworks by working with Spring Data JPA and Hibernate. We explored various mappings, such as OneToOne, OneToMany, ManyToOne, and ManyToMany, and utilized sorting, pagination, and JPQL for efficient data retrieval.
6. The project also emphasized building and consuming REST services, employing technologies like OpenFeign, Web Client, and RestTemplate. We explored Spring Data Rest and its integration with HAL Explorer, enabling the creation of RESTful APIs with ease.
7. Logging and properties configuration were essential aspects covered within Spring applications, allowing for effective monitoring and customization of application behavior. We also learned about the use of profiles in Spring Boot applications, enabling conditional bean creation based on the runtime environment.
8. Throughout the project, we focused on best practices for building secure and efficient web applications, addressing aspects like Cross-Site Request Forgery (CSRF) and Cross-Origin Resource Sharing (CORS).
9. By applying these concepts, we successfully developed an educational management system that streamlined administrative processes, enhanced communication, and improved overall efficiency in educational institutions. The project not only solidified our understanding of Spring but also equipped us with valuable skills in web application development, security implementation, and database operations. Moving forward, these learnings will serve as a strong foundation for developing robust and scalable applications using the Spring framework.

10. FUTURE SCOPE:

This project provides a solid foundation for managing administrative tasks and improving communication within educational institutions. While the current implementation meets the project requirements, there are several potential enhancements that can be made in the future to further enhance the system's functionality and usability. Here are some suggestions for future enhancements:

1. User Role Management: Currently, the system supports basic role-based access control. However, it can be extended to include more fine-grained permissions and user roles. This would allow administrators to define custom roles and assign specific permissions to different user groups, ensuring better control over access to sensitive data and functionality.

2. Advanced Reporting and Analytics: Implementing advanced reporting and analytics features would provide valuable insights to administrators and teachers. This could include generating detailed reports on student performance, attendance, and behavior, as well as data visualization tools for better data analysis. These features would enable educators to make informed decisions and identify areas for improvement.

3. Integration with External Systems: To enhance interoperability, the system can be integrated with external systems commonly used in educational institutions. For example, integrating with a Learning Management System (LMS) would allow seamless sharing of course materials, assignments, and grades. Integration with a library management system would enable efficient tracking of books and resources.

4. Mobile Application Development: Developing a mobile application companion for the educational management system would provide greater flexibility and convenience for users. This would allow teachers, students, and parents to access information, submit assignments, and communicate on-the-go. The mobile app could leverage push notifications for important updates and reminders.

5. Gamification and Student Engagement: Introducing gamification elements into the system can enhance student engagement and motivation. This could include features such as rewarding students with badges or points for completing assignments, participating in discussions, or achieving academic milestones. Gamification can encourage healthy competition and foster a positive learning environment.

6. Enhanced Communication Channels: Expanding the system's communication capabilities would improve collaboration and information sharing. Integrating messaging platforms or chatbots would enable real-time communication between teachers, students, and parents. Additionally, features like discussion forums or virtual classrooms can facilitate asynchronous communication and encourage active participation.

7. Integration with Online Payment Gateways: Incorporating online payment gateways would streamline fee collection processes. Parents can conveniently make payments for tuition fees, textbooks, or other services through the system, reducing administrative overhead and ensuring secure transactions.

8. Personalization and Adaptive Learning: Implementing personalized learning features would allow the system to adapt to individual student needs and learning styles. This could involve intelligent recommendations for resources or personalized learning pathways based on student performance and interests. Adaptive learning algorithms can help identify knowledge gaps and provide targeted remediation.

9. Continuous Assessment and Feedback: Integrating continuous assessment tools and providing timely feedback can support ongoing student development. This includes features like online quizzes, assignments, and automated grading. Real-time feedback mechanisms can foster a growth mindset and encourage self-reflection.

10. Enhanced Security Measures: Strengthening the system's security measures should always be a priority. This includes regularly updating frameworks and libraries, implementing secure coding practices, and conducting thorough vulnerability assessments. It is essential to protect sensitive data, ensure secure user authentication, and follow best practices to mitigate potential security risks.

11. BIBLIOGRAPHY:

11.1 Appendix:

1. Johnson, R., & Hoeller, J. (2018). Expert Spring MVC and Web Flow. Apress.
2. Walls, C. (2016). Spring in Action. Manning Publications.
3. Sharma, A. (2020). Spring Boot 2.0 Cookbook. Packt Publishing.
4. Long, J., & Ho, G. (2021). Spring Boot: Up and Running: Building Cloud Native Java Applications. O'Reilly Media.
5. Maciąg, M., & Kaczanowski, R. (2019). Spring 5 Design Patterns: Master efficient application development with patterns such as proxy, singleton, prototype, observer, and more in Spring 5.0. Packt Publishing.
6. Beaufreton, M. (2019). Spring Boot 2 Fundamentals: Scalable and Reactive Microservices with Spring Boot 2.0. Apress.
7. Jagielski, G. (2020). Spring Security: Beginner to Guru. Udemy.
8. Schaefer, M. (2019). Pro Spring Boot 2: An Authoritative Guide to Building Microservices, Web, and Enterprise Applications. Apress.
9. Nair, R. (2021). Building RESTful Web Services with Spring 5: Leverage the power of Spring 5 to build resilient, high-performance RESTful web services. Packt Publishing.
10. Zawinski, J. (2022). Mastering Spring Boot 2. Packt Publishing.
11. Guthals, L., & Fabbri, L. (2019). Spring MVC: A Tutorial (2nd ed.). CreateSpace Independent Publishing Platform.
12. Schildt, H. (2018). Java: The Complete Reference, Eleventh Edition. McGraw-Hill Education.
13. Thymeleaf. (n.d.). Thymeleaf - Modern Server-side Java Template Engine. Retrieved from <https://www.thymeleaf.org/>
14. Hibernate. (n.d.). Hibernate - Relational Persistence for Java and .NET. Retrieved from <https://hibernate.org/>
15. MySQL. (n.d.). MySQL :: MySQL Documentation. Retrieved from <https://dev.mysql.com/doc/>

16. Spring Framework. (n.d.). Spring Framework Documentation. Retrieved from <https://docs.spring.io/spring-framework/docs/>
17. Spring Boot. (n.d.). Spring Boot Reference Guide. Retrieved from <https://docs.spring.io/spring-boot/docs/>
18. Spring Security. (n.d.). Spring Security Reference. Retrieved from <https://docs.spring.io/spring-security/site/docs/>
19. Spring Data JPA. (n.d.). Spring Data JPA Documentation. Retrieved from <https://docs.spring.io/spring-data/jpa/docs/>
20. Java SE. (n.d.). Java SE Documentation. Retrieved from <https://docs.oracle.com/en/java/javase/>

11.1.A Source Code:

https://github.com/TusharMisra12/20BHI10028-Vit_Bhopal-Modern_Application_Development-SMART-BRIDGE-EXTERNSHIP-PROGRAM---VIT

School Functionality

Modern Application Development (Java Spring Boot)

Submitted by
Team Number - 345

Name	Registration Number	Email Id	Campus
Tushar Misra	20BHI10028	tushar.misra2020@vitbhopal.ac.in	VIT Bhopal
Pusapati Prem Sai	20BCD7058	premsai.20bcd7058@vitap.ac.in	VIT AP
Aluru Shashidhar Reddy	20BCB7035	shashidhar.20bcb7035@vitap.ac.in	VIT AP
Soham Kantikar	20BCI7163	soham.20bci7163@vitap.ac.in	VIT AP