

TOTAL SALES
\$1.20M

Avg Sales
141

NO OF ITEMS
8523

AVERAGE RATINGS
3.9

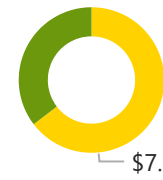
Total Sales

Avg Sales

No Of Items

Avg Ratings

Fat Content

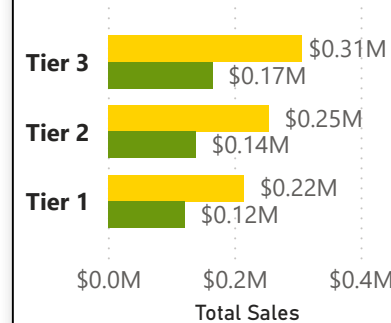


Item Fat...
● Low ...
● Reg...

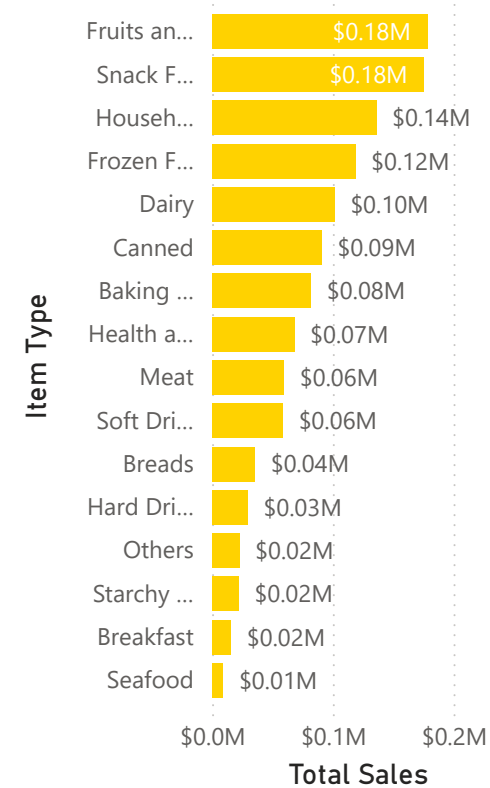
\$7... (...)

FAT BY OUTLIER

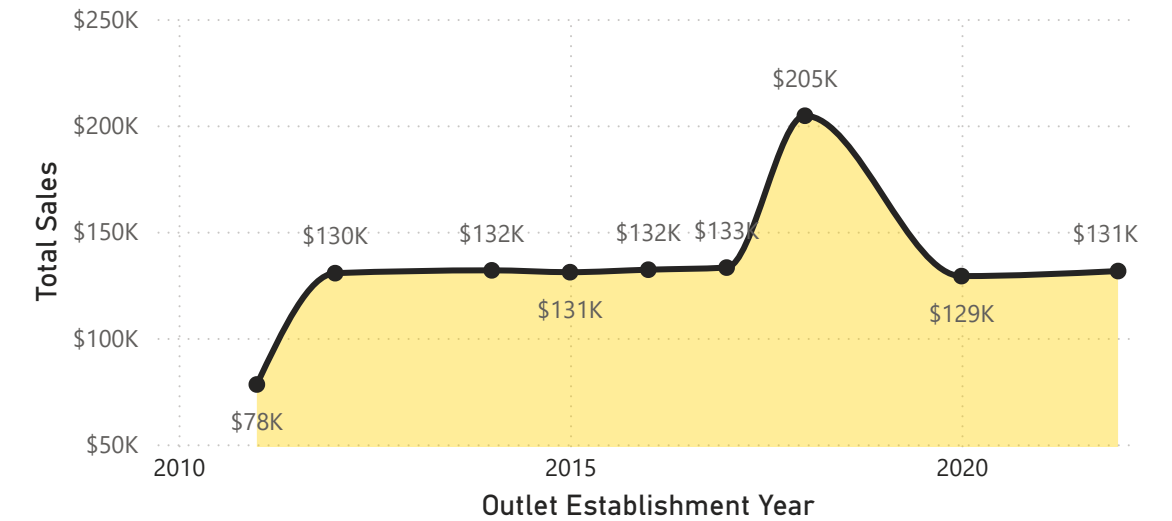
Item... ● Low Fat ● Regular



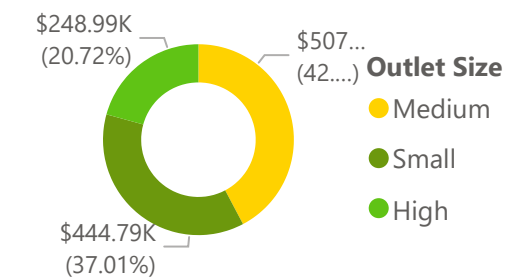
Total Sales by Item Type



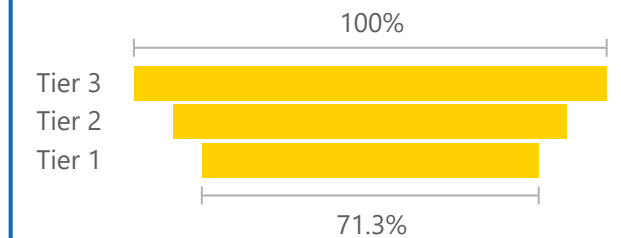
Outlet Establishment



Total Sales by Outlet Size



Outlet Location



Outlet Type	Total Sales	No Of Items	Avg Ratings	Avg Sales	Sum of Item \
Grocery Store	\$151,939.149	1083	3.93	140.29	
Supermarket Type1	\$787,549.8928	5577	3.92	141.21	
Supermarket Type2	\$131,477.7764	928	3.93	141.68	
Supermarket Type3	\$130,714.6746	935	3.91	139.80	
Total	\$1,201,681.4928	8523	3.92	140.99	