

 Auto recovery contains some recovered files that haven't been opened.

[View recovered files](#)



# Data Analytics Overview

**HR Analytics**

**Decomposition Tree**

**QNA**

## HR Analytics

Human Resources

Research &  
Development

Sales

Female

Male

259

Sum of EmployeeCount

55

Sum of AttritionCount

16.08%

Average of AttritionRatio

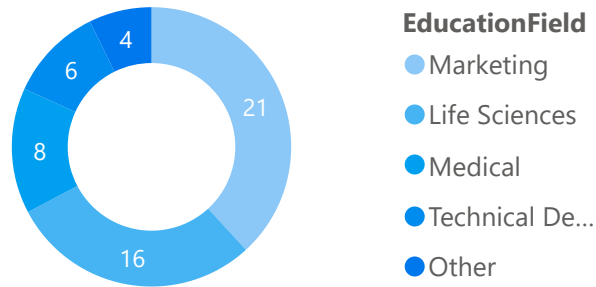
36

Average of Age

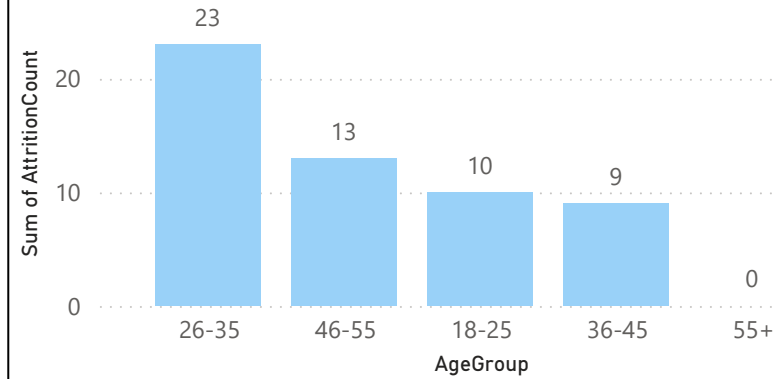
6.96K

Average of MonthlyInco...

Sum of AttritionCount by EducationField

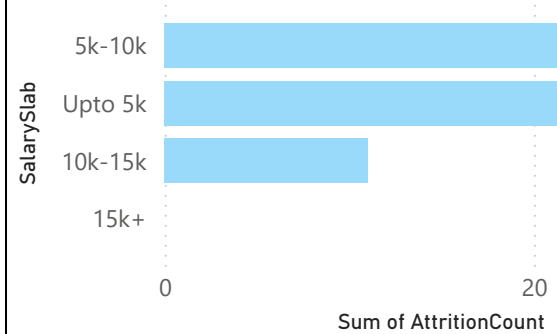


Sum of AttritionCount by AgeGroup

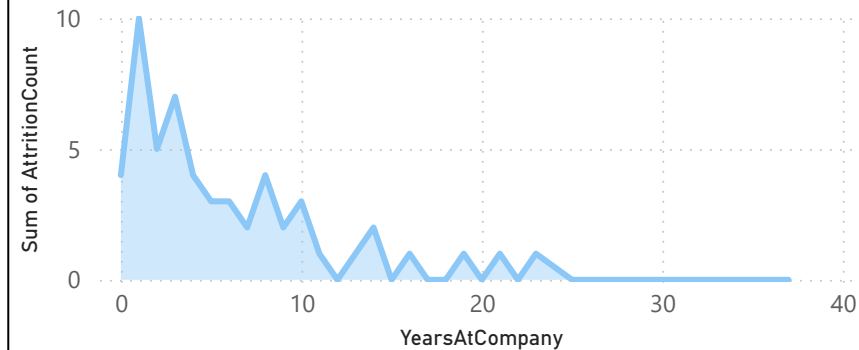


JobRole	1	2	3	4	Total
Manager	0	0	0	0	0
Sales Executive	11	5	11	11	38
Sales Representative	6	4	3	4	17
Total	17	9	14	15	55

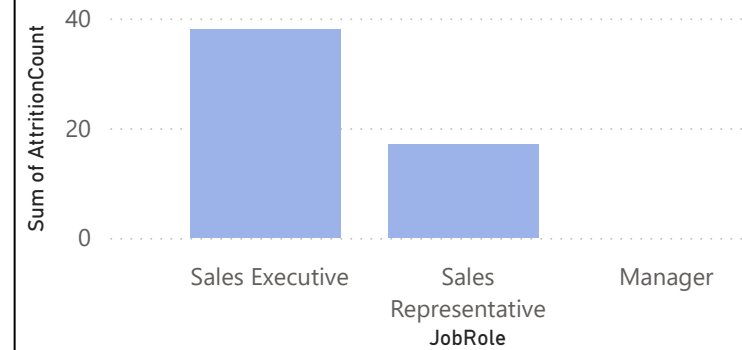
Sum of AttritionCount by SalarySlab



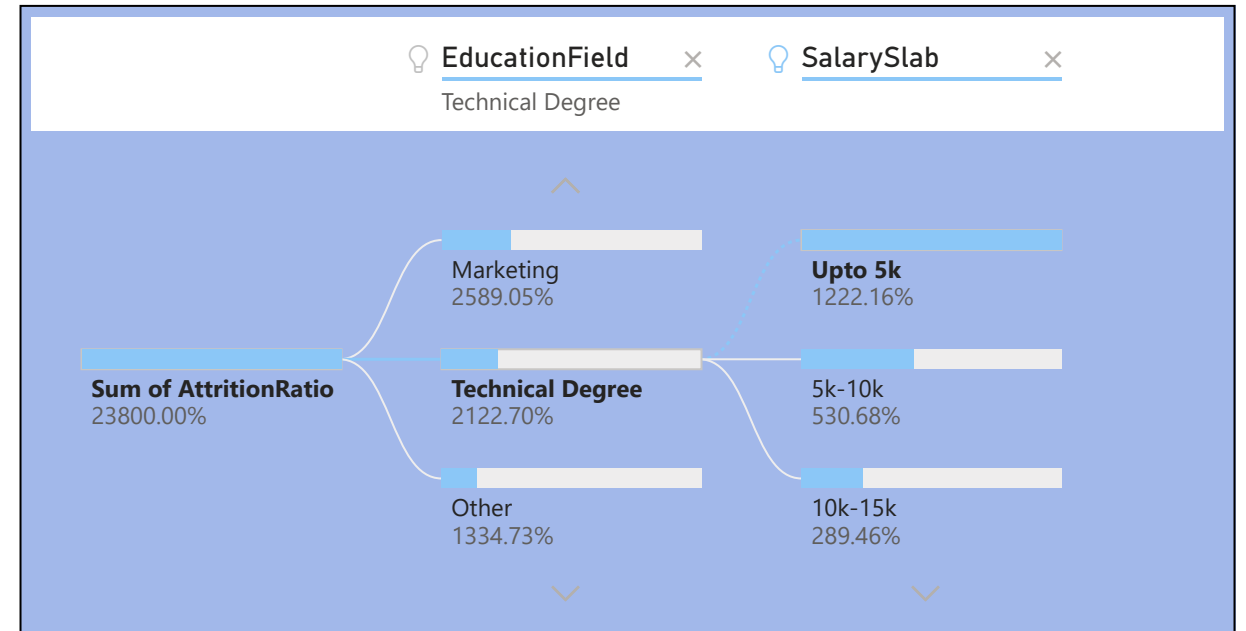
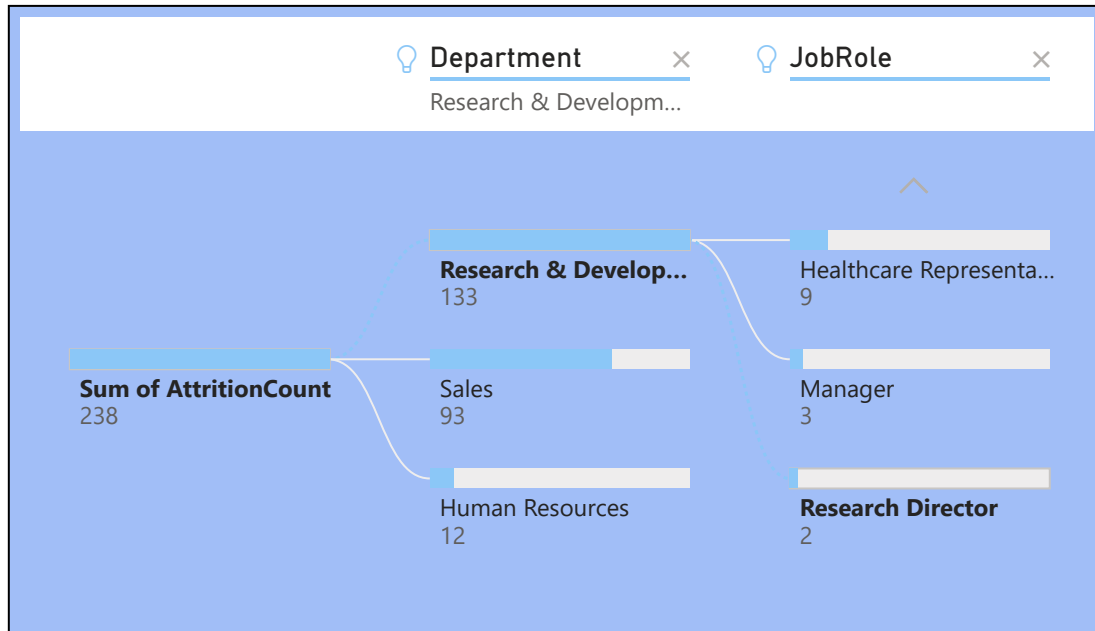
Sum of AttritionCount by YearsAtCompany



Sum of AttritionCount by JobRole



# Decomposition Tree



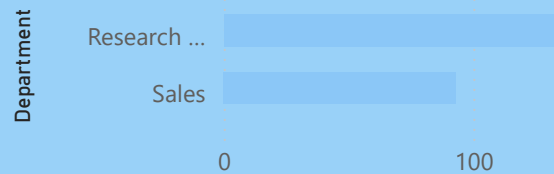
# QNA

average  
year in current role

4.23

Average of YearsInCurrentRole

attrition count department



compare education and  
attrition count

4308	238
Sum of Education	Sum of AttritionCou...

HR\_Analytics (1) sorted by  
daily rate

EmpID	Age	AgeGroup	Attrition	BusinessTrav
RM650	53	46-55	No	Travel_Rarely
RM015	28	26-35	Yes	Travel_Rarely
RM1111	35	26-35	Yes	Travel_Rarely
RM1438	39	36-45	No	Non-Travel
RM311	31	26-35	No	Travel_Rarely
RM885	40	36-45	No	Travel_Rarely
RM733	30	26-35	Yes	Travel_Frequently
RM083	55	46-55	No	Travel_Rarely
RM174	30	26-35	No	Non-Travel