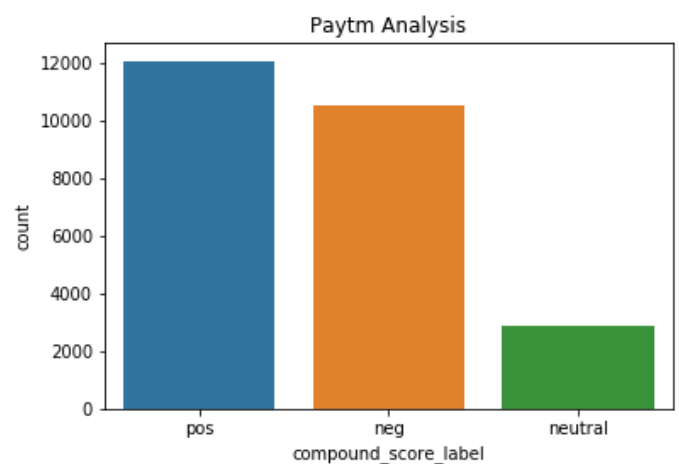
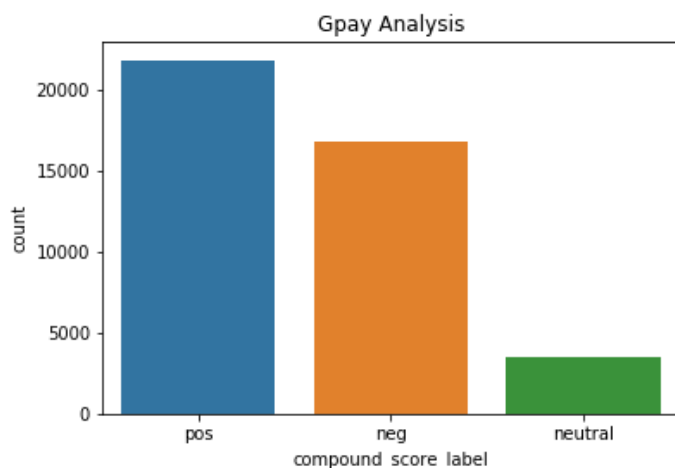
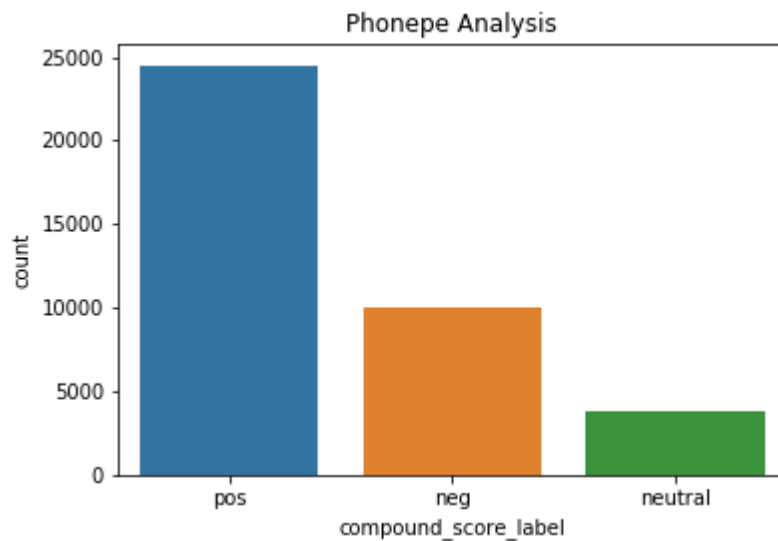
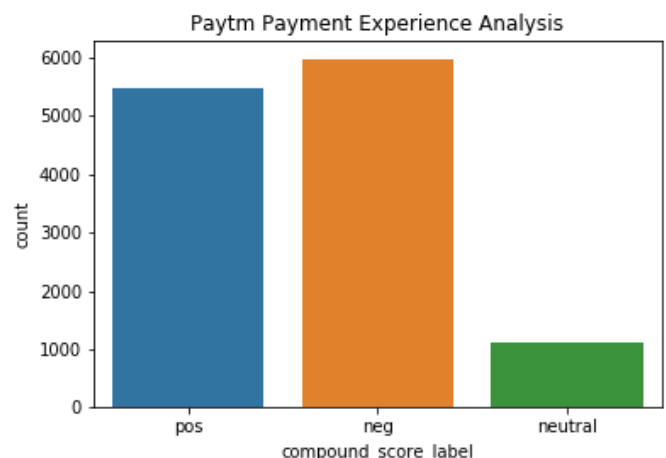
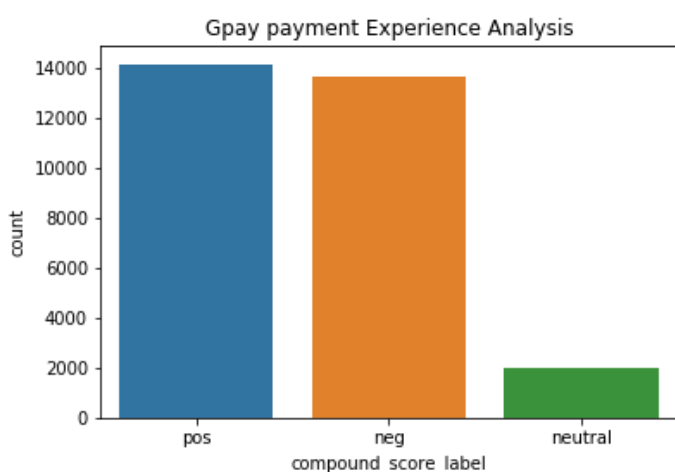
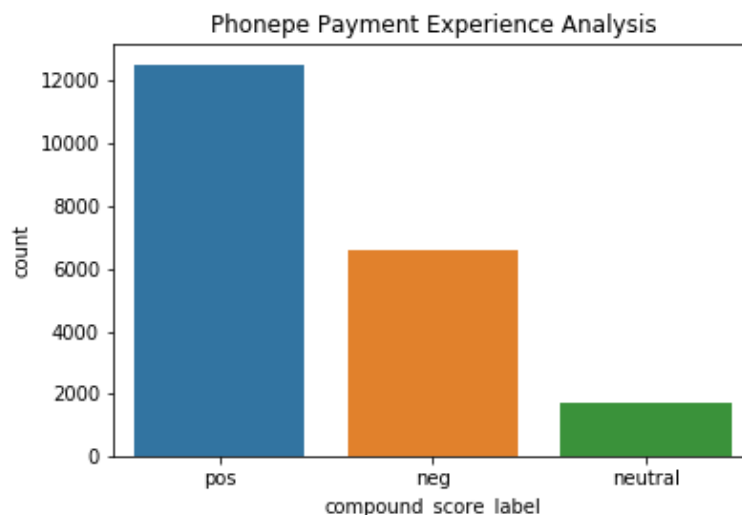


Comparison between Sentiment Analysis of PhonePe, Googlepay and Paytm user reviews



- In Phonepe, Total no of reviews is 38420. Among these reviews, 63.8% are positive, 26.1% are negative and 10.09% are Neutral.
- In Google Pay, Total no of reviews is 42252. Among these reviews, 51.73% are positive, 39.76% are negative and 8.4% are Neutral.
- In Paytm, Total no of reviews is 25530. Among these reviews, 48.54% are positive, 39.54% are negative and 11.89% are Neutral.

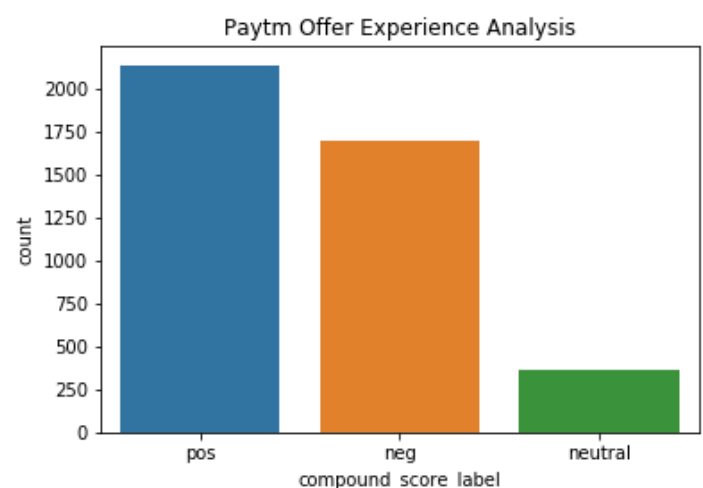
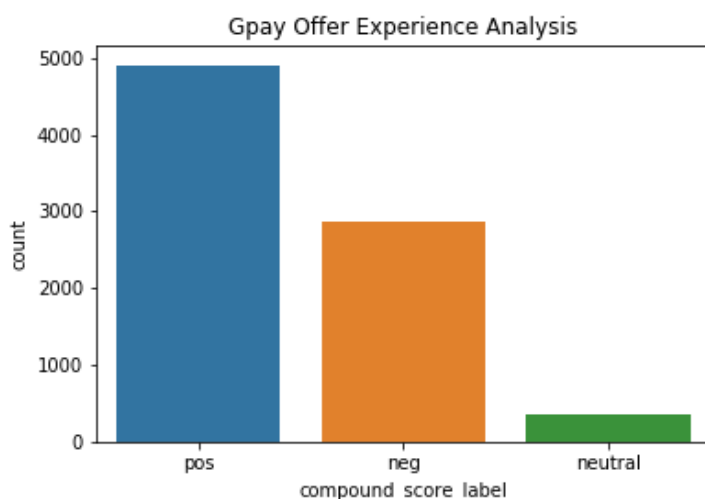
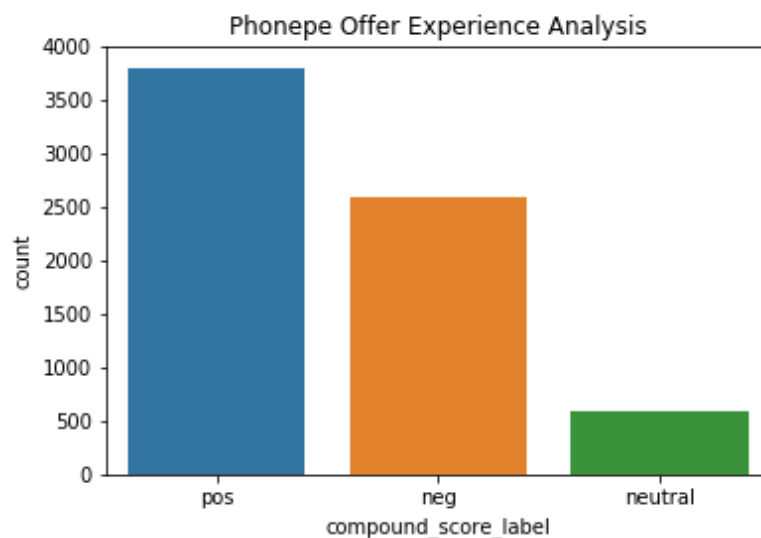
Comparison between Sentiment Analysis of PhonePe, Googlepay and Paytm user reviews based on Payment Experience.



This analysis is based on the reviews related to Payment Experience in different platform i.e. phonepe,gpay and paytm.

- In phonepe, there were 38420 reviews. Among those reviews, approximately 20860 reviews are related to payment experience by users. Again, among those reviews 60.1% are positive, 31.56% are negative and 8.32% are neutral.
- Similarly, In Google pay, there were 42252 reviews. Among those reviews, approximately 29880 reviews are related to payment experience by users. Again, among those reviews 47.41% are positive, 45.80% are negative and 6.78% are neutral.
- Similarly, In Paytm, there were 25530 reviews. Among those reviews, approximately 12590 reviews are related to payment experience by users. Again, among those reviews 47.52 % are positive, 43.60% are negative and 8.87% are neutral.

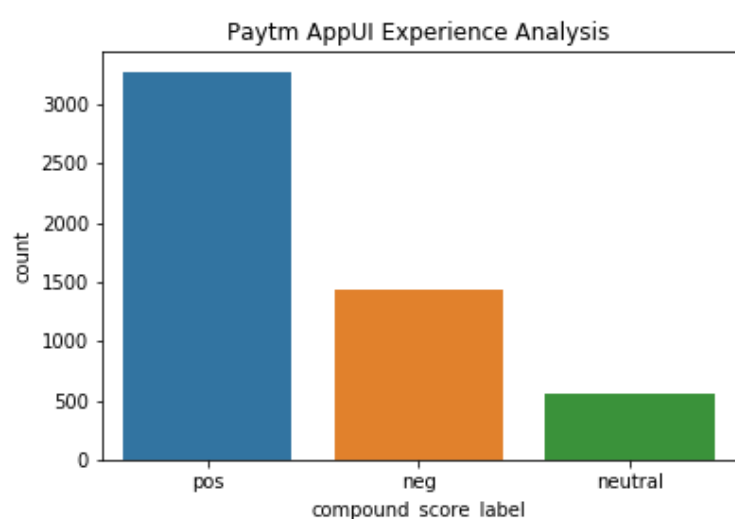
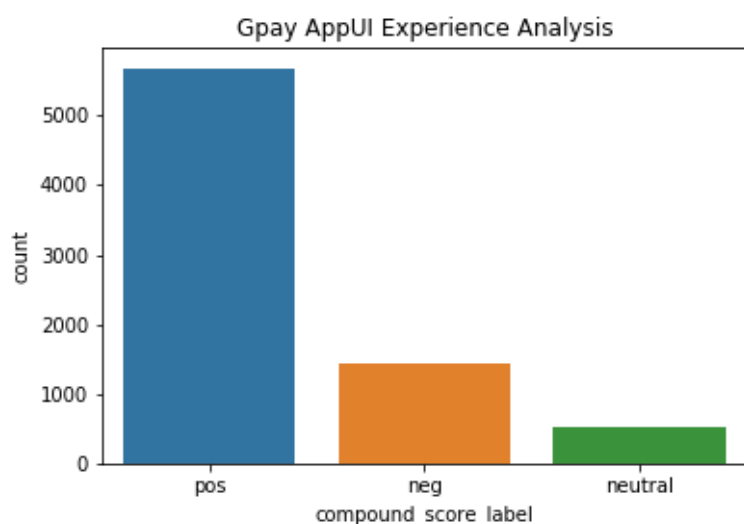
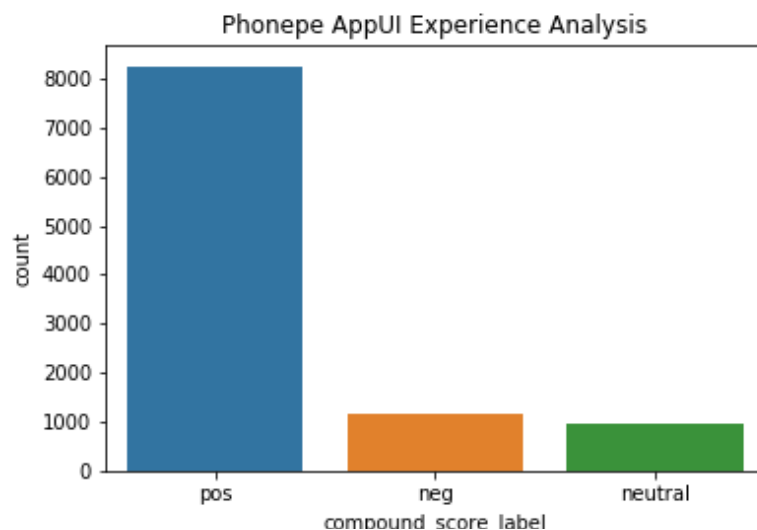
Comparison between Sentiment Analysis of PhonePe, Googlepay and Paytm user reviews based on Offer Experience.



This analysis is based on the reviews related to offer Experience in different platform i.e. phonepe,gpay and paytm.

- In phonepe, there were 38420 reviews. Among those reviews, approximately 6996 reviews are related to offer experience by users. Again, among those reviews 54.45% are positive, 37.03% are negative and 8.5% are neutral.
- Similarly, In Google pay, there were 42252 reviews. Among those reviews, approximately 8129 reviews are related to offer experience by users. Again, among those reviews 60.31% are positive, 35.34% are negative and 4.34% are neutral.
- Similarly, In Paytm, there were 25530 reviews. Among those reviews, approximately 4203 reviews are related to offer experience by users. Again, among those reviews 50.91 % are positive, 40.47% are negative and 8.61% are neutral.

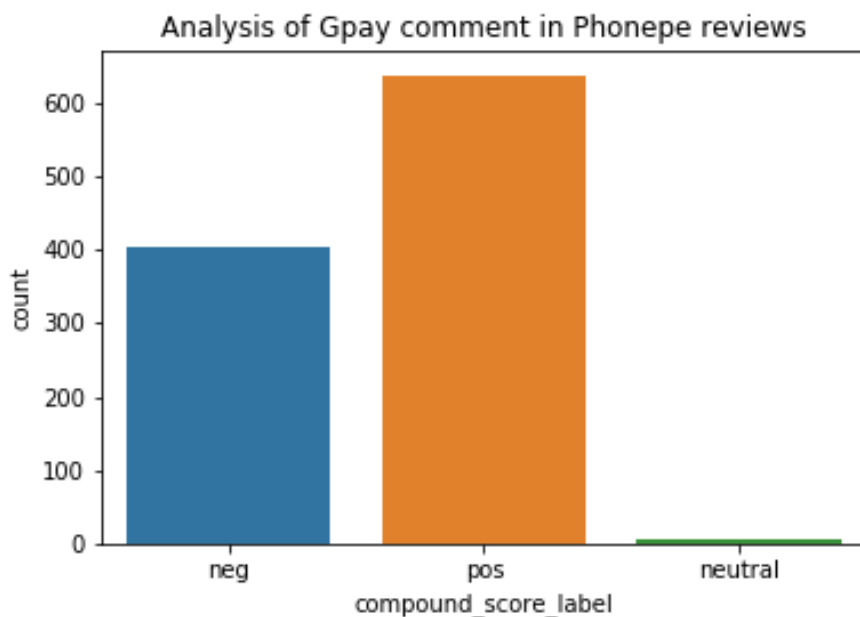
Comparison between Sentiment Analysis of PhonePe, Googlepay and Paytm user reviews based on AppUI Experience.



This analysis is based on the reviews related to AppUI Experience in different platform i.e. phonepe, gpay and paytm.

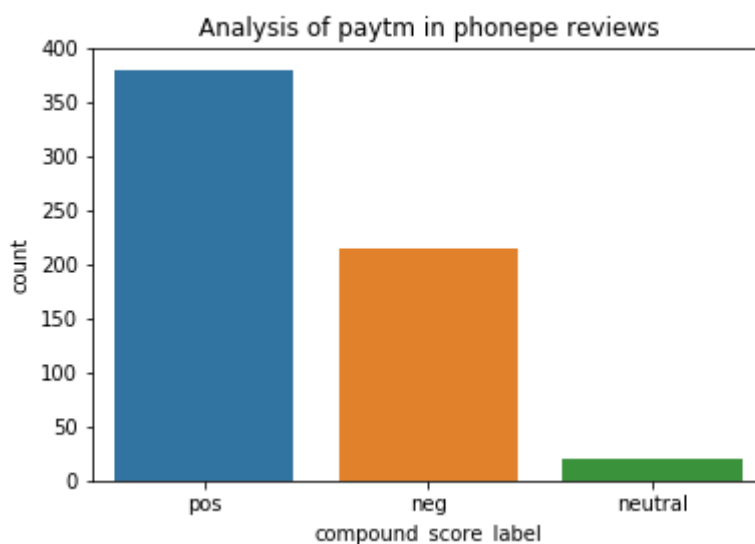
- In phonepe, there were 38420 reviews. Among those reviews, approximately 10395 reviews are related to AppUI by users. Again, among those reviews 79.31% are positive, 11.16% are negative and 9.52% are neutral.
- Similarly, In Google pay, there were 42252 reviews. Among those reviews, approximately 7639 reviews are related to AppUI experience by users. Again, among those reviews 74.21% are positive, 18.90% are negative and 6.88% are neutral.
- Similarly, In Paytm, there were 25530 reviews. Among those reviews, approximately 5264 reviews are related to AppUI experience by users. Again, among those reviews 62.21 % are positive, 27.1% are negative and 10.61% are neutral.

Sentiment Analysis of all the reviews in phonepe Dataset where google pay is mentioned.



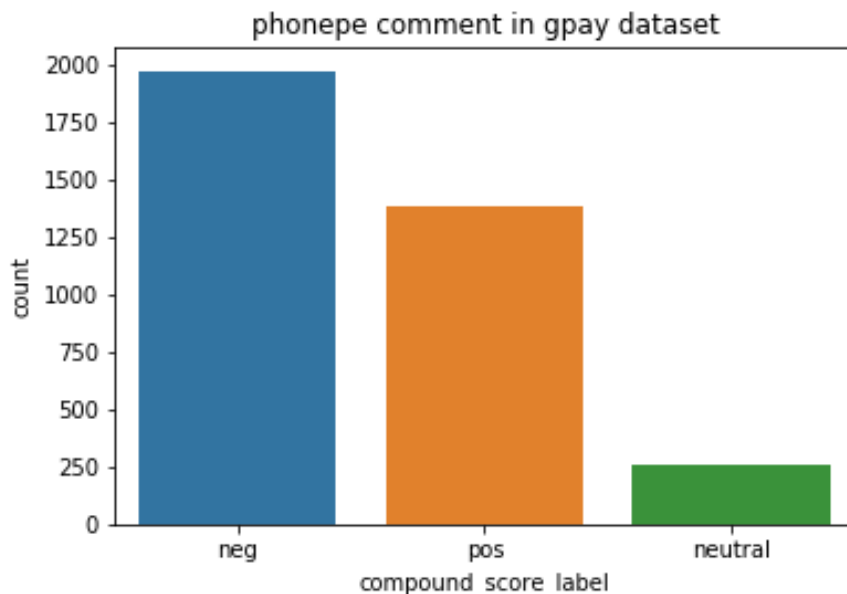
There were total 665 reviews of phonepe in which response for phonepe is positive against google pay . There were total 417 reviews of phonepe in which response for phonepe is negative against google pay.

Sentiment Analysis of all the reviews in phonepe Dataset where paytm is mentioned.



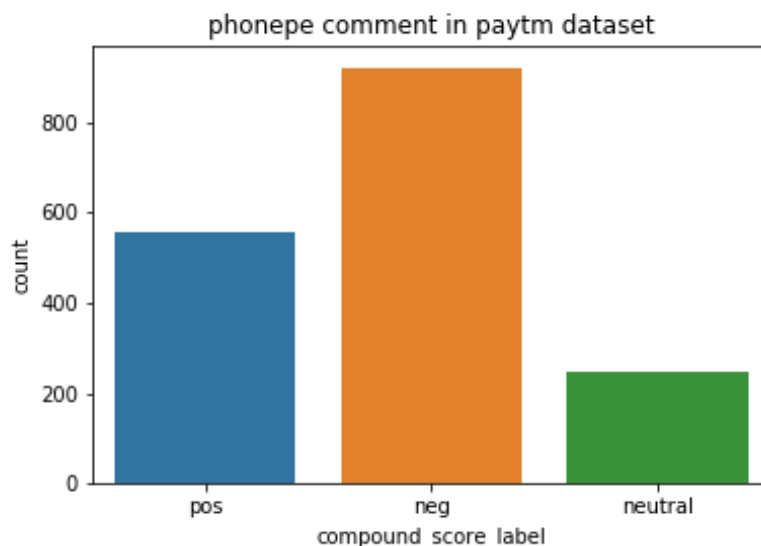
There were total 415 reviews of phonepe in which response for phonepe is positive against paytm. There were total 230 reviews of phonepe in which response for phonepe is negative against paytm. 84 reviews were neutral which was basically advertisement.

Sentiment Analysis of all the reviews in Google pay Dataset where phonepe is mentioned.



There were total 1974 reviews in Googlepay dataset where response for phonepe is positive against googlepay. Similarly, there were total 1381 reviews in googlepay dataset where response for phonepe is negative against googlepay. 259 reviews were neutral which was basically advertisement.

Sentiment Analysis of all the reviews in paytm Dataset where phonepe is mentioned.



There were total 921 reviews in paytm dataset where response for phonepe is positive. Similarly, There were total 555 reviews in paytm dataset where response for phonepe is negative. 246 reviews were neutral which was basically advertisement.

