

DOCUMENTATION FOR BUILDING A BLOG-APP ON FRONT DEVELOPMENT

Report on project

BY

T. VENKATA NANDA KISHORE

Regd No: 20FE1A04G1

Vignan's Lara Institute of Technology and Science

INTRODUCTION

The blog app is a web application that provides real-time blog posts. Based on products, Solutions, New technologies, New projects, and Management. The blog app is fully responsive. The blog is made using Java script, CSS, HTML, and Bootstraps. The central theme of the blog is to show new ideas and new innovations on one website.

Features Implemented:

- User-friendly navigation bar for easy access to different sections.
- Dynamic blog post display on the homepage.
- "Read More" buttons to expand individual blog posts.
- Interactive search section for readers to engage with authors.
- Responsive design ensuring optimal viewing on various devices.

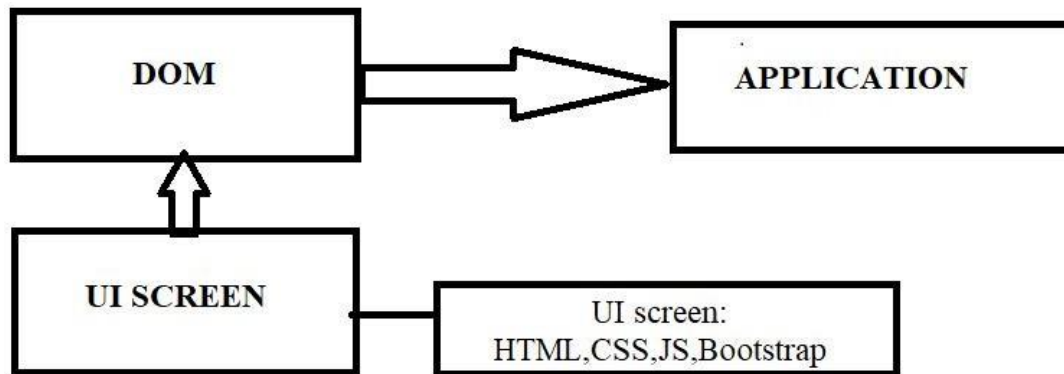
Details:

- Created the app's HTML structure with appropriate semantic tags.
- Styled the app using custom CSS in conjunction with Bootstrap classes.
- Utilized JavaScript to fetch and display blog content dynamically.
- Integrated a comments system using JavaScript for user engagement.

The scope of the project included creating a responsive and visually appealing user interface using HTML and CSS. Implementing dynamic content display for blog posts using Java Script. Utilizing the Bootstrap framework to enhance styling and responsiveness. Allowing users to interact with the app through features like reading, sharing, and commenting on blog posts.

This project report highlights the design process, implementation details, challenges encountered, and potential enhancements for the Blog App. By empowering users to share their perspectives and fostering connections among readers and content creators, the Blog App contributes to the digital landscape by serving as a bridge between information dissemination and interactive communication. The development of the Blog App represents a valuable contribution to the realm of online communication platforms, catering to both creators seeking a platform to express their thoughts and readers seeking valuable insights in a visually appealing and user-centric manner.

Technical Architecture:



Advantages of a BLOG Website:

A blog app offers a multitude of benefits and versatile uses, making it a valuable tool for both content creators and readers:

Content Sharing: Blog apps provide an accessible platform for individuals to share their thoughts, ideas, and expertise with a global audience.

Engagement: Users can interact through comments, likes, and shares, fostering engagement and building a community around shared interests.

Branding: For businesses, a blog app is a powerful branding tool, allowing them to showcase their industry knowledge and establish authority.

Information Dissemination: Blog apps enable the rapid dissemination of information, from news updates to educational content, contributing to informed decision-making.

Creativity: Content creators can experiment with different formats such as articles, videos, infographics, and more to express their creativity effectively.

Networking: Bloggers can connect with like-minded individuals, forming valuable relationships and collaborations within their field.

SEO Benefits: Consistent and relevant blog content can enhance search engine rankings, increasing visibility and driving organic traffic.

Monetization: Through affiliate marketing, sponsored posts, or selling digital products, bloggers can generate income from their content.

Learning Platform: Blog apps serve as educational resources, offering in-depth insights into various subjects and encouraging continuous learning.

Self-Expression: Individuals can use blogs to share personal experiences, stories, and perspectives, fostering self-expression and building a personal brand.

Journalism: Independent journalists can utilize blog apps to cover niche topics, offering diverse viewpoints and alternative news sources.

Thought Leadership: Professionals can position themselves as thought leaders by sharing industry insights, contributing to discussions, and shaping trends.

Community Building: Blog apps create a virtual space for users to connect over shared interests, building a sense of belonging.

Feedback and Improvement: Content creators receive feedback from readers, aiding in refining their content and honing their skills.

Advocacy: Blog apps can amplify advocacy efforts, raising awareness about social, environmental, or humanitarian issues.

Event Promotion: Organizations can use blogs to promote events, conferences, webinars, and workshops, attracting a relevant audience.

Personal Development: Writing for a blog app can enhance writing skills, critical thinking, and research abilities.

Archival Value: Blog content remains accessible over time, serving as a digital record of perspectives, trends, and historical events.

In essence, a blog app serves as a versatile platform that facilitates communication, creativity, education, and connection across a wide range of subjects and purposes

Evolution of Blog apps:

The evolution of blogging and blog websites/apps has been a fascinating journey that has transformed the way individuals, businesses, etc.

1. Early Text-Based Blogs (1990s):

Blogging traces its origins to the early 1990s when individuals started creating personal online diaries or journals. These were often manually updated with HTML code. Blogs at this stage were simple, text-based platforms with limited interactivity.

2. Rise of User-Friendly Platforms (Late 1990s - Early 2000s):

The late 1990s saw the emergence of user-friendly platforms like Live Journal and Blogger. These platforms simplified the process of creating and updating blogs, making them accessible to a broader audience. Users could now publish content without needing technical coding skills.

3. Introduction of CMS (Mid-2000s):

Content Management Systems (CMS) like Word Press gained popularity in the mid-2000s. These platforms provided more advanced tools for creating and managing blogs. They offered themes, plugins, and a user-friendly dashboard, allowing users to customize their blogs without extensive coding.

4. Blogging as a Professional Medium (Late 2000s - Early 2010s):

Blogging started transitioning from personal diaries to professional mediums. Businesses recognized the potential of blogs for content marketing and building an online presence. Blogs began to focus on niche topics, and bloggers aimed to establish themselves as experts in their fields.

5. Integration of Multimedia (2010s): With the advancement of internet speeds and technology, blogs evolved to incorporate multimedia elements. Images, videos, and infographics became integral to enhancing the visual appeal and engagement of blog posts.

6. Mobile Responsiveness (2010s - Present): As mobile devices became prevalent, the importance of responsive design grew. Blogs and blog

platforms adapted to different screen sizes, ensuring a seamless user experience across devices.

7. Emergence of Video Blogs (Vlogs) and Podcasts (2010s - Present):

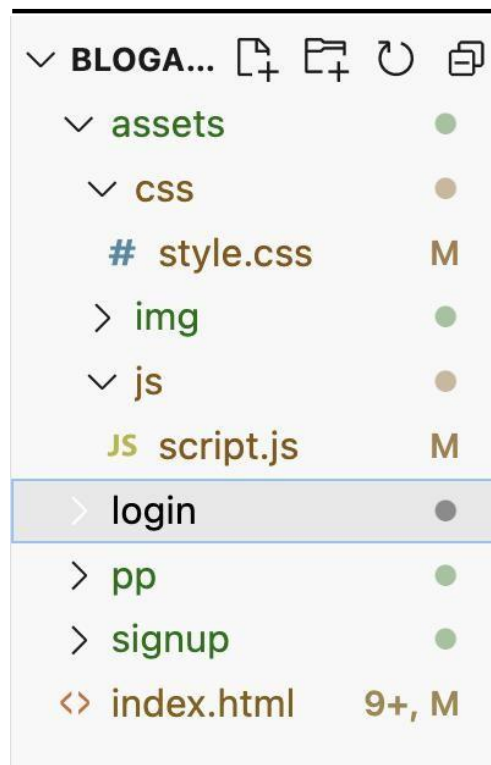
Video blogs (vlogs) and podcasts gained prominence as alternative mediums for content creation. Vlogs offer visual storytelling, while podcasts allow creators to share content through audio discussions.

8. Diversification and Integration (Present):

Today, blogs are more diverse than ever, covering topics ranging from personal experiences to academic research, lifestyle, technology, and more. Many websites and apps integrate blogs to enhance their content strategy and engage users effectively.

In summary, the evolution of blogging and blog websites/apps reflects the dynamic nature of digital communication. From humble text-based beginnings to multimedia-rich platforms and professional content creation.

Project Flow:

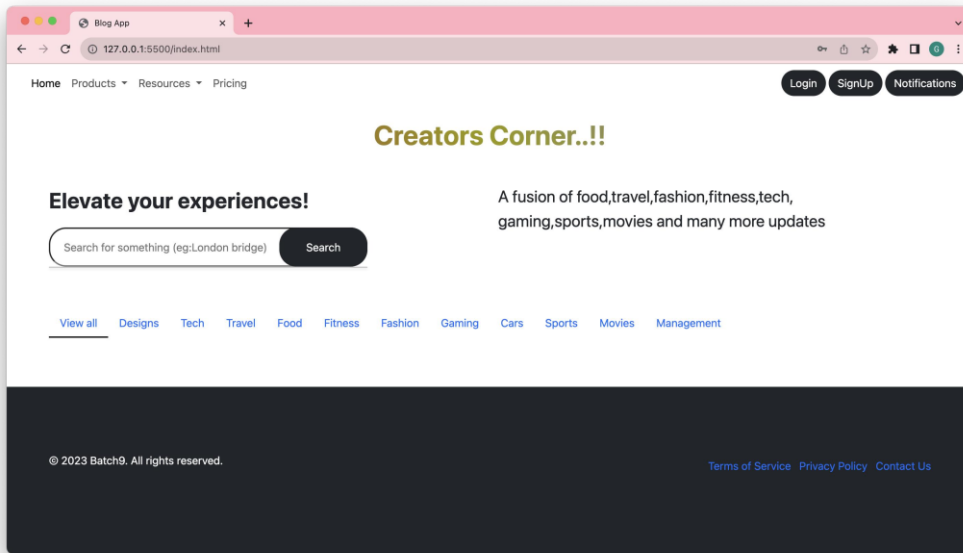


OBJECTIVE (OF PROJECT):

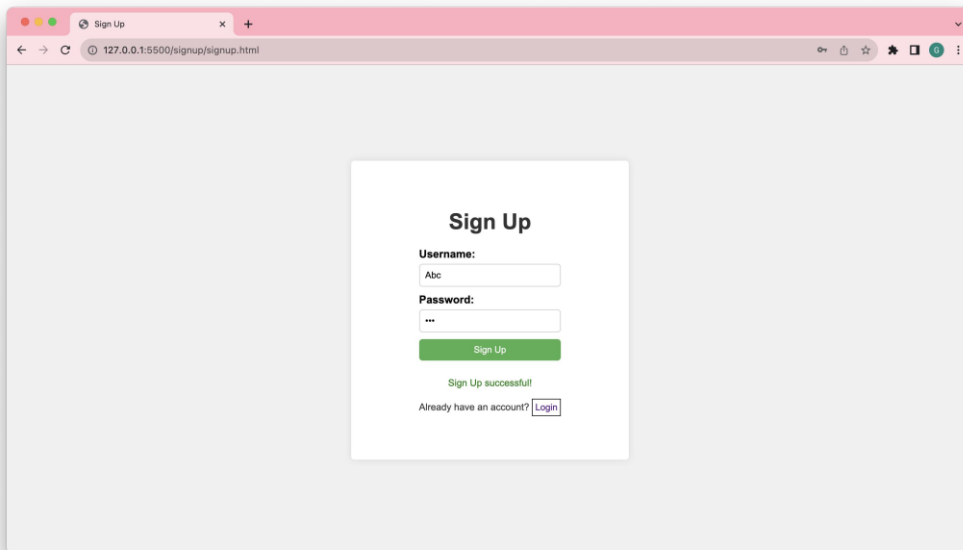
- Enable users to easily write, format, and publish their thoughts, ideas, stories, and expertise in the form of blog posts.
- Foster a sense of community by allowing readers to engage with blog posts through comments, likes, and shares, promoting meaningful interactions.
- Develop an intuitive and visually appealing user interface that makes it simple for users to navigate, discover, and interact with blog content.
- Implement user profiles and customization options to personalize the reading experience for users, enhancing their connection with the platform.
- Accessibility and Responsiveness: Ensure the app is accessible across different devices and screen sizes, providing a seamless experience for users using desktops, tablets, and smartphones.
- Content Discovery: Offer effective search and categorization tools to help users discover content that aligns with their interests and preferences.
- Provide a platform for content creators to showcase their expertise, creativity, and unique perspectives, contributing to an enriching content ecosystem.
- Professional Development: Allow content creators to enhance their writing skills, build an online portfolio, and potentially establish themselves as thought leaders in their respective fields.
- Monetization Opportunities: Create potential revenue streams for both the platform and content creators through advertising, sponsorships, affiliate marketing, or subscription models.
- Enhanced Communication: Facilitate open discussions, constructive feedback, and diverse viewpoints, fostering a vibrant and inclusive online community.
- By the end of this project, we will be able to: Create a user-friendly interface using HTML and CSS to display blog posts.

Project Final OUTPUT:

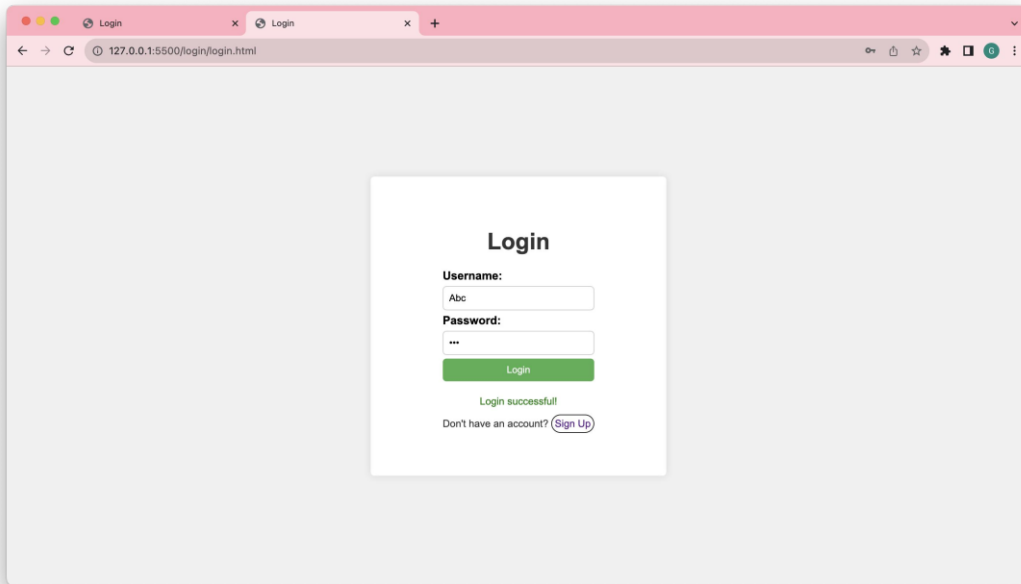
Home Page:



SignUp Page:



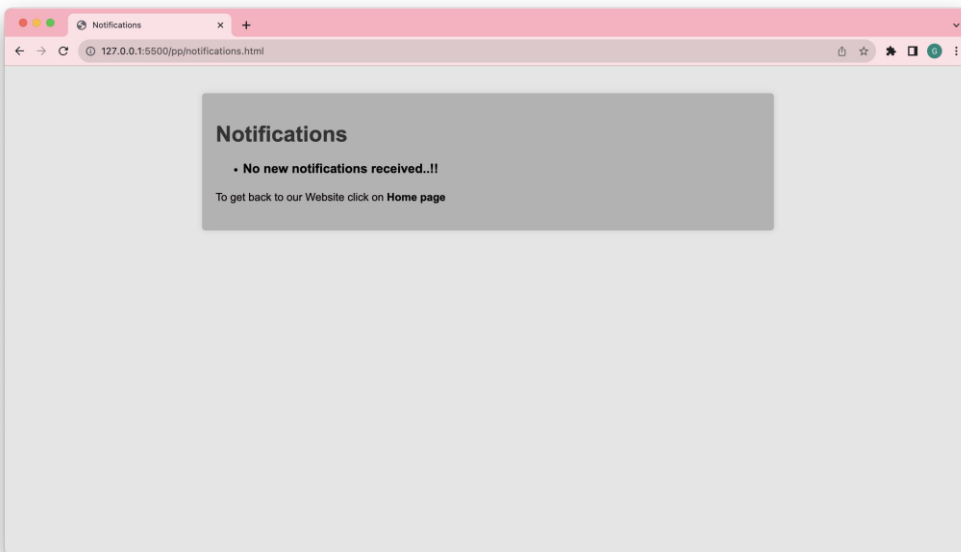
Login Page:



The screenshot shows a web browser window with two tabs, both labeled 'Login'. The address bar displays '127.0.0.1:5500/login/login.html'. The main content area features a white login form with the following elements:

- Login** (Section Header)
- Username:** Input field containing 'Abc'
- Password:** Input field containing '***'
- Login** (Green button)
- Login successfull!** (Text)
- Don't have an account?** (Text) followed by a **Sign Up** link in a rounded rectangle.

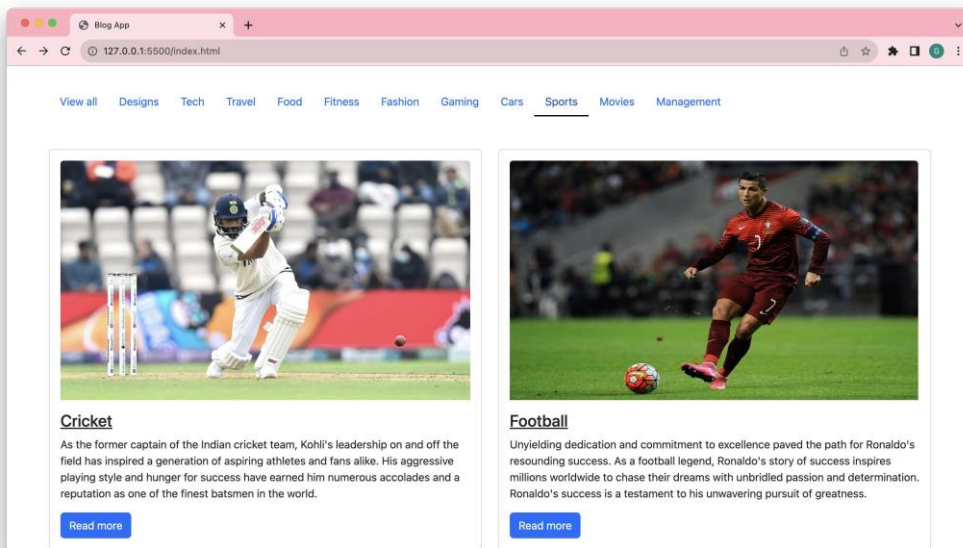
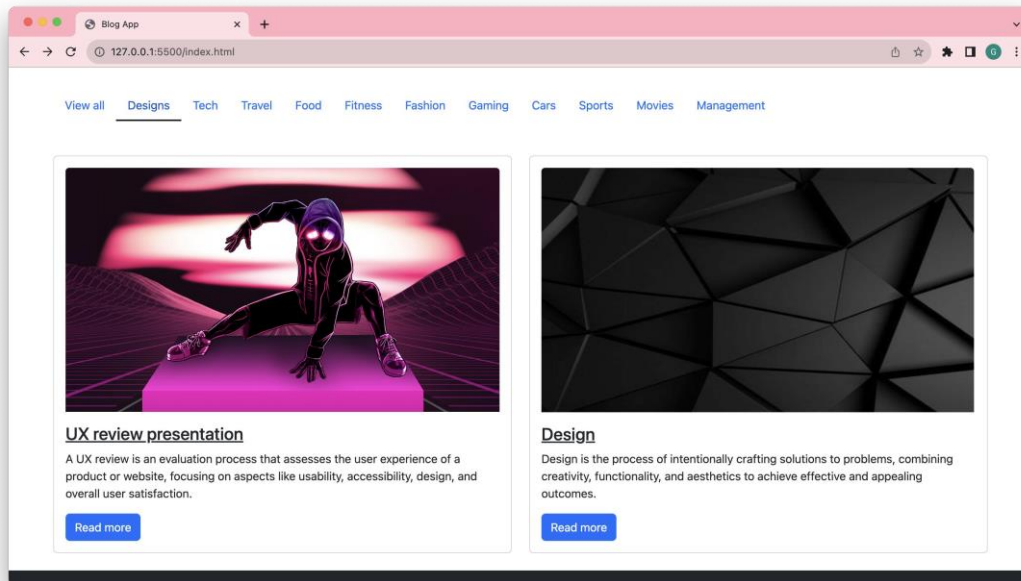
Notifications:



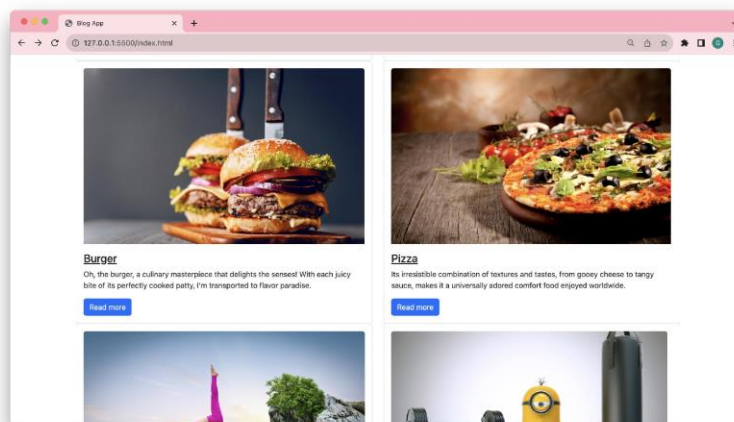
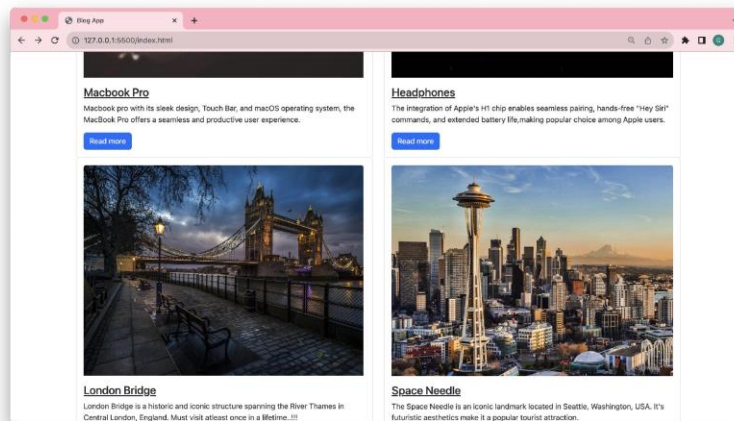
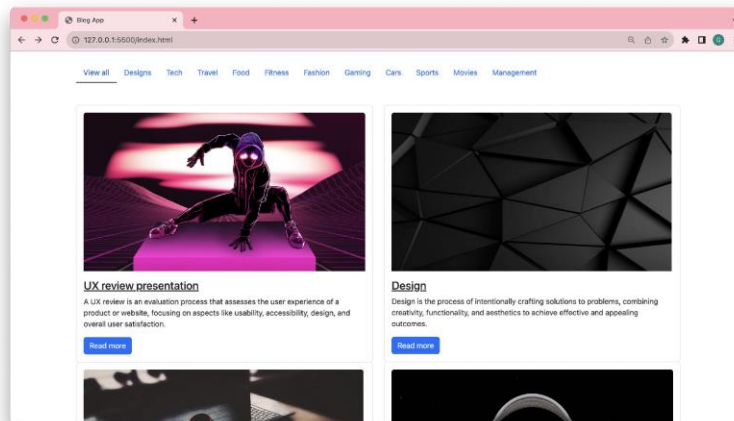
The screenshot shows a web browser window with one tab labeled 'Notifications'. The address bar displays '127.0.0.1:5500/pp/notifications.html'. The main content area features a gray notification box with the following elements:

- Notifications** (Section Header)
- No new notifications received..!!** (Text)
- To get back to our Website click on Home page** (Text)

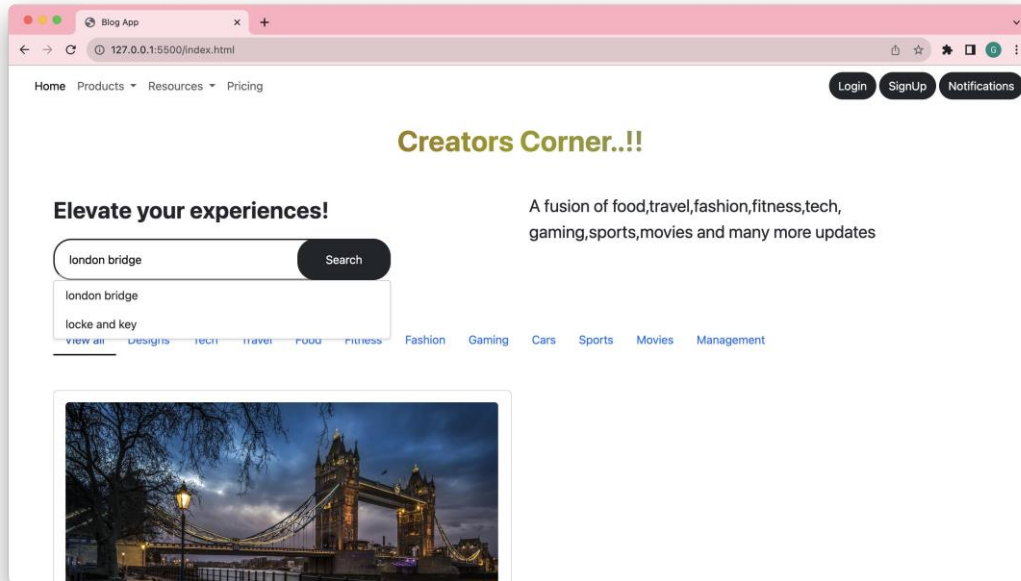
Tabs:



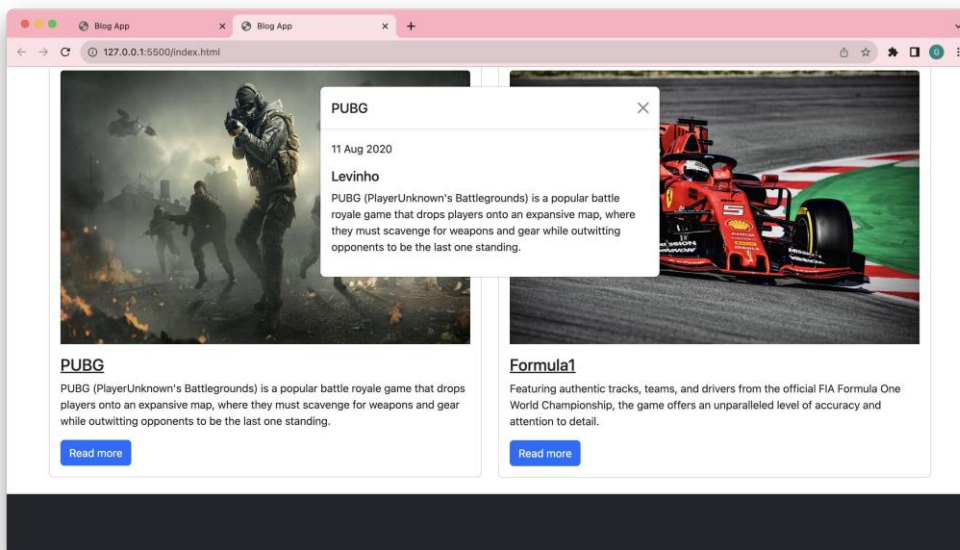
View all Tab:



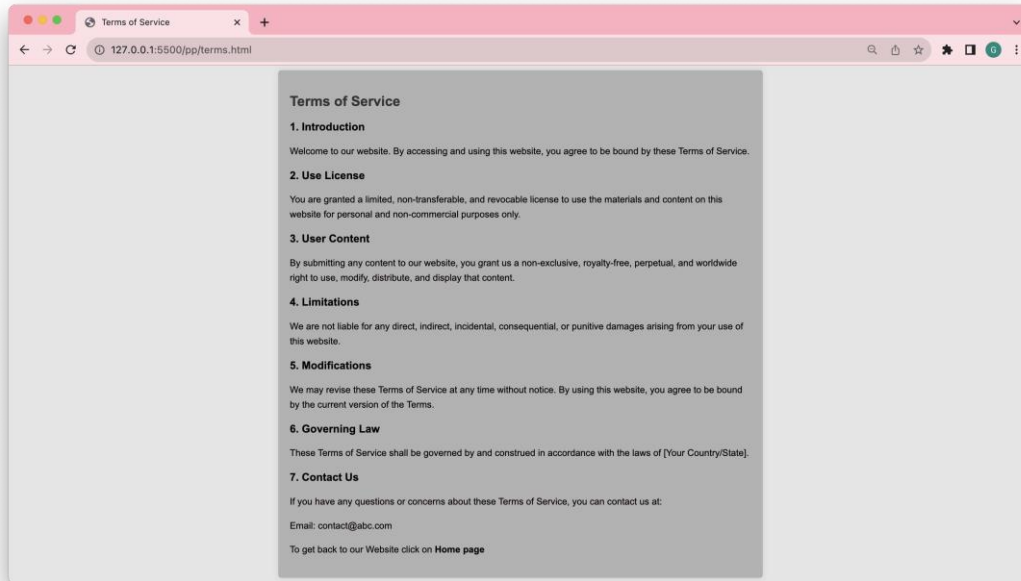
Search:



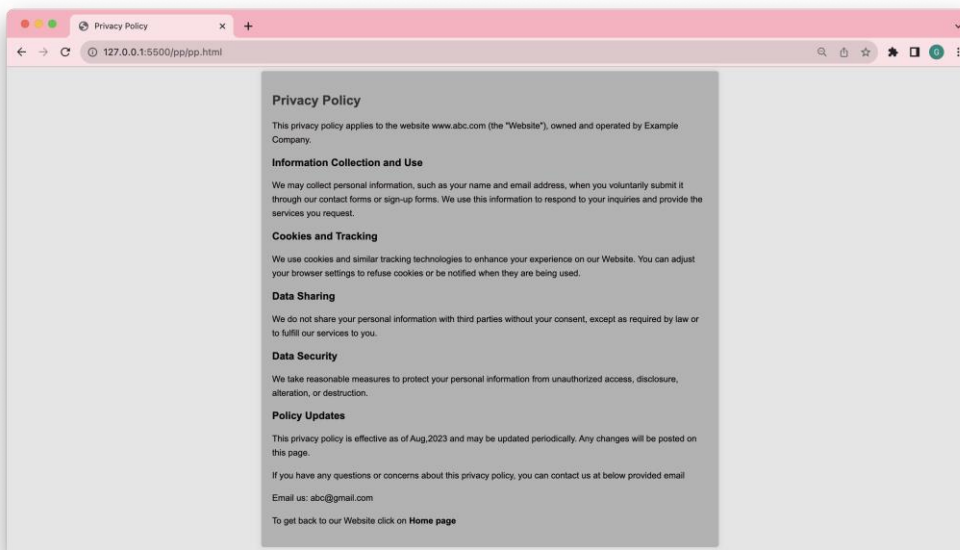
Read more:



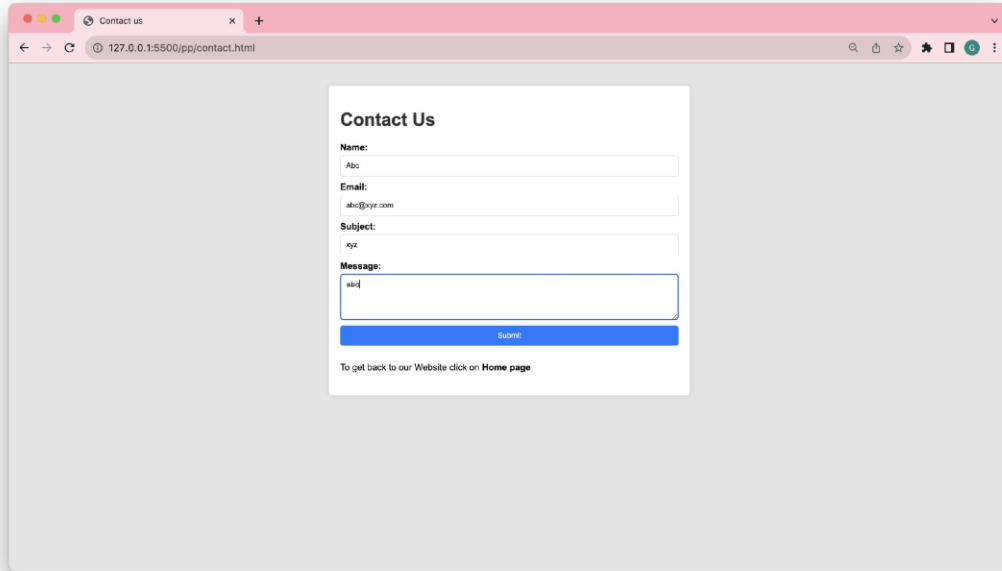
Terms of Service:



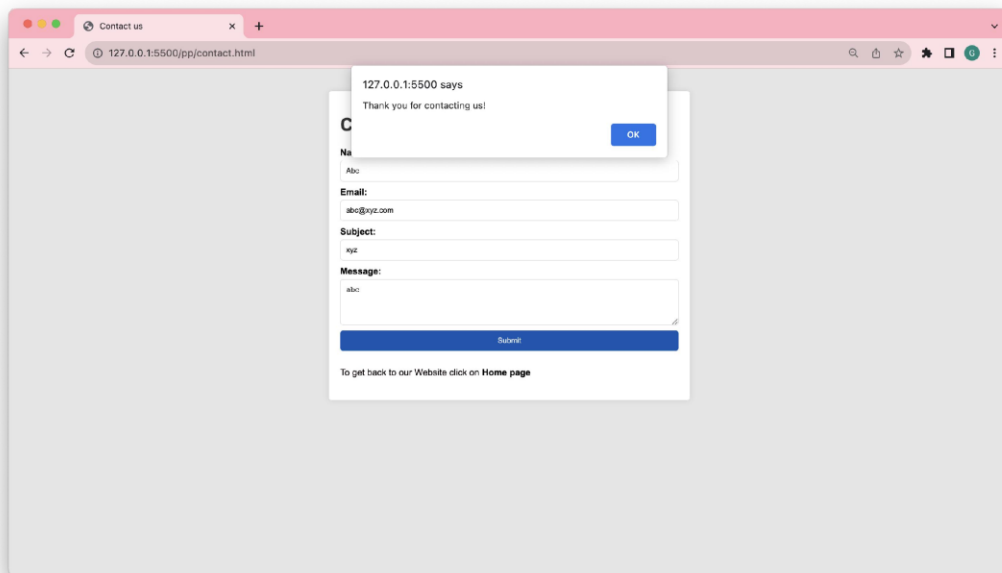
Privacy Policy:



Contact Us:



A screenshot of a web browser window with a pink title bar. The address bar shows '127.0.0.1:5500/pp/contact.html'. The page content is a white box with the title 'Contact Us'. Below the title are four input fields: 'Name:' with 'Abc', 'Email:' with 'abc@xyz.com', 'Subject:' with 'xyz', and 'Message:' with 'abc'. A blue 'Submit' button is at the bottom of the form. Below the button, it says 'To get back to our Website click on [Home page](#)'.



A screenshot of the same web browser window, but now a white dialog box is overlaid on top of the form. The dialog box has a title bar that says '127.0.0.1:5500 says' and contains the text 'Thank you for contacting us!'. There is a blue 'OK' button in the bottom right corner of the dialog box. The form behind the dialog box is partially visible, showing the same fields and 'Submit' button as in the previous screenshot.

CONCLUSION

The Blog App project is successfully achieved its goal of creating a user-friendly platform for bloggers to showcase their content and engage readers. By using HTML, CSS, JavaScript, and Bootstrap, we were able to develop a dynamic and visually appealing application that provides an immersive reading experience. The project not only met the initial objectives but also serves as a foundation for future enhancements and additional features.