

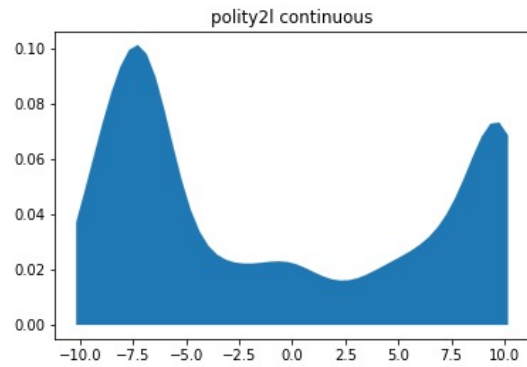
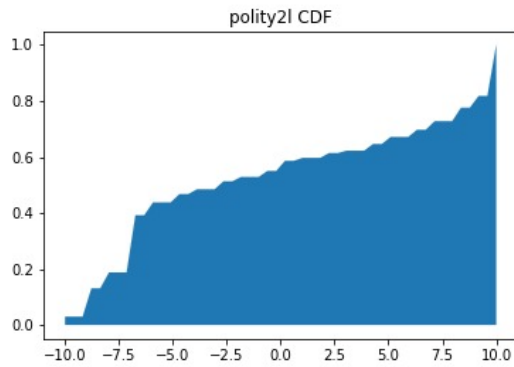
Data Exploration Report

Results by TwoRavens: [Project Link](#)

Thu May 03 2018 01:37:36 GMT-0500 (Central Daylight Time)

1. polity2l

Distribution Plots



Numeric Summary

Valid	Invalid	Median	Mean	Mode	Max	Min
6610	0	-3.00	-0.4749	null	10	-10

Unique	Freqmode	Fewest	Mid	Freqmid	Std. Deviation	Herfindahl Index
21	1349	null	-3	187	7.475651	0.037636

Non-Numeric Summary

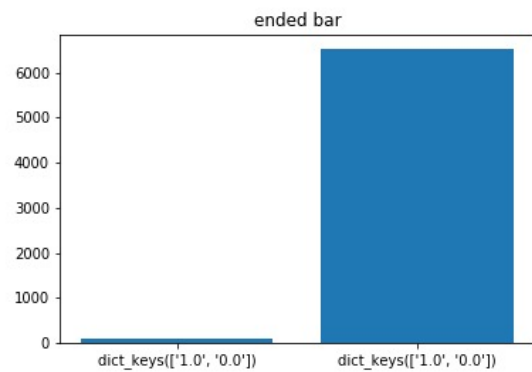
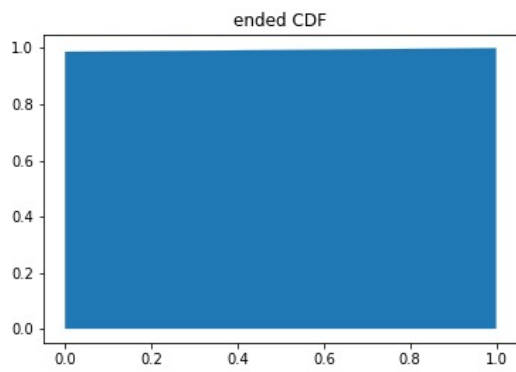
Numchar	Nature	Binary	Interval	Time
numeric	ordinal	no	discrete	NOT IMPLEMENTED

2. ended

Description

End of Civil War. Coded "1" if civil war ends during country year, "0" if ongoing, Missing(.) otherwise.

Distribution Plots



Numeric Summary

Valid	Invalid	Median	Mean	Mode	Max	Min
6610	0	0.00	0.0130	null	1	0

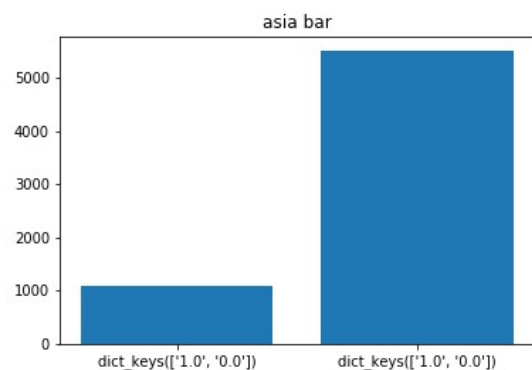
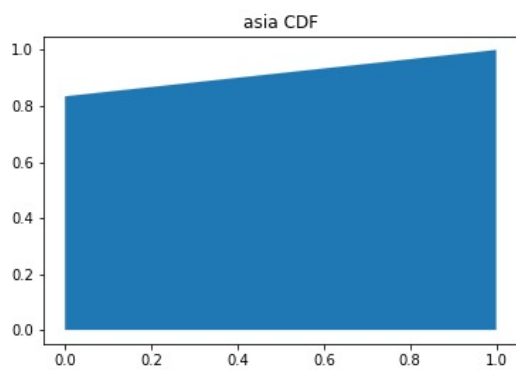
Unique	Freqmode	Fewest	Mid	Freqmid	Std. Deviation	Herfindahl Index
2	6524	null	1	86	0.113328	0.011628

Non-Numeric Summary

Numchar	Nature	Binary	Interval	Time
numeric	ordinal	yes	discrete	NOT IMPLEMENTED

3. asia

Distribution Plots



Numeric Summary

Valid	Invalid	Median	Mean	Mode	Max	Min
6610	0	0.00	0.1658	null	1	0

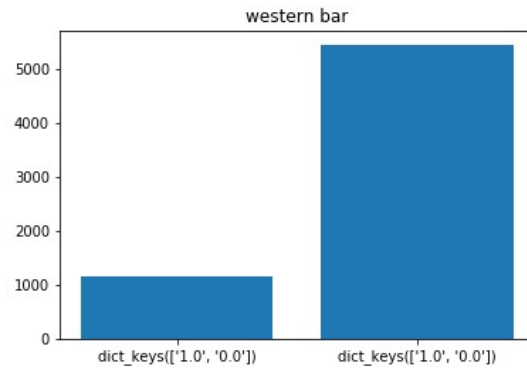
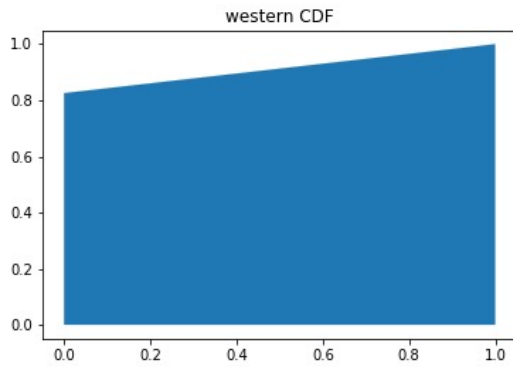
Unique	Freqmode	Fewest	Mid	Freqmid	Std. Deviation	Herfindahl Index
2	5514	null	1	1096	0.371938	0.000912

Non-Numeric Summary

Numchar	Nature	Binary	Interval	Time
numeric	ordinal	yes	discrete	NOT IMPLEMENTED

4. western

Distribution Plots



Numeric Summary

Valid	Invalid	Median	Mean	Mode	Max	Min
6610	0	0.00	0.1747	null	1	0

Unique	Freqmode	Fewest	Mid	Freqmid	Std. Deviation	Herfindahl Index
2	5455	null	1	1155	0.379769	0.000866

Non-Numeric Summary

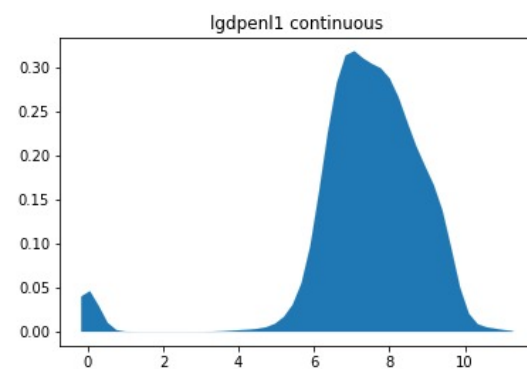
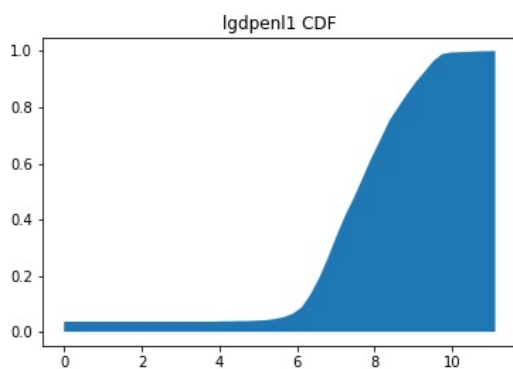
Numchar	Nature	Binary	Interval	Time
numeric	ordinal	yes	discrete	NOT IMPLEMENTED

5. lgdpnl1

Description

Log of GDPENL

Distribution Plots



Numeric Summary

Valid	Invalid	Median	Mean	Mode	Max	Min
6610	0	7.54	7.3769	null	11.108485	0

Unique	Freqmode	Fewest	Mid	Freqmid	Std. Deviation	Herfindahl Index
4294	237	null	7.0405	1	1.761241	0.000160

Non-Numeric Summary

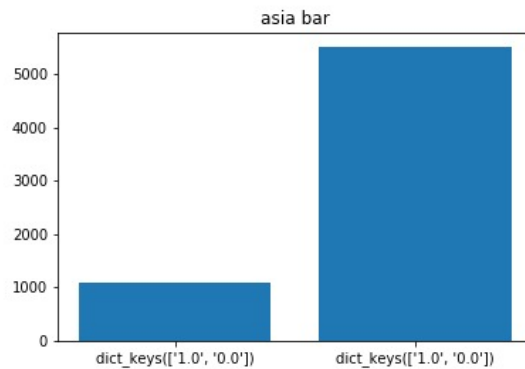
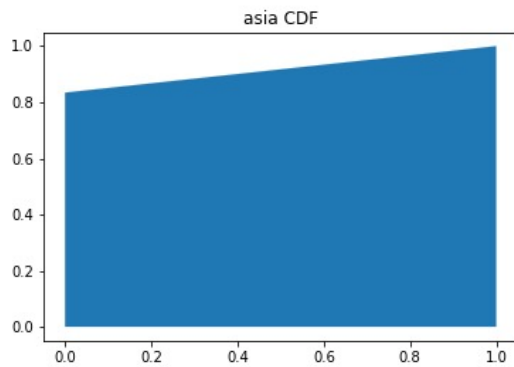
Numchar	Nature	Binary	Interval	Time
numeric	ordinal	no	discrete	NOT IMPLEMENTED

6. waryrs

Description

Number of War Years for each onset

Distribution Plots



Numeric Summary

Valid	Invalid	Median	Mean	Mode	Max	Min
6610	0	NaN	NaN	null	NA	NA

Unique	Freqmode	Fewest	Mid	Freqmid	Std. Deviation	Herfindahl Index
92	6499	null	1999-	1	NaN	0.966700

Non-Numeric Summary

Numchar	Nature	Binary	Interval	Time
character	nominal	no	discrete	NOT IMPLEMENTED

7. ethwar

Distribution Plots

Numeric Summary

Valid	Invalid	Median	Mean	Mode	Max	Min
6610	0	0.00	0.0197	null	2	0

Unique	Freqmode	Fewest	Mid	Freqmid	Std. Deviation	Herfindahl Index
3	6535	null	1	20	0.189545	0.014201

Non-Numeric Summary

Numchar	Nature	Binary	Interval	Time
numeric	ordinal	no	discrete	NOT IMPLEMENTED

8. mtneest

Description

Percent Mountainous Terrain. Based on work by geographer A.J. Gerard for the World Bank's "Economics of Civil War, Crime, and Violence" project.

Distribution Plots

Numeric Summary

Valid	Invalid	Median	Mean	Mode	Max	Min
6610	0	10.30	18.0883	null	94.299995	0

Unique	Freqmode	Fewest	Mid	Freqmid	Std. Deviation	Herfindahl Index
114	1025	null	35.9	55	20.966478	0.000355

Non-Numeric Summary

Numchar	Nature	Binary	Interval	Time
numeric	ordinal	no	discrete	NOT IMPLEMENTED

9. nafirme

Distribution Plots

Numeric Summary

Valid	Invalid	Median	Mean	Mode	Max	Min
6610	0	0.00	0.1377	null	1	0

Unique	Freqmode	Fewest	Mid	Freqmid	Std. Deviation	Herfindahl Index
2	5700	null	1	910	0.344580	0.001099

Non-Numeric Summary

Numchar	Nature	Binary	Interval	Time
numeric	ordinal	yes	discrete	NOT IMPLEMENTED

10. cowwars

Description

Number of Civil Wars in progress using the Correlates of War (COW) coding.

Distribution Plots

Numeric Summary

Valid	Invalid	Median	Mean	Mode	Max	Min
6610	0	0.00	0.0732	null	3	0

Unique	Freqmode	Fewest	Mid	Freqmid	Std. Deviation	Herfindahl Index
4	6165	null	2	27	0.285463	0.002450

Non-Numeric Summary

Numchar	Nature	Binary	Interval	Time
numeric	ordinal	no	discrete	NOT IMPLEMENTED

11. lpopl1

Description

Log of population lagged one year, with 0 for start of country series.

Distribution Plots

Numeric Summary

Valid	Invalid	Median	Mean	Mode	Max	Min
6610	0	8.98	9.0147	null	14.029491	0

Unique	Freqmode	Fewest	Mid	Freqmid	Std. Deviation	Herfindahl Index
5741	25	null	10.835	1	1.557200	0.000156

Non-Numeric Summary

Numchar	Nature	Binary	Interval	Time
numeric	ordinal	no	discrete	NOT IMPLEMENTED

12. muslim

Distribution Plots

Numeric Summary

Valid	Invalid	Median	Mean	Mode	Max	Min
6610	0	2.10	25.5920	null	100	0

Unique	Freqmode	Fewest	Mid	Freqmid	Std. Deviation	Herfindahl Index
63	2265	null	0.2	55	37.444922	0.000475

Non-Numeric Summary

Numchar	Nature	Binary	Interval	Time
numeric	ordinal	no	discrete	NOT IMPLEMENTED

13. onset

Distribution Plots

Numeric Summary

Valid	Invalid	Median	Mean	Mode	Max	Min
6610	0	0.00	0.0172	null	4	0

Unique	Freqmode	Fewest	Mid	Freqmid	Std. Deviation	Herfindahl Index
--------	----------	--------	-----	---------	----------------	------------------

3	6499	null	4	1	0.136994	0.009695
---	------	------	---	---	----------	----------

Non-Numeric Summary

Numchar	Nature	Binary	Interval	Time
numeric	ordinal	no	discrete	NOT IMPLEMENTED

14. ethfrac

Description

Ethnic-linguistic fractionalization based on the Atlas Marodov Mira.

Distribution Plots

Numeric Summary

Valid	Invalid	Median	Mean	Mode	Max	Min
6610	0	0.33	0.3854	null	0.92503476	0.001

Unique	Freqmode	Fewest	Mid	Freqmid	Std. Deviation	Herfindahl Index
162	55	null	0.7351	44	0.285338	0.000234

Non-Numeric Summary

Numchar	Nature	Binary	Interval	Time
numeric	ordinal	no	discrete	NOT IMPLEMENTED

15. country

Description

Country Name

Distribution Plots

Numeric Summary

Valid	Invalid	Median	Mean	Mode	Max	Min
6610	0	NaN	NaN	null	NA	NA

Unique	Freqmode	Fewest	Mid	Freqmid	Std. Deviation	Herfindahl Index
161	55	null	TUNISIA	44	NaN	0.007162

Non-Numeric Summary

Numchar	Nature	Binary	Interval	Time
character	nominal	no	discrete	NOT IMPLEMENTED

16. ncontig

Description

Noncontiguous State. Dichotomous variable. Coded "1" if a country is a noncontinuous state, "0" otherwise.

Distribution Plots

Numeric Summary

Valid	Invalid	Median	Mean	Mode	Max	Min
6610	0	0.00	0.1734	null	1	0

Unique	Freqmode	Fewest	Mid	Freqmid	Std. Deviation	Herfindahl Index
2	5464	null	1	1146	0.378599	0.000873

Non-Numeric Summary

Numchar	Nature	Binary	Interval	Time
numeric	ordinal	yes	discrete	NOT IMPLEMENTED

17. colwars

Description

Number of Civil Wars in progress using Collier and Hoeffler's coding.

Distribution Plots

Numeric Summary

Valid	Invalid	Median	Mean	Mode	Max	Min
6610	0	0.00	0.0852	null	2	0

Unique	Freqmode	Fewest	Mid	Freqmid	Std. Deviation	Herfindahl Index
3	6062	null	2	15	0.287177	0.001871

Non-Numeric Summary

Numchar	Nature	Binary	Interval	Time
numeric	ordinal	no	discrete	NOT IMPLEMENTED

18. cowonset

Description

Civil War Onset using the Correlates of War (COW) coding. Coded "1" if onset in current year, "0" otherwise.

Distribution Plots

Numeric Summary

Valid	Invalid	Median	Mean	Mode	Max	Min
6610	0	0.00	0.0141	null	2	0

Unique	Freqmode	Fewest	Mid	Freqmid	Std. Deviation	Herfindahl Index
3	6518	null	2	1	0.119064	0.010984

Non-Numeric Summary

Numchar	Nature	Binary	Interval	Time
numeric	ordinal	no	discrete	NOT IMPLEMENTED

19. region

Distribution Plots

Numeric Summary

Valid	Invalid	Median	Mean	Mode	Max	Min
6610	0	5.00	4.1086	null	7	0

Unique	Freqmode	Fewest	Mid	Freqmid	Std. Deviation	Herfindahl Index
6	1593	null	3	1096	2.467952	0.000206

Non-Numeric Summary

Numchar	Nature	Binary	Interval	Time
numeric	ordinal	no	discrete	NOT IMPLEMENTED

20. numlang

Distribution Plots

Numeric Summary

Valid	Invalid	Median	Mean	Mode	Max	Min
6610	0	4.00	6.8484	null	46	1

Unique	Freqmode	Fewest	Mid	Freqmid	Std. Deviation	Herfindahl Index
25	1146	null	10	141	7.214250	0.000319

Non-Numeric Summary

Numchar	Nature	Binary	Interval	Time
numeric	ordinal	no	discrete	NOT IMPLEMENTED

21. relfrac

Description

Religious Fractionalization.

Distribution Plots

Numeric Summary

Valid	Invalid	Median	Mean	Mode	Max	Min
6610	0	0.36	0.3674	null	0.7828	0

Unique	Freqmode	Fewest	Mid	Freqmid	Std. Deviation	Herfindahl Index
--------	----------	--------	-----	---------	----------------	------------------

124	236	null	0.2996	54	0.218690	0.000205
-----	-----	------	--------	----	----------	----------

Non-Numeric Summary

Numchar	Nature	Binary	Interval	Time
numeric	ordinal	no	discrete	NOT IMPLEMENTED

22. minrelpc

Distribution Plots

Numeric Summary

Valid	Invalid	Median	Mean	Mode	Max	Min
6610	0	16.00	18.2707	null	50	0

Unique	Freqmode	Fewest	Mid	Freqmid	Std. Deviation	Herfindahl Index
45	599	null	33	82	12.943344	0.000227

Non-Numeric Summary

Numchar	Nature	Binary	Interval	Time
numeric	ordinal	no	discrete	NOT IMPLEMENTED

23. war

Description

Dichotomous variable. Coded "1" if war ongoing during country year, "0" otherwise.

Distribution Plots

Numeric Summary

Valid	Invalid	Median	Mean	Mode	Max	Min
6610	0	0.00	0.1389	null	1	0

Unique	Freqmode	Fewest	Mid	Freqmid	Std. Deviation	Herfindahl Index
2	5692	null	1	918	0.345848	0.001089

Non-Numeric Summary

Numchar	Nature	Binary	Interval	Time
numeric	ordinal	yes	discrete	NOT IMPLEMENTED

24. emplpopl

Distribution Plots

Numeric Summary

Valid	Invalid	Median	Mean	Mode	Max	Min
-------	---------	--------	------	------	-----	-----

6610	0	8.98	9.0316	null	14.029491	0
------	---	------	--------	------	-----------	---

Unique	Freqmode	Fewest	Mid	Freqmid	Std. Deviation	Herfindahl Index
5751	25	null	11.6755	1	1.572479	0.000156

Non-Numeric Summary

Numchar	Nature	Binary	Interval	Time
numeric	ordinal	no	discrete	NOT IMPLEMENTED

25. casename

Distribution Plots

Numeric Summary

Valid	Invalid	Median	Mean	Mode	Max	Min
6610	0	NaN	NaN	null	NA	NA

Unique	Freqmode	Fewest	Mid	Freqmid	Std. Deviation	Herfindahl Index
108	6499	null	post-Barre war	1	NaN	0.966699

Non-Numeric Summary

Numchar	Nature	Binary	Interval	Time
character	nominal	no	discrete	NOT IMPLEMENTED

26. polity2

Description

Polity is the difference between Polity IV's measure of democracy minus its measure of autocracy. Values range from -10 to 10.

Distribution Plots

Numeric Summary

Valid	Invalid	Median	Mean	Mode	Max	Min
6610	0	-3.00	-0.4091	null	10	-10

Unique	Freqmode	Fewest	Mid	Freqmid	Std. Deviation	Herfindahl Index
21	1346	null	-3	181	7.489094	0.050848

Non-Numeric Summary

Numchar	Nature	Binary	Interval	Time
numeric	ordinal	no	discrete	NOT IMPLEMENTED

27. cname

Distribution Plots

Numeric Summary

Valid	Invalid	Median	Mean	Mode	Max	Min
6610	0	NaN	NaN	null	NA	NA

Unique	Freqmode	Fewest	Mid	Freqmid	Std. Deviation	Herfindahl Index
161	55	null	SUDAN	44	NaN	0.007162

Non-Numeric Summary

Numchar	Nature	Binary	Interval	Time
character	nominal	no	discrete	NOT IMPLEMENTED

28. colonset

Description

Civil War Onset using Collier and Hoeffler's coding. Dichotomous variable. Coded "1" if onset in current year, "0" otherwise.

Distribution Plots

Numeric Summary

Valid	Invalid	Median	Mean	Mode	Max	Min
6610	0	0.00	0.0115	null	1	0

Unique	Freqmode	Fewest	Mid	Freqmid	Std. Deviation	Herfindahl Index
2	6534	null	1	76	0.106617	0.013158

Non-Numeric Summary

Numchar	Nature	Binary	Interval	Time
numeric	ordinal	yes	discrete	NOT IMPLEMENTED

29. Imtnest

Description

Log of Mtnest

Distribution Plots

Numeric Summary

Valid	Invalid	Median	Mean	Mode	Max	Min
6610	0	2.42	2.1767	null	4.5570297	0

Unique	Freqmode	Fewest	Mid	Freqmid	Std. Deviation	Herfindahl Index
112	1025	null	3.619	55	1.403991	0.000214

Non-Numeric Summary

Numchar	Nature	Binary	Interval	Time
numeric	ordinal	no	discrete	NOT IMPLEMENTED

30. gdpen

Description

Per Capita GDP

Distribution Plots

Numeric Summary

Valid	Invalid	Median	Mean	Mode	Max	Min
6610	0	1.91	3.5669	null	66.735	0

Unique	Freqmode	Fewest	Mid	Freqmid	Std. Deviation	Herfindahl Index
4428	227	null	1.0183	1	4.467796	0.000389

Non-Numeric Summary

Numchar	Nature	Binary	Interval	Time
numeric	ordinal	no	discrete	NOT IMPLEMENTED

31. wars

Description

Number of wars in progress during a given country year

Distribution Plots

Numeric Summary

Valid	Invalid	Median	Mean	Mode	Max	Min
6610	0	0.00	0.1552	null	4	0

Unique	Freqmode	Fewest	Mid	Freqmid	Std. Deviation	Herfindahl Index
5	5692	null	3	15	0.412533	0.001220

Non-Numeric Summary

Numchar	Nature	Binary	Interval	Time
numeric	ordinal	no	discrete	NOT IMPLEMENTED

32. emplmtnest

Distribution Plots

Numeric Summary

Valid	Invalid	Median	Mean	Mode	Max	Min
6610	0	2.42	2.1938	null	4.5570297	0

Unique	Freqmode	Fewest	Mid	Freqmid	Std. Deviation	Herfindahl Index
143	1004	null	2.9285	40	1.395326	0.000212

Non-Numeric Summary

Numchar	Nature	Binary	Interval	Time
numeric	ordinal	no	discrete	NOT IMPLEMENTED

33. empncontig

Distribution Plots

Numeric Summary

Valid	Invalid	Median	Mean	Mode	Max	Min
6610	0	0.00	0.1759	null	1	0

Unique	Freqmode	Fewest	Mid	Freqmid	Std. Deviation	Herfindahl Index
2	5447	null	1	1163	0.380803	0.000860

Non-Numeric Summary

Numchar	Nature	Binary	Interval	Time
numeric	ordinal	yes	discrete	NOT IMPLEMENTED

34. aim

Distribution Plots

Numeric Summary

Valid	Invalid	Median	Mean	Mode	Max	Min
6610	0	0.00	0.0293	null	3	0

Unique	Freqmode	Fewest	Mid	Freqmid	Std. Deviation	Herfindahl Index
4	6500	null	3	35	0.253976	0.011478

Non-Numeric Summary

Numchar	Nature	Binary	Interval	Time
numeric	ordinal	no	discrete	NOT IMPLEMENTED

35. plural

Distribution Plots

Numeric Summary

Valid	Invalid	Median	Mean	Mode	Max	Min
6610	0	0.68	0.6600	null	0.999	0.004

Unique	Freqmode	Fewest	Mid	Freqmid	Std. Deviation	Herfindahl Index
99	264	null	0.32	54	0.246131	0.000172

Non-Numeric Summary

Numchar	Nature	Binary	Interval	Time
numeric	ordinal	no	discrete	NOT IMPLEMENTED

36. Oil

Description

Oil Exporters.

Distribution Plots

Numeric Summary

Valid	Invalid	Median	Mean	Mode	Max	Min
6610	0	0.00	0.1295	null	1	0

Unique	Freqmode	Fewest	Mid	Freqmid	Std. Deviation	Herfindahl Index
2	5754	null	1	856	0.335779	0.001168

Non-Numeric Summary

Numchar	Nature	Binary	Interval	Time
numeric	ordinal	yes	discrete	NOT IMPLEMENTED

37. sdwarl

Description

War in last period using Doyle and Sambanis. Dichotomous variable. Coded "1" if Doyle and Sambanis war ongoing in last period, "0" otherwise.

Distribution Plots

Numeric Summary

Valid	Invalid	Median	Mean	Mode	Max	Min
6610	0	0.00	0.1242	null	1	0

Unique	Freqmode	Fewest	Mid	Freqmid	Std. Deviation	Herfindahl Index
2	5789	null	1	821	0.329841	0.001218

Non-Numeric Summary

Numchar	Nature	Binary	Interval	Time
numeric	ordinal	yes	discrete	NOT IMPLEMENTED

38. elevdiff

Distribution Plots

Numeric Summary

Valid	Invalid	Median	Mean	Mode	Max	Min
6610	0	2753.00	3141.7448	null	9002	0

Unique	Freqmode	Fewest	Mid	Freqmid	Std. Deviation	Herfindahl Index
156	109	null	1810	47	2042.754186	0.000215

Non-Numeric Summary

Numchar	Nature	Binary	Interval	Time
numeric	ordinal	no	discrete	NOT IMPLEMENTED

39. colfra

Distribution Plots

Numeric Summary

Valid	Invalid	Median	Mean	Mode	Max	Min
6610	0	0.00	0.1711	null	1	0

Unique	Freqmode	Fewest	Mid	Freqmid	Std. Deviation	Herfindahl Index
2	5479	null	1	1131	0.376629	0.000884

Non-Numeric Summary

Numchar	Nature	Binary	Interval	Time
numeric	ordinal	yes	discrete	NOT IMPLEMENTED

40. ssafrica

Distribution Plots

Numeric Summary

Valid	Invalid	Median	Mean	Mode	Max	Min
6610	0	0.00	0.2410	null	1	0

Unique	Freqmode	Fewest	Mid	Freqmid	Std. Deviation	Herfindahl Index
2	5017	null	1	1593	0.427722	0.000628

Non-Numeric Summary

Numchar	Nature	Binary	Interval	Time
numeric	ordinal	yes	discrete	NOT IMPLEMENTED

41. cmark

Distribution Plots

Numeric Summary

Valid	Invalid	Median	Mean	Mode	Max	Min
6610	0	0.00	0.0244	null	1	0

Unique	Freqmode	Fewest	Mid	Freqmid	Std. Deviation	Herfindahl Index
2	6449	null	1	161	0.154167	0.006211

Non-Numeric Summary

Numchar	Nature	Binary	Interval	Time
numeric	ordinal	yes	discrete	NOT IMPLEMENTED

42. nwstate

Description

New State. Dichotomous variable. Coded “1” if state is in its first two years of existence, “0” otherwise.

Distribution Plots

Numeric Summary

Valid	Invalid	Median	Mean	Mode	Max	Min
6610	0	0.00	0.0297	null	1	0

Unique	Freqmode	Fewest	Mid	Freqmid	Std. Deviation	Herfindahl Index
2	6414	null	1	196	0.169638	0.005102

Non-Numeric Summary

Numchar	Nature	Binary	Interval	Time
numeric	ordinal	yes	discrete	NOT IMPLEMENTED

43. warl

Description

WAR lagged one year, with 0 for start of country series.

Distribution Plots

Numeric Summary

Valid	Invalid	Median	Mean	Mode	Max	Min
6610	0	0.00	0.1346	null	1	0

Unique	Freqmode	Fewest	Mid	Freqmid	Std. Deviation	Herfindahl Index
2	5720	null	1	890	0.341369	0.001124

Non-Numeric Summary

Numchar	Nature	Binary	Interval	Time
numeric	ordinal	yes	discrete	NOT IMPLEMENTED

44. sdonset

Description

Civil War Onset using Doyle and Sambanis's coding. Dichotomous variable. Coded "1" if onset in current year, "0" otherwise.

Distribution Plots

Numeric Summary

Valid	Invalid	Median	Mean	Mode	Max	Min
6610	0	0.00	0.0188	null	2	0

Unique	Freqmode	Fewest	Mid	Freqmid	Std. Deviation	Herfindahl Index
3	6488	null	2	2	0.137897	0.008325

Non-Numeric Summary

Numchar	Nature	Binary	Interval	Time
numeric	ordinal	no	discrete	NOT IMPLEMENTED

45. gdptype

Distribution Plots

Numeric Summary

Valid	Invalid	Median	Mean	Mode	Max	Min
6610	0	0.00	0.8831	null	4	0

Unique	Freqmode	Fewest	Mid	Freqmid	Std. Deviation	Herfindahl Index
4	4470	null	4	533	1.361812	0.000511

Non-Numeric Summary

Numchar	Nature	Binary	Interval	Time
numeric	ordinal	no	discrete	NOT IMPLEMENTED

46. second

Distribution Plots

Numeric Summary

Valid	Invalid	Median	Mean	Mode	Max	Min
6610	0	0.14	0.1539	null	0.44	0

Unique	Freqmode	Fewest	Mid	Freqmid	Std. Deviation	Herfindahl Index
95	292	null	0.013	55	0.111125	0.000230

Non-Numeric Summary

Numchar	Nature	Binary	Interval	Time

numeric	ordinal	no	discrete	NOT IMPLEMENTED
---------	---------	----	----------	-----------------

47. ethonset

Distribution Plots

Numeric Summary

Valid	Invalid	Median	Mean	Mode	Max	Min
6610	0	0.00	0.0118	null	4	0

Unique	Freqmode	Fewest	Mid	Freqmid	Std. Deviation	Herfindahl Index
3	6535	null	4	1	0.116097	0.014793

Non-Numeric Summary

Numchar	Nature	Binary	Interval	Time
numeric	ordinal	no	discrete	NOT IMPLEMENTED

48. empwarl

Distribution Plots

Numeric Summary

Valid	Invalid	Median	Mean	Mode	Max	Min
6610	0	0.00	0.1418	null	1	0

Unique	Freqmode	Fewest	Mid	Freqmid	Std. Deviation	Herfindahl Index
2	5673	null	1	937	0.348825	0.001067

Non-Numeric Summary

Numchar	Nature	Binary	Interval	Time
numeric	ordinal	yes	discrete	NOT IMPLEMENTED

49. gdpenl

Description

GDPEN lagged one year, with 0 for start of country series.

Distribution Plots

Numeric Summary

Valid	Invalid	Median	Mean	Mode	Max	Min
6610	0	1.87	3.5202	null	66.735	0

Unique	Freqmode	Fewest	Mid	Freqmid	Std. Deviation	Herfindahl Index
3849	237	null	7.38	1	4.505997	0.000399

Non-Numeric Summary

Numchar	Nature	Binary	Interval	Time
numeric	ordinal	no	discrete	NOT IMPLEMENTED

50. colbrit

Description

Dichotomous variable. Coded "1" if country was a former British colony, "0" otherwise.

Distribution Plots

Numeric Summary

Valid	Invalid	Median	Mean	Mode	Max	Min
6610	0	0.00	0.2868	null	1	0

Unique	Freqmode	Fewest	Mid	Freqmid	Std. Deviation	Herfindahl Index
2	4714	null	1	1896	0.452320	0.000527

Non-Numeric Summary

Numchar	Nature	Binary	Interval	Time
numeric	ordinal	yes	discrete	NOT IMPLEMENTED

51. sdwars

Description

Number of Civil Wars in progress using Doyle and Sambanis's coding.

Distribution Plots

Numeric Summary

Valid	Invalid	Median	Mean	Mode	Max	Min
6610	0	0.00	0.1356	null	3	0

Unique	Freqmode	Fewest	Mid	Freqmid	Std. Deviation	Herfindahl Index
4	5779	null	2	47	0.373616	0.001300

Non-Numeric Summary

Numchar	Nature	Binary	Interval	Time
numeric	ordinal	no	discrete	NOT IMPLEMENTED

52. deml

Description

Lagged Democracy. Dichotomous variable. Coded "1" if polity2l > 5, "0" otherwise.

Distribution Plots

Numeric Summary

Valid	Invalid	Median	Mean	Mode	Max	Min
6610	0	0.00	0.3287	null	1	0

Unique	Freqmode	Fewest	Mid	Freqmid	Std. Deviation	Herfindahl Index
2	4437	null	1	2173	0.469792	0.000460

Non-Numeric Summary

Numchar	Nature	Binary	Interval	Time
numeric	ordinal	yes	discrete	NOT IMPLEMENTED

53. plurrel

Distribution Plots

Numeric Summary

Valid	Invalid	Median	Mean	Mode	Max	Min
6610	0	78.00	72.7808	null	100	25

Unique	Freqmode	Fewest	Mid	Freqmid	Std. Deviation	Herfindahl Index
53	524	null	99	82	20.388159	0.000163

Non-Numeric Summary

Numchar	Nature	Binary	Interval	Time
numeric	ordinal	no	discrete	NOT IMPLEMENTED

54. lpop

Description

Log of pop

Distribution Plots

Numeric Summary

Valid	Invalid	Median	Mean	Mode	Max	Min
6610	0	8.95	8.8201	null	14.029491	0

Unique	Freqmode	Fewest	Mid	Freqmid	Std. Deviation	Herfindahl Index
5745	177	null	9.3075	1	2.049516	0.000159

Non-Numeric Summary

Numchar	Nature	Binary	Interval	Time
numeric	ordinal	no	discrete	NOT IMPLEMENTED

55. empolity2l

Distribution Plots

Numeric Summary

Valid	Invalid	Median	Mean	Mode	Max	Min
6610	0	-3.00	-0.6546	null	10	-10

Unique	Freqmode	Fewest	Mid	Freqmid	Std. Deviation	Herfindahl Index
135	1335	null	-0.2965	1	7.330281	0.019118

Non-Numeric Summary

Numchar	Nature	Binary	Interval	Time
numeric	ordinal	no	discrete	NOT IMPLEMENTED

56. durest

Distribution Plots

Numeric Summary

Valid	Invalid	Median	Mean	Mode	Max	Min
6610	0	0.00	0.1542	null	52	0

Unique	Freqmode	Fewest	Mid	Freqmid	Std. Deviation	Herfindahl Index
29	6499	null	35	2	1.757241	0.019805

Non-Numeric Summary

Numchar	Nature	Binary	Interval	Time
numeric	ordinal	no	discrete	NOT IMPLEMENTED

57. ccode

Description

Correlates of War (COW) Country Code

Distribution Plots

Numeric Summary

Valid	Invalid	Median	Mean	Mode	Max	Min
6610	0	451.00	450.6222	null	950	2

Unique	Freqmode	Fewest	Mid	Freqmid	Std. Deviation	Herfindahl Index
161	55	null	600	44	248.143183	0.000197

Non-Numeric Summary

Numchar	Nature	Binary	Interval	Time
numeric	ordinal	no	discrete	NOT IMPLEMENTED

58. emponset

Distribution Plots

Numeric Summary

Valid	Invalid	Median	Mean	Mode	Max	Min
6610	0	0.00	0.0192	null	4	0

Unique	Freqmode	Fewest	Mid	Freqmid	Std. Deviation	Herfindahl Index
3	6486	null	4	1	0.143745	0.008618

Non-Numeric Summary

Numchar	Nature	Binary	Interval	Time
numeric	ordinal	no	discrete	NOT IMPLEMENTED

59. cowwarl

Description

War in last period using Correlates of War (COW) coding. Coded "1" if COW war ongoing in last period.

Distribution Plots

Numeric Summary

Valid	Invalid	Median	Mean	Mode	Max	Min
6610	0	0.00	0.0673	null	1	0

Unique	Freqmode	Fewest	Mid	Freqmid	Std. Deviation	Herfindahl Index
2	6165	null	1	445	0.250598	0.002247

Non-Numeric Summary

Numchar	Nature	Binary	Interval	Time
numeric	ordinal	yes	discrete	NOT IMPLEMENTED

60. year

Distribution Plots

Numeric Summary

Valid	Invalid	Median	Mean	Mode	Max	Min
6610	0	1977.00	1975.5478	null	1999	1945

Unique	Freqmode	Fewest	Mid	Freqmid	Std. Deviation	Herfindahl Index
55	156	null	1971	132	15.074784	0.000151

Non-Numeric Summary

Numchar	Nature	Binary	Interval	Time

numeric	ordinal	no	discrete	NOT IMPLEMENTED
---------	---------	----	----------	-----------------

61. anocl

Distribution Plots

Numeric Summary

Valid	Invalid	Median	Mean	Mode	Max	Min
6610	0	0.00	0.2233	null	1	0

Unique	Freqmode	Fewest	Mid	Freqmid	Std. Deviation	Herfindahl Index
2	5134	null	1	1476	0.416488	0.000678

Non-Numeric Summary

Numchar	Nature	Binary	Interval	Time
numeric	ordinal	yes	discrete	NOT IMPLEMENTED

62. empgdpenl

Distribution Plots

Numeric Summary

Valid	Invalid	Median	Mean	Mode	Max	Min
6610	0	1.84	3.4904	null	66.735	0

Unique	Freqmode	Fewest	Mid	Freqmid	Std. Deviation	Herfindahl Index
4344	237	null	11.1342	1	4.505691	0.000403

Non-Numeric Summary

Numchar	Nature	Binary	Interval	Time
numeric	ordinal	no	discrete	NOT IMPLEMENTED

63. colwarl

Description

War in last period using Collier and Hoeffler's coding. Dichotomous variable. Coded "1" if Collier and Hoeffler war ongoing in last period, "0" otherwise.

Distribution Plots

Numeric Summary

Valid	Invalid	Median	Mean	Mode	Max	Min
6610	0	0.00	0.0808	null	1	0

Unique	Freqmode	Fewest	Mid	Freqmid	Std. Deviation	Herfindahl Index
2	6076	null	1	534	0.272528	0.001873

Non-Numeric Summary

Numchar	Nature	Binary	Interval	Time
numeric	ordinal	yes	discrete	NOT IMPLEMENTED

64. eeurop

Distribution Plots

Numeric Summary

Valid	Invalid	Median	Mean	Mode	Max	Min
6610	0	0.00	0.0977	null	1	0

Unique	Freqmode	Fewest	Mid	Freqmid	Std. Deviation	Herfindahl Index
2	5964	null	1	646	0.296973	0.001548

Non-Numeric Summary

Numchar	Nature	Binary	Interval	Time
numeric	ordinal	yes	discrete	NOT IMPLEMENTED

65. empethfrac

Distribution Plots

Numeric Summary

Valid	Invalid	Median	Mean	Mode	Max	Min
6610	0	0.35	0.3938	null	0.9552221	0.001

Unique	Freqmode	Fewest	Mid	Freqmid	Std. Deviation	Herfindahl Index
311	55	null	0.102	8	0.289047	0.000233

Non-Numeric Summary

Numchar	Nature	Binary	Interval	Time
numeric	ordinal	no	discrete	NOT IMPLEMENTED

66. lamerica

Distribution Plots

Numeric Summary

Valid	Invalid	Median	Mean	Mode	Max	Min
6610	0	0.00	0.1831	null	1	0

Unique	Freqmode	Fewest	Mid	Freqmid	Std. Deviation	Herfindahl Index
2	5400	null	1	1210	0.386742	0.000826

Non-Numeric Summary

Numchar	Nature	Binary	Interval	Time
numeric	ordinal	yes	discrete	NOT IMPLEMENTED

67. ef

Distribution Plots

Numeric Summary

Valid	Invalid	Median	Mean	Mode	Max	Min
6610	0	0.49	0.4529	null	1	0

Unique	Freqmode	Fewest	Mid	Freqmid	Std. Deviation	Herfindahl Index
160	110	null	0.4787	44	0.272291	0.000206

Non-Numeric Summary

Numchar	Nature	Binary	Interval	Time
numeric	ordinal	no	discrete	NOT IMPLEMENTED

68. pop

Description

Population, in thousands.

Distribution Plots

Numeric Summary

Valid	Invalid	Median	Mean	Mode	Max	Min
6610	0	7737.50	30935.7406	null	1238599.4	0

Unique	Freqmode	Fewest	Mid	Freqmid	Std. Deviation	Herfindahl Index
5745	177	null	5516	1	101308.184487	0.001773

Non-Numeric Summary

Numchar	Nature	Binary	Interval	Time
numeric	ordinal	no	discrete	NOT IMPLEMENTED

69. instab

Description

Instablitiy. Greater than 2 change in Polity2 measure in last 3 years.

Distribution Plots

Numeric Summary

Valid	Invalid	Median	Mean	Mode	Max	Min
-------	---------	--------	------	------	-----	-----

6610	0	0.00	0.1461	null	1	0
------	---	------	--------	------	---	---

Unique	Freqmode	Fewest	Mid	Freqmid	Std. Deviation	Herfindahl Index
2	5644	null	1	966	0.353275	0.001035

Non-Numeric Summary

Numchar	Nature	Binary	Interval	Time
numeric	ordinal	yes	discrete	NOT IMPLEMENTED