

# SuperStore Sales Analytical Dashboard

Category

- Select all
- Furniture
- Office Supplies
- Technology



Year, Month, Date

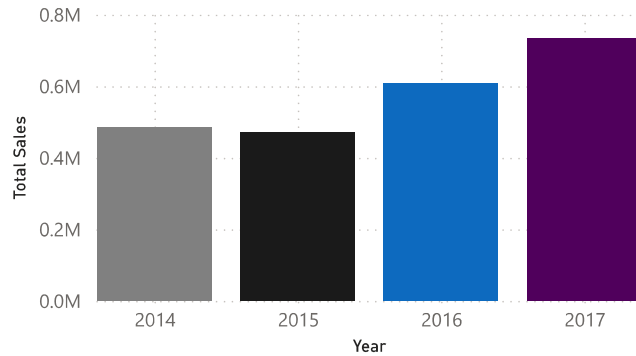
- 2014
- 2015
- 2016
- 2017

Sub-Category

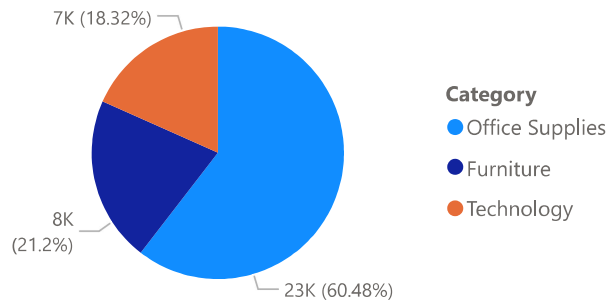
- Accessories
- Appliances
- Art
- Binders
- Bookcases
- Chairs
- Copiers
- Envelopes



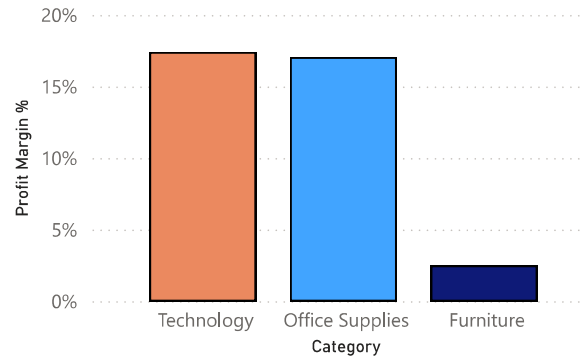
Total Sales by Year



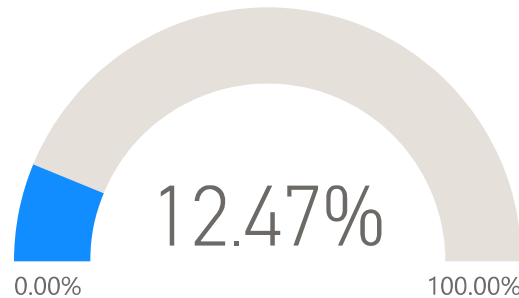
Total Quantity by Category



Profit Margin % by Category



Profit Margin %



286.40K

Sum of Profit

2.30M

Sum of Sales

38K

Sum of Quantity

15.62%

Average Discount