

Credit Card Transaction Report

Q4

Q3

Q2

Q1

week_start_date

All

Revenue

55M

Trans Amount

45M

Total Interest

7.8...

Count

655.7K

Silver

Blue

Gold

Platinum

F

M

Medium Income

Low Income

High Income

| card_category | Sum of Revenue | Sum of total_trans_amt | Sum of interest_earned |
|---------------|----------------|------------------------|------------------------|
|---------------|----------------|------------------------|------------------------|

| | | | |
|------|----------|----------|--------------|
| Blue | 46139398 | 36957875 | 64,95,887.74 |
|------|----------|----------|--------------|

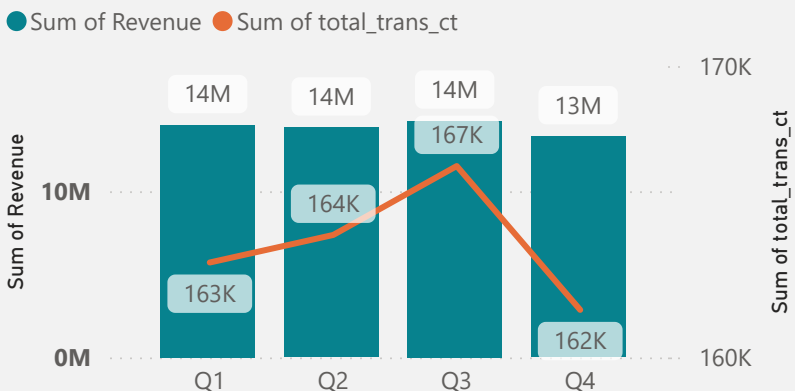
| | | | |
|------|---------|---------|-------------|
| Gold | 2454072 | 2024078 | 3,73,784.16 |
|------|---------|---------|-------------|

| | | | |
|----------|---------|--------|-------------|
| Platinum | 1135608 | 953314 | 1,61,629.05 |
|----------|---------|--------|-------------|

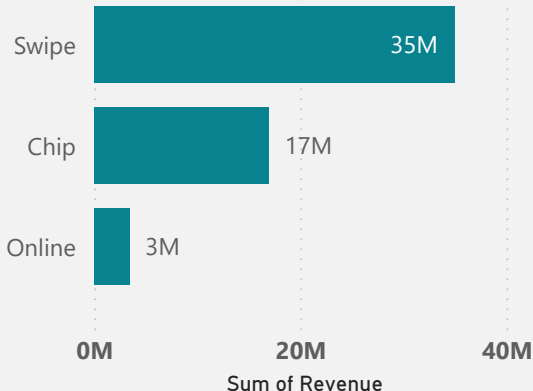
| | | | |
|--------|---------|---------|-------------|
| Silver | 5586332 | 4586746 | 8,12,081.28 |
|--------|---------|---------|-------------|

| | | | |
|--------------|-----------------|-----------------|---------------------|
| Total | 55315410 | 44522013 | 78,43,382.23 |
|--------------|-----------------|-----------------|---------------------|

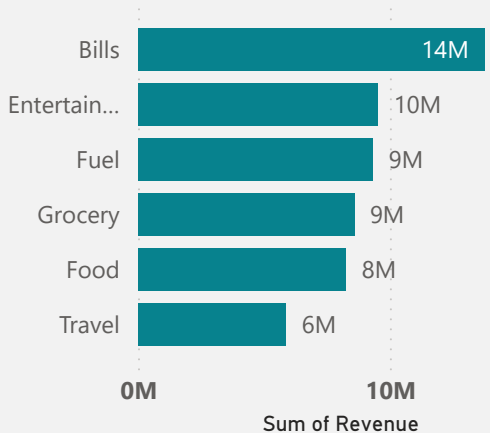
QTR Revenue and total trans count



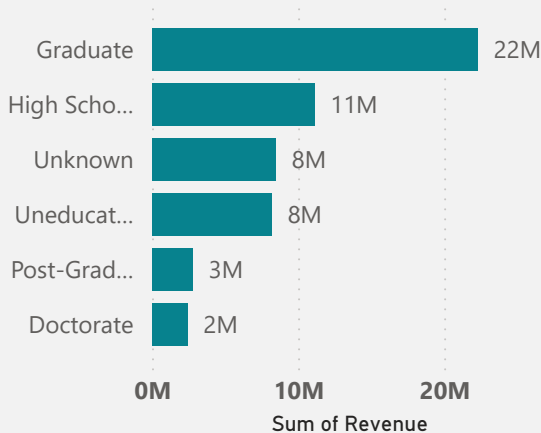
Revenue by Use Chip



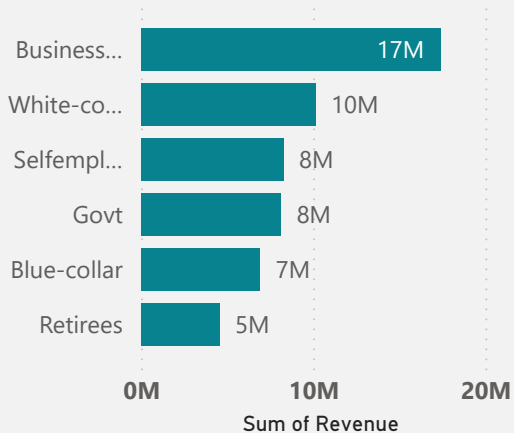
Revenue by Expenditure type



Revenue by Education



Revenue by Customer Job



Revenue by Card Category

