

# Test Summary Report

STR



## **Domino's Pizza** **Application**



Ilan Golan

Tzach Cohen

1.	<a href="#">Purpose</a>	1
2.	<a href="#">Application Overview</a>	1
3.	<a href="#">Testing Scope</a>	1
4.	<a href="#">Matrics</a>	2 - 4
5.	<a href="#">Types of testing preformed</a>	6
6.	<a href="#">Test Environment</a>	7
7.	<a href="#">Recommendation</a>	7 - 8
8.	<a href="#">Conclusion</a>	8
9.	<a href="#">Bug List</a>	9 - 10
10.	<a href="#">Bugs Report</a>	11 - 60

---

## 1. **Propose**

The purpose of the STR document we are doing, is to gather and summarize all the tests we performed and the results we received following the test. The document will be arranged in a structured way and divided into categories in order to convey in an orderly and clear manner the bugs we found to Domino's developers.

---

## 2. **Application Overview**

The proposed of Domino's Pizza App aims to provide customers a convenient and seamless way to order their favorite pizzas and other menu items. The application can be downloaded through the google store on android devices and through Apple Store on iPhone devices .The App is enhance the overall customer experience by offering a user friendly and simple interface and a range of features that make ordering fast, easy to operate, and personalized customer preferences.

---

## 3. **Testing Scope**

In our testing scope we made for the Domino's Pizza App we first checked the main functions that without them the application cannot work as expected. We checked as well the most common functions that we thought would be used by the end users. Then we tried to cover various aspects such as usability, security, and performance to verify they meet the expected standards

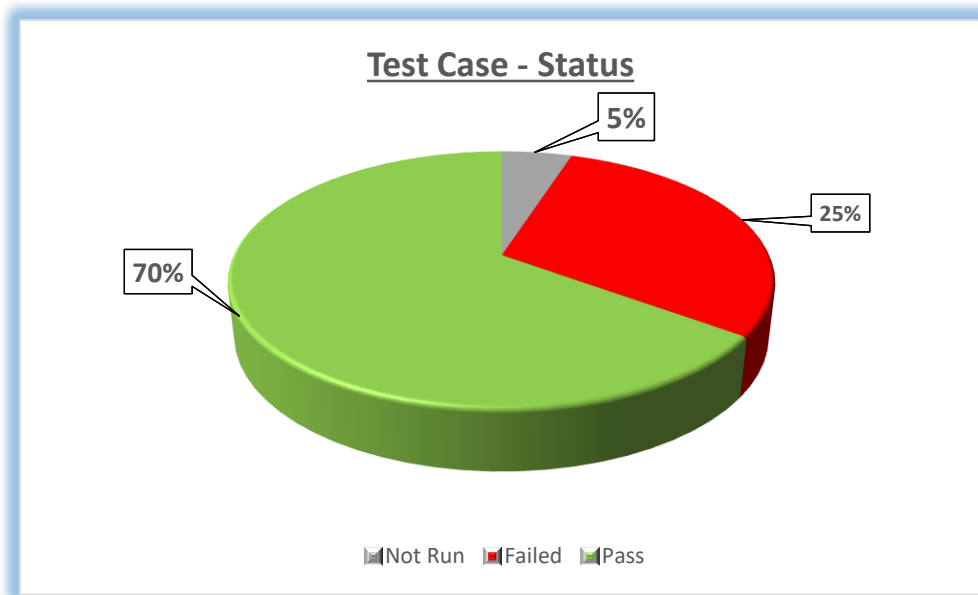
---

4.

## Metrics

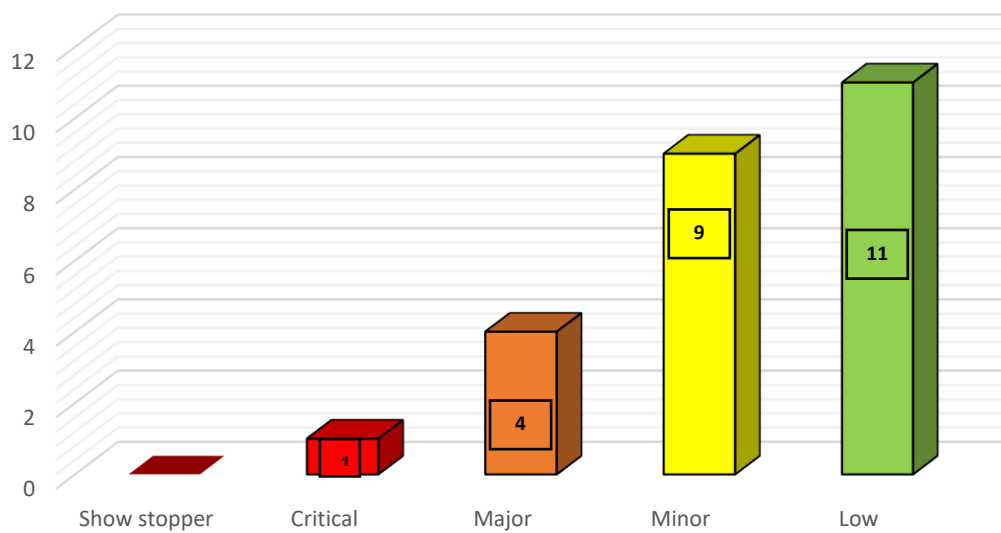
### Test Cases Status

Pass	Failed	Not Run	Total
70	25	5	100



**Severity Bugs – Status**

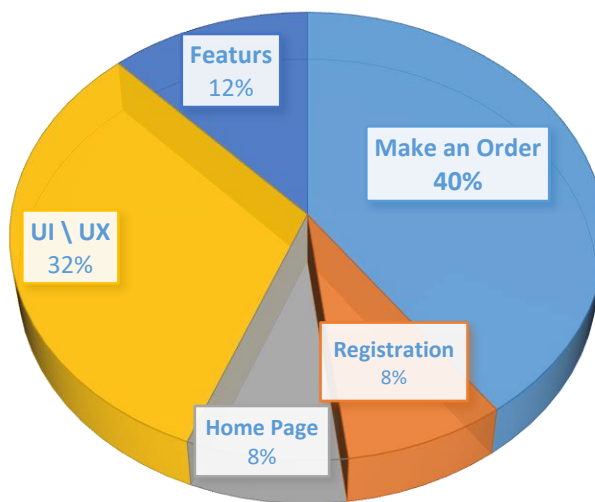
S1 – Show Stopper	S2 – Critical	S3 – Major	S4 – Minor	S5 – Low
0	1	4	9	11

**All Bugs Severity**

### Defect Distribution - Module Wise

	Make an Order	Registration	Home Page	UI \ UX	Features	<u>Total</u>
S1 – Show Stopper						
S2 – Critical		1				1
S3 – Major	2	1		1		4
S4 – Minor	3		2	3	1	9
S5 – Low	5			4	2	11
<u>Total</u>	10	2	2	8	3	25

### DEFECT DISTRIBUTION



---

## 5. Types of testing performed

These are the type of tests we performed to make sure the App works properly :

- a. **Functionality Testing**: Verify that all features and functionalities of the App are working as intended. ordering pizzas, customizing toppings, adding/removing items, selecting drinks checking out and more.
  - b. **Sanity testing**: Quickly verifying that the most critical functionalities are working as expected.
  - c. **Usability Testing**: Testing the user interface and user experience to ensure it is intuitive, easy to navigate, and user-friendly, Checking for consistency in design elements, layout, and color schemes across the App.
  - d. **Compatibility Testing**: Testing the app on various devices, operating systems, and browsers to ensure compatibility and proper functionality across different platforms (iOS, Android).
  - e. **Performance Testing**: Evaluating the app's response time, speed, and scalability under different user loads to ensure it can handle peak usage times without performance degradation.
  - f. **Security Testing**: Identifying and fixing potential security vulnerabilities to protect customer data, payment information, and sensitive details on the App.
  - g. **Accessibility Testing**: Verify that the App meets accessibility guidelines, including support for screen readers, proper color contrast, and keyboard navigation.
  - h. **Localization and Internationalization Testing**: Ensuring the App is accessible to users with disabilities, following accessibility guidelines and standards.
  - i. **Load Testing**: Evaluating the App's performance under heavy user loads to identify and resolve potential Problems.
  - j. **Smoking Testing**: Conducting a quick set of tests to ensure critical functionalities are working before a more comprehensive test run.
-

---

## 6. Test Environment

We tested the application according to test areas including:

- a. Checking the "One click pizza" Area.
  - b. Checking the "הזמנה עם קופון" Area.
  - c. Checking the "הזמנה רגילה" Area.
  - c. Checking the "סל קניות" Area.
  - c. Checking the "מעקב אחר הזמנה" Area.
  - c. Checking the "אזור אישי" Area.
- 

## 7. Recommendation

- a. Cancellation of 2 advertisements that appear after loading the application.
  - b. Allows to view the meal menu item without entering a delivery address
  - c. The images that appear on the home page should be links, so that they can be ordered by clicking on them.
  - d. Place the login option in a visible place on the home page.
  - e. Improve the page for filling out details for delivery so that the results will be compatible with the search - if you search for a city that start with the "A" letter, only the that begin with the letter A will appear.
  - f. Improve the page for filling out details for delivery so that clicking on the city and street fields will open a menu that shows all the available options.
  - g. Making sure to write a uniform text without spelling errors, without jumps in the ceremony, unequal spaces.
  - h. Improving the loading time of the pages on the site
-



---

## 8. Conclusion

Following the tests we performed on the Domino's Pizza App in order to verify that the application works as expected, we found a large number of bugs issues. However, except one critical bug in the personal area that doesn't allow to registering with a new user name for the application from an Android device, the severity of the rest of the bugs are range between major to low level and allows the customer to continuous work normal in most of the functions that the site contain .

At the bottom line - The customer can make any order he wants from the existing menu.

As a result, I recommended releasing the App.

---

## 9. Bug List

1. [TI-1](#) An advertisement window pops up while loading the application including Unnecessary features.
2. [TI-2](#) Unable to register with new username to the Application.
3. [TI-3](#) The registration window does not appear on the home page and is difficult to find
4. [TI-4](#) Unable to insert correct street name to delivery from "בארות יצחק"
5. [TI-5](#) Submitting job applications without prior conditions.
6. [TI-6](#) Incorrect street name to delivery on "אודים" city.
7. [TI-7](#) It is not possible to place an order with delivery to the city of Herzliya.
8. [TI-8](#) Search results are not displayed according to the letter entered
9. [TI-9](#) The same street name appears twice in the search results ("מ" latter).
10. [TI-10](#) The same street name appears twice in the search results ("ב" latter).

11. [TI-11](#) There is an option to chose only one streed name in "אורה" city.
  12. [TI-12](#) A black window that enlarges the text is opens while I scroll up and down at the hybrid part of the App.
  13. [TI-13](#) Text slides out from the white frame
  14. [TI-14](#) Black text on black background.
  15. [TI-15](#) An accessibility icon remains on the side of the screen while scrolling.
  16. [TI-16](#) Unequal spaces in text.
  17. [TI-17](#) Unequal font size .
  18. [TI-18](#) The accessibility page is not responsive.
  19. [TI-19](#) There is no prevention to make an order to an address that doesn't exist.
  20. [TI-20](#) There is no option the change the street,house number fields After performing an action of returning to the previous page.
  21. [TI-21](#) The delivery fee is counted as a product in the shopping cart.
  22. [TI-22](#) Incorrect street name to delivery on "אלישמע" city.
  23. [TI-23](#) On the page for chosing the delivery hour, the last hour shown doesn't follow the others.
  24. [TI-24](#) The image of the meals on the home page are not links and cant be chosen.
  25. [TI-25](#) A missing image in the drink menu.
-

## 10.

**Bug Report**

**[TI-25] [A missing image in the drink menu.](#)** Created: 02/Aug/23 Updated: 02/Aug/23

<b>Status:</b>	To Do
<b>Project:</b>	<a href="#">Domino's App-Tzach&amp;Ilan</a>
<b>Components:</b>	None
<b>Affects versions:</b>	None
<b>Fix versions:</b>	None

<b>Type:</b>	Bug	<b>Priority:</b>	Lowest
<b>Reporter:</b>	<a href="#">tzach.2012</a>	<b>Assignee:</b>	<a href="#">Ilan golan</a>
<b>Resolution:</b>	Unresolved	<b>Votes:</b>	0
<b>Labels:</b>	None		
<b>Remaining Estimate:</b>	Not Specified		
<b>Time Spent:</b>	Not Specified		
<b>Original estimate:</b>	Not Specified		
<b>Environment:</b>	<a href="#">Browse</a> Chrome <a href="#">Operating System</a> Android <a href="#">Device</a> Galaxy A71		

## Attachments:



## Description

Steps to Reproduce

1. Applload the application.
2. Click on the "הזמנה רגילה" button.
3. Click on the "משלוח עתידי" button.
4. Insert a correct values to the fields.
5. Choose an hour for delivery.
6. Choose the "משפחתית+תוספת+שתיה" meal.

Actual Result

Missing image of "Cola Zero" in the drink menu

Expected Result

The image of "Cola Zero" will display in the drink menu

**[TI-24] The image of the meals on the home page are not linkes and cant be choosen** Created: 02/Aug/23 Updated: 02/Aug/23

<b>Status:</b>	To Do
<b>Project:</b>	<a href="#">Domino's App-Tzach&amp;Ilan</a>
<b>Components:</b>	None
<b>Affects versions:</b>	None
<b>Fix versions:</b>	None

<b>Type:</b>	Bug	<b>Priority:</b>	Low
<b>Reporter:</b>	<a href="#">tzach.2012</a>	<b>Assignee:</b>	<a href="#">Ilan golan</a>
<b>Resolution:</b>	Unresolved	<b>Votes:</b>	0
<b>Labels:</b>	None		
<b>Remaining Estimate:</b>	Not Specified		
<b>Time Spent:</b>	Not Specified		
<b>Original estimate:</b>	Not Specified		
<b>Environment:</b>	<a href="#">Browse</a> Chrome <a href="#">Operating System</a> Android <a href="#">Device</a> Galaxy A71		

## Attachments:



## Description

Steps to Reproduce

1. Appload the application.
2. You will see the image that change on the home page.
3. Try to click on one of the meal that in the image

Actual Result

It is not possible to click on the image and send it to the shopping cart.

Expected Result

Click on one of the image and will send it to the shopping cart.

**[TI-23] On the page for choosing the delivery hour, the last hour shown does not follow the others** Created: 02/Aug/23 Updated: 02/Aug/23

<b>Status:</b>	To Do
<b>Project:</b>	<a href="#">Domino's App-Tzach&amp;Ilan</a>
<b>Components:</b>	None
<b>Affects versions:</b>	None
<b>Fix versions:</b>	None

<b>Type:</b>	Bug	<b>Priority:</b>	Lowest
<b>Reporter:</b>	<a href="#">tzach.2012</a>	<b>Assignee:</b>	<a href="#">Ilan golan</a>
<b>Resolution:</b>	Unresolved	<b>Votes:</b>	0
<b>Labels:</b>	None		
<b>Remaining Estimate:</b>	Not Specified		
<b>Time Spent:</b>	Not Specified		
<b>Original estimate:</b>	Not Specified		
<b>Environment:</b>	<a href="#">Browse</a> Chrome <a href="#">Operating System</a> Android <a href="#">Device</a> Galaxy A71		

## Attachments:



## Description

Steps to Reproduce

1. Appload the application.
2. Click on the "הזמנה רגילה" button.
3. Click on the "משלוח עתידי" button.
4. Insert a correct values to the fields.
5. Scroll down to the last hour for delivery.
6. Notice the last hour that appear.

Actual Result

The last hour shown is inconsistent

Expected Result

All delivery hours will be at equal time intervals.



**[TI-22] Incorrect streed name to delivery on "אלישבע" city** Created: 02/Aug/23 Updated: 02/Aug/23

<b>Status:</b>	To Do
<b>Project:</b>	<a href="#">Domino's App-Tzach&amp;Ilan</a>
<b>Components:</b>	None
<b>Affects versions:</b>	None
<b>Fix versions:</b>	None

<b>Type:</b>	Bug	<b>Priority:</b>	Lowest
<b>Reporter:</b>	<a href="#">tzach.2012</a>	<b>Assignee:</b>	<a href="#">Ilan golan</a>
<b>Resolution:</b>	Unresolved	<b>Votes:</b>	0
<b>Labels:</b>	None		
<b>Remaining Estimate:</b>	Not Specified		
<b>Time Spent:</b>	Not Specified		
<b>Original estimate:</b>	Not Specified		
<b>Environment:</b>	<a href="#">Browse</a> Chrome <a href="#">Operating System</a> Android <a href="#">Device</a> Galaxy A71		

Attachments:



## Description

Steps to Reproduce

1. Appload the application.
2. Click on the "הזמנה רגילה" button.
3. Click on the "משלוח עתידי" button.
4. Insert to the city field the name "אלישמע".
5. Write on the street field the "ל" latter.

Actual Result

There is 2 unreal and identical streets that shows up - "להתקשר לפני".

Expected Result

Only correct street will display.

**[TI-21] The delivery fee is counted as a product in the shopping cart**

Created: 02/Aug/23 Updated: 02/Aug/23

<b>Status:</b>	To Do
<b>Project:</b>	<a href="#">Domino's App-Tzach&amp;Ilan</a>
<b>Components:</b>	None
<b>Affects versions:</b>	None
<b>Fix versions:</b>	None

<b>Type:</b>	Bug	<b>Priority:</b>	Low
<b>Reporter:</b>	<a href="#">tzach.2012</a>	<b>Assignee:</b>	<a href="#">Ilan golan</a>
<b>Resolution:</b>	Unresolved	<b>Votes:</b>	0
<b>Labels:</b>	None		
<b>Remaining Estimate:</b>	Not Specified		
<b>Time Spent:</b>	Not Specified		
<b>Original estimate:</b>	Not Specified		
<b>Environment:</b>	<a href="#">Browse</a> Chrome <a href="#">Operating System</a> Android <a href="#">Device</a> Galaxy A71		

## Attachments:



## Description

Steps to Reproduce

1. Appload the application.
2. Click on the "הזמנה רגילה" button.
3. Click on the "משלוח עתידי" button.
4. Insert a correct values to the fields.
5. choose an hour for delivery.
6. Choose the "משפחתית+תוספת+שתיה" meal.
7. Notice the number that appear in the shopping cart.

Actual Result

The number that appears in the shopping cart is incorrect, the delivery is counted as a product.

There are 2 products in the shopping cart and it says there are 3.

Expected Result

The delivery will not be considered as a product in the shopping cart.

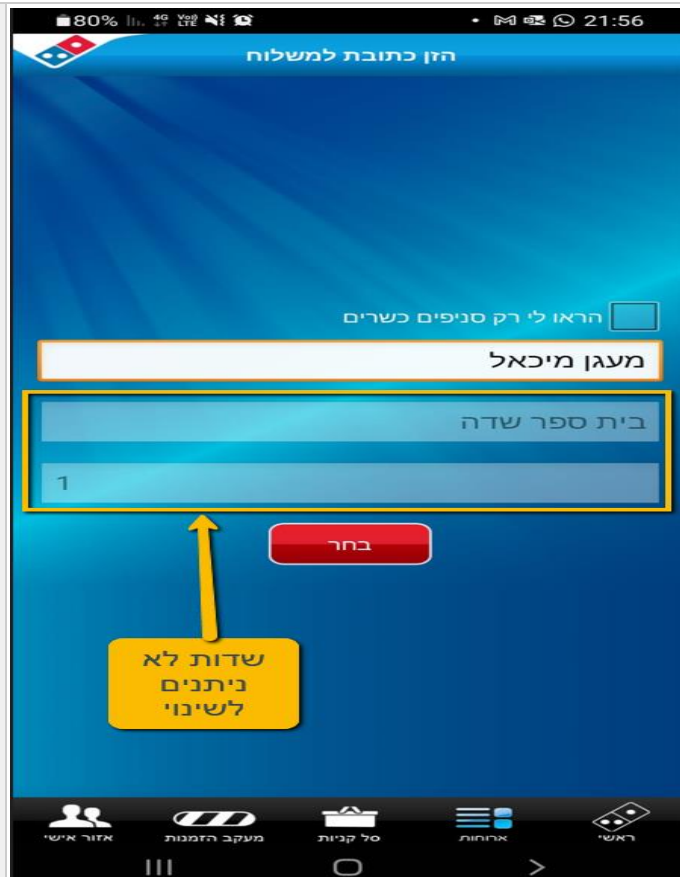
**[TI-20] There is no option the change the street and house number fields After performing an action of returning to the previous page**

Created: 02/Aug/23 Updated: 02/Aug/23

<b>Status:</b>	To Do
<b>Project:</b>	<a href="#">Domino's App-Tzach&amp;Ilan</a>
<b>Components:</b>	None
<b>Affects versions:</b>	None
<b>Fix versions:</b>	None

<b>Type:</b>	Bug	<b>Priority:</b>	Low
<b>Reporter:</b>	<a href="#">tzach.2012</a>	<b>Assignee:</b>	<a href="#">Ilan golan</a>
<b>Resolution:</b>	Unresolved	<b>Votes:</b>	0
<b>Labels:</b>	None		
<b>Remaining Estimate:</b>	Not Specified		
<b>Time Spent:</b>	Not Specified		
<b>Original estimate:</b>	Not Specified		
<b>Environment:</b>	<a href="#">Browse</a> Chrome <a href="#">Operating System</a> Android <a href="#">Device</a> Galaxy A71		

## Attachments:



## Description

Steps to Reproduce

1. Appload the application.
2. Click on the "הזמנה רגילה" button.
3. Click on the "משלוח עתידי" button.
4. Insert a correct values to the fields.
5. Click on the "בחר" button.
6. Return to the previous page.
7. Try to Insert a deferent values to the street, house number fields.

Actual Result

1. The values inside the field cannot be changed.
2. Click on the city field are delete all the values

Expected Result

All fields will be available for changing the values.

**[TI-19] There is no prevention to make an order to an address that doesn't exist** Created: 02/Aug/23 Updated: 02/Aug/23

<b>Status:</b>	To Do
<b>Project:</b>	<a href="#">Domino's App-Tzach&amp;Ilan</a>
<b>Components:</b>	None
<b>Affects versions:</b>	None
<b>Fix versions:</b>	None

<b>Type:</b>	Bug	<b>Priority:</b>	Medium
<b>Reporter:</b>	<a href="#">tzach.2012</a>	<b>Assignee:</b>	<a href="#">Ilan golan</a>
<b>Resolution:</b>	Unresolved	<b>Votes:</b>	0
<b>Labels:</b>	None		
<b>Remaining Estimate:</b>	Not Specified		
<b>Time Spent:</b>	Not Specified		
<b>Original estimate:</b>	Not Specified		
<b>Environment:</b>	<a href="#">Browse</a> Chrome <a href="#">Operating System</a> Android <a href="#">Device</a> Galaxy A71		

## Attachments:



## Description

Steps to Reproduce

1. Appload the application.
2. Click on the "הזמנה רגילה" button.
3. Click on the "משלוח" button.
4. Insert to the city field the name "מעגן מיכאל".
5. Insert to the street field the latter "כללי".
6. Insert to the house number field the value "585"

Actual Result

There is no prevention to continue to the next payment page.

Expected Result

1. An error message will appear
2. It will not be possible to move to the next page



**[TI-18] [The accessibility page is not responsive](#)** Created: 02/Aug/23 Updated: 02/Aug/23

<b>Status:</b>	To Do
<b>Project:</b>	<a href="#">Domino's App-Tzach&amp;Ilan</a>
<b>Components:</b>	None
<b>Affects versions:</b>	None
<b>Fix versions:</b>	None

<b>Type:</b>	Bug	<b>Priority:</b>	Lowest
<b>Reporter:</b>	<a href="#">tzach.2012</a>	<b>Assignee:</b>	<a href="#">Ilan golan</a>
<b>Resolution:</b>	Unresolved	<b>Votes:</b>	0
<b>Labels:</b>	None		
<b>Remaining Estimate:</b>	Not Specified		
<b>Time Spent:</b>	Not Specified		
<b>Original estimate:</b>	Not Specified		
<b>Environment:</b>	<a href="#">Browse</a> Chrome <a href="#">Operating System</a> Android <a href="#">Device</a> Galaxy A71		

## Attachments:



## Description

Steps to Reproduce

1. Appload the application.
2. Click on the "אזור אישי" button on the bottom of the page from your left.
3. Click on the "תנאי שימוש ומדיניות הגבלה" button.
4. Scroll down until you notice the dominos link painted in blue and click on it.
5. Click on Chrome option.
6. Scroll down to the bottom of the page.
7. Click on the "הצגת נגישות" button.

Actual Result

1. The text is slide out from the white frame.
2. Unequal spaces between some part in the text.

Expected Result

Spaces between the text will be equal.

[TI-17] [Unequal font size](#) Created: 02/Aug/23 Updated: 02/Aug/23

<b>Status:</b>	To Do
<b>Project:</b>	<a href="#">Domino's App-Tzach&amp;Ilan</a>
<b>Components:</b>	None
<b>Affects versions:</b>	None
<b>Fix versions:</b>	None

<b>Type:</b>	Bug	<b>Priority:</b>	Lowest
<b>Reporter:</b>	<a href="#">tzach.2012</a>	<b>Assignee:</b>	<a href="#">Ilan golan</a>
<b>Resolution:</b>	Unresolved	<b>Votes:</b>	0
<b>Labels:</b>	None		
<b>Remaining Estimate:</b>	Not Specified		
<b>Time Spent:</b>	Not Specified		
<b>Original estimate:</b>	Not Specified		
<b>Environment:</b>	<a href="#">Browse</a> Chrome <a href="#">Operating System</a> Android <a href="#">Device</a> Galaxy A71		

## Attachments:



## Description

Steps to Reproduce

1. Appload the application.
2. Click on the "אזור אישי" button on the bottom of the page from your left.
3. Click on the "תנאי שימוש ומדיניות הגבלה" button.
4. Scroll up and down.

Actual Result

The font text is unequal In some part of the page.

Expected Result

Font size will be equal.

**[TI-16] Unequal spaces in text** Created: 02/Aug/23 Updated: 02/Aug/23

<b>Status:</b>	To Do
<b>Project:</b>	<a href="#">Domino's App-Tzach&amp;Ilan</a>
<b>Components:</b>	None
<b>Affects versions:</b>	None
<b>Fix versions:</b>	None

<b>Type:</b>	Bug	<b>Priority:</b>	Lowest
<b>Reporter:</b>	<a href="#">tzach.2012</a>	<b>Assignee:</b>	<a href="#">Ilan golan</a>
<b>Resolution:</b>	Unresolved	<b>Votes:</b>	0
<b>Labels:</b>	None		
<b>Remaining Estimate:</b>	Not Specified		
<b>Time Spent:</b>	Not Specified		
<b>Original estimate:</b>	Not Specified		
<b>Environment:</b>	<a href="#">Browse</a> Chrome <a href="#">Operating System</a> Android <a href="#">Device</a> Galaxy A71		

## Attachments:



## Description

Steps to Reproduce

1. Appload the application.
2. Click on the "אזור אישי" button on the bottom of the page from your left.
3. Click on the "תנאי שימוש ומדיניות הגבלה" button.
4. Scroll up and down.

Actual Result

There are large spaces between the number and the text

Expected Result

The spaces between the numbers and the text will be equal.

**[TI-15] An accessibility icon remains on the side of the screen while scrolling** Created: 02/Aug/23 Updated: 02/Aug/23

<b>Status:</b>	To Do
<b>Project:</b>	<a href="#">Domino's App-Tzach&amp;Ilan</a>
<b>Components:</b>	None
<b>Affects versions:</b>	None
<b>Fix versions:</b>	None

<b>Type:</b>	Bug	<b>Priority:</b>	Lowest
<b>Reporter:</b>	<a href="#">tzach.2012</a>	<b>Assignee:</b>	<a href="#">Ilan golan</a>
<b>Resolution:</b>	Unresolved	<b>Votes:</b>	0
<b>Labels:</b>	None		
<b>Remaining Estimate:</b>	Not Specified		
<b>Time Spent:</b>	Not Specified		
<b>Original estimate:</b>	Not Specified		
<b>Environment:</b>	<a href="#">Browse</a> Chrome <a href="#">Operating System</a> Android <a href="#">Device</a> Galaxy A71		

## Attachments:



## Description

Steps to Reproduce

1. Appload the application.
2. Click on the "אזור אישי" button on the bottom of the page from your left.
3. Click on the "תנאי שימוש ומדיניות הגבלה" button.
4. Scroll up and down.

Actual Result

The accessibility icon always appears on the side of the screen.

Expected Result

The icon will remain in a static place at the top or at the bottom of the page.



[TI-14] **Black text on black background** Created: 02/Aug/23 Updated: 02/Aug/23

<b>Status:</b>	To Do
<b>Project:</b>	<a href="#">Domino's App-Tzach&amp;Ilan</a>
<b>Components:</b>	None
<b>Affects versions:</b>	None
<b>Fix versions:</b>	None

<b>Type:</b>	Bug	<b>Priority:</b>	Low
<b>Reporter:</b>	<a href="#">tzach.2012</a>	<b>Assignee:</b>	<a href="#">Ilan golan</a>
<b>Resolution:</b>	Unresolved	<b>Votes:</b>	0
<b>Labels:</b>	None		
<b>Remaining Estimate:</b>	Not Specified		
<b>Time Spent:</b>	Not Specified		
<b>Original estimate:</b>	Not Specified		
<b>Environment:</b>	<a href="#">Browse</a> Chrome <a href="#">Operating System</a> Android <a href="#">Device</a> Galaxy A71		

## Attachments:



## Description

Steps to Reproduce

1. Appload the application.
2. Click on the "אזור אישי" button on the bottom of the page from your left.
3. Click on the "תנאי שימוש ומדיניות הגבלה" button.
4. Scroll down until you notice the dominos link painted in blue and click on it.
5. Click on Chrome option.

Actual Result

The text is painted black on dark background and it almost invisible .

Expected Result

The text will display in bright color.

[TI-13] [Text slides out from the white frame](#) Created: 02/Aug/23 Updated: 02/Aug/23

<b>Status:</b>	To Do
<b>Project:</b>	<a href="#">Domino's App-Tzach&amp;Ilan</a>
<b>Components:</b>	None
<b>Affects versions:</b>	None
<b>Fix versions:</b>	None

<b>Type:</b>	Bug	<b>Priority:</b>	Low
<b>Reporter:</b>	<a href="#">tzach.2012</a>	<b>Assignee:</b>	<a href="#">Ilan golan</a>
<b>Resolution:</b>	Unresolved	<b>Votes:</b>	0
<b>Labels:</b>	None		
<b>Remaining Estimate:</b>	Not Specified		
<b>Time Spent:</b>	Not Specified		
<b>Original estimate:</b>	Not Specified		
<b>Environment:</b>	<a href="#">Browse</a> Chrome <a href="#">Operating System</a> Android <a href="#">Device</a> Galaxy A71		

## Attachments:



## Description

Steps to Reproduce

1. Applload the application.
2. Click on the "אזור אישי" button on the bottom of the page from your left.
3. Click on the "תנאי שימוש ומדיניות הגבלה" button.
4. Scroll down until you notice the dominos link painted in blue and click on it.
5. Click on Chrome option.

Actual Result

The text is slides out to the left side of the white frame.

Expected Result

The text will display inside the frame without any sliding out.

**[TI-12] A black window that enlarges the text is opens while I scroll up and down at the hybrid part of the App** Created: 02/Aug/23 Updated: 02/Aug/23

<b>Status:</b>	To Do
<b>Project:</b>	<a href="#">Domino's App-Tzach&amp;Ilan</a>
<b>Components:</b>	None
<b>Affects versions:</b>	None
<b>Fix versions:</b>	None

<b>Type:</b>	Bug	<b>Priority:</b>	Low
<b>Reporter:</b>	<a href="#">tzach.2012</a>	<b>Assignee:</b>	<a href="#">Ilan golan</a>
<b>Resolution:</b>	Unresolved	<b>Votes:</b>	0
<b>Labels:</b>	None		
<b>Remaining Estimate:</b>	Not Specified		
<b>Time Spent:</b>	Not Specified		
<b>Original estimate:</b>	Not Specified		
<b>Environment:</b>	<a href="#">Browse</a> Chrome <a href="#">Operating System</a> Android <a href="#">Device</a> Galaxy A71		

## Attachments:



## Description

Steps to Reproduce

1. Appload the application.
2. Click on the "אזור אישי" button on the bottom of the page from your left.
3. Click on the "תנאי שימוש ומדיניות הגבלה" button.
4. Scroll down until you notice the dominos link painted in blue and click on it.
5. Click on Chrome option.
6. Scroll up and down.

Actual Result

A black window that increases the text appears every time I touch the screen

Expected Result

Scrolling up and down without any window will show up.

**[TI-11] There is an option to choose only one streed name in "אורח" city** Created: 02/Aug/23 Updated: 02/Aug/23

<b>Status:</b>	To Do
<b>Project:</b>	<a href="#">Domino's App-Tzach&amp;Ilan</a>
<b>Components:</b>	None
<b>Affects versions:</b>	None
<b>Fix versions:</b>	None

<b>Type:</b>	Bug	<b>Priority:</b>	Lowest
<b>Reporter:</b>	<a href="#">tzach.2012</a>	<b>Assignee:</b>	<a href="#">Ilan golan</a>
<b>Resolution:</b>	Unresolved	<b>Votes:</b>	0
<b>Labels:</b>	None		
<b>Remaining Estimate:</b>	Not Specified		
<b>Time Spent:</b>	Not Specified		
<b>Original estimate:</b>	Not Specified		
<b>Environment:</b>	<a href="#">Browse</a> Chrome <a href="#">Operating System</a> Android <a href="#">Device</a> Galaxy A71		

## Attachments:



## Description

Steps to Reproduce

1. Appload the application.
2. Click on the "הזמנה רגילה" button.
3. Click on the "משלוח עתידי" button.
4. Insert to the city field the name "אורה".
5. Try to Insert a street name to the field.

Actual Result

Typing on the letter "מ" is the only option to choose street

Expected Result

More street selection options will appear.



**[TI-10] The same street name appears twice in the search results ("ב" latter)** Created: 02/Aug/23 Updated: 02/Aug/23

<b>Status:</b>	To Do
<b>Project:</b>	<a href="#">Domino's App-Tzach&amp;Ilan</a>
<b>Components:</b>	None
<b>Affects versions:</b>	None
<b>Fix versions:</b>	None

<b>Type:</b>	Bug	<b>Priority:</b>	Lowest
<b>Reporter:</b>	<a href="#">tzach.2012</a>	<b>Assignee:</b>	<a href="#">Ilan golan</a>
<b>Resolution:</b>	Unresolved	<b>Votes:</b>	0
<b>Labels:</b>	None		
<b>Remaining Estimate:</b>	Not Specified		
<b>Time Spent:</b>	Not Specified		
<b>Original estimate:</b>	Not Specified		
<b>Environment:</b>	<a href="#">Browse</a> Chrome <a href="#">Operating System</a> Android <a href="#">Device</a> Galaxy A71		

## Attachments:



## Description

Steps to Reproduce

1. Appload the application.
2. Click on the "הזמנה רגילה" button.
3. Click on the "משלוח עתידי" button.
4. Insert to the city field the name "אור יהודה".
5. Insert to the street field the latter "ב".

Actual Result

Notice than "בן גוריון" Street appears twice at the serch result

Expected Result

"בן גוריון" Street will display will appear only once

**[TI-9] The same street name appears twice in the search results ("נ" latter)** Created: 02/Aug/23 Updated: 02/Aug/23

<b>Status:</b>	To Do
<b>Project:</b>	<a href="#">Domino's App-Tzach&amp;Ilan</a>
<b>Components:</b>	None
<b>Affects versions:</b>	None
<b>Fix versions:</b>	None

<b>Type:</b>	Bug	<b>Priority:</b>	Lowest
<b>Reporter:</b>	<a href="#">tzach.2012</a>	<b>Assignee:</b>	<a href="#">Ilan golan</a>
<b>Resolution:</b>	Unresolved	<b>Votes:</b>	0
<b>Labels:</b>	None		
<b>Remaining Estimate:</b>	Not Specified		
<b>Time Spent:</b>	Not Specified		
<b>Original estimate:</b>	Not Specified		
<b>Environment:</b>	<a href="#">Browse</a> Chrome <a href="#">Operating System</a> Android <a href="#">Device</a> Galaxy A71		

## Attachments:



## Description

Steps to Reproduce

1. Applload the application.
2. Click on the "הזמנה רגילה" button.
3. Click on the "משלוח עתידי" button.
4. Insert to the city field the name "אור יהודה".
5. Insert to the street field the latter "מ".

Actual Result

Notice than "משה דיין" Street appears twice at the serch result

Expected Result

"משה דיין" Street will display will appear only once

**[TI-8] [Search results are not displayed according to the letter entered](#)**

Created: 02/Aug/23 Updated: 02/Aug/23

<b>Status:</b>	To Do
<b>Project:</b>	<a href="#">Domino's App-Tzach&amp;Ilan</a>
<b>Components:</b>	None
<b>Affects versions:</b>	None
<b>Fix versions:</b>	None

<b>Type:</b>	Bug	<b>Priority:</b>	Low
<b>Reporter:</b>	<a href="#">tzach.2012</a>	<b>Assignee:</b>	<a href="#">Ilan golan</a>
<b>Resolution:</b>	Unresolved	<b>Votes:</b>	0
<b>Labels:</b>	None		
<b>Remaining Estimate:</b>	Not Specified		
<b>Time Spent:</b>	Not Specified		
<b>Original estimate:</b>	Not Specified		
<b>Environment:</b>	<a href="#">Browse</a> Chrome <a href="#">Operating System</a> Android <a href="#">Device</a> Galaxy A71		

## Attachments:



## Description

Steps to Reproduce

1. Applload the application.
2. Click on the "הזמנה רגילה" button.
3. Click on the "משלוח עתידי" button.
4. Write on the city field the "ד" latter.

Actual Result

Only the city's that contain the latter "ד" in the middle of the name is display

Expected Result

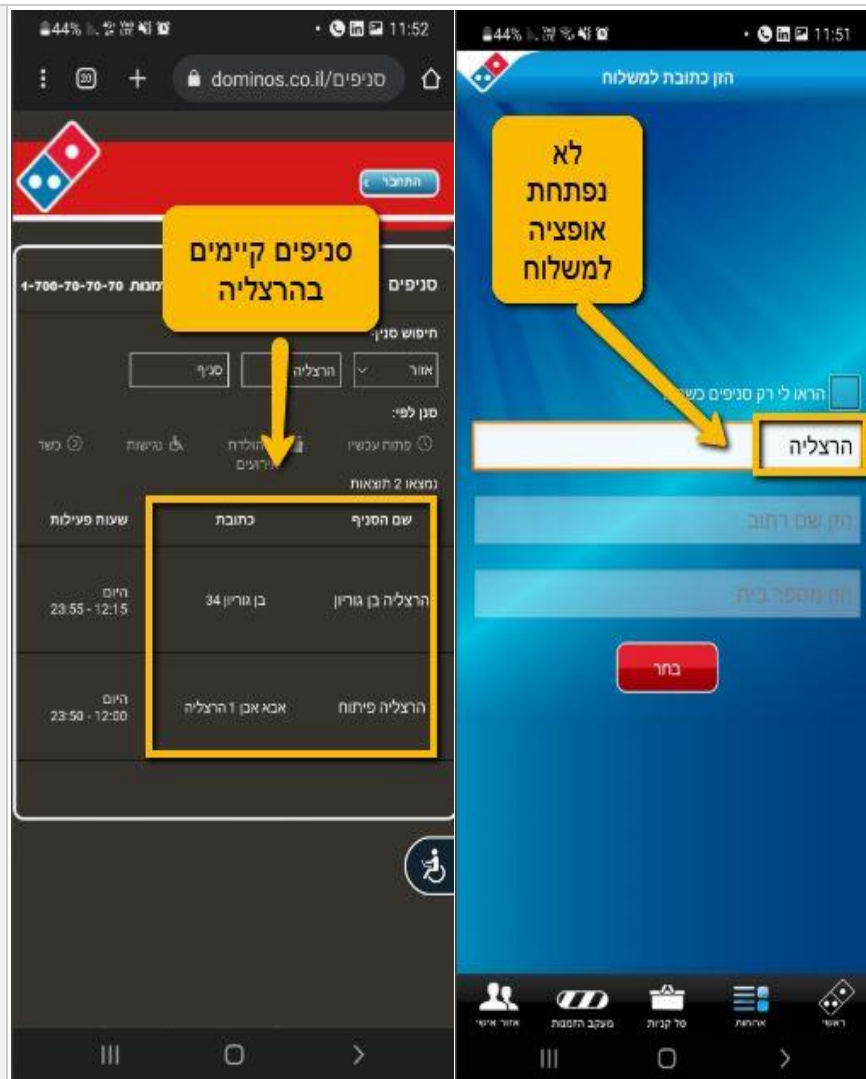
Only the correct city that start with the "ד" latter will display

**[TI-7] [It is not possible to place an order with delivery to the city of Herzliya](#)** Created: 02/Aug/23 Updated: 02/Aug/23

<b>Status:</b>	To Do
<b>Project:</b>	<a href="#">Domino's App-Tzach&amp;Ilan</a>
<b>Components:</b>	None
<b>Affects versions:</b>	None
<b>Fix versions:</b>	None

<b>Type:</b>	Bug	<b>Priority:</b>	Medium
<b>Reporter:</b>	<a href="#">tzach.2012</a>	<b>Assignee:</b>	<a href="#">Ilan golan</a>
<b>Resolution:</b>	Unresolved	<b>Votes:</b>	0
<b>Labels:</b>	None		
<b>Remaining Estimate:</b>	Not Specified		
<b>Time Spent:</b>	Not Specified		
<b>Original estimate:</b>	Not Specified		
<b>Environment:</b>	<a href="#">Browse</a> Chrome <a href="#">Operating System</a> Android <a href="#">Device</a> Galaxy A71		

## Attachments:



## Description

Steps to Reproduce

1. Applload the application.
2. Click on the "הזמנה רגילה" button.
3. Click on the "משלוח עתידי" button.
4. Insert to the city field the name "הרצליה".

Actual Result

There is no option to choose "הרצליה" city .

Expected Result

The city "הרצליה", "הרצליה פיתוח" option will be available to choose for delivery



[TI-6] [Incorrect streed name to delivery on "אודים" city](#) Created:

02/Aug/23 Updated: 02/Aug/23

<b>Status:</b>	To Do
<b>Project:</b>	<a href="#">Domino's App-Tzach&amp;Ilan</a>
<b>Components:</b>	None
<b>Affects versions:</b>	None
<b>Fix versions:</b>	None

<b>Type:</b>	Bug	<b>Priority:</b>	Low
<b>Reporter:</b>	<a href="#">tzach.2012</a>	<b>Assignee:</b>	<a href="#">Ilan golan</a>
<b>Resolution:</b>	Unresolved	<b>Votes:</b>	0
<b>Labels:</b>	None		
<b>Remaining Estimate:</b>	Not Specified		
<b>Time Spent:</b>	Not Specified		
<b>Original estimate:</b>	Not Specified		
<b>Environment:</b>	<a href="#">Browse</a> Chrome <a href="#">Operating System</a> Android <a href="#">Device</a> Galaxy A71		

## Attachments:



## Description

Steps to Reproduce

1. Applload the application.
2. Click on the "הזמנה רגילה" button.
3. Click on the "משלוח עתידי" button.
4. Insert to the city field the name "אודים".
5. Write on the street field the "ב" latter .

Actual Result

There is 2 unreal streets that shows up - "בדיקה", "בדיקה" .

Expected Result

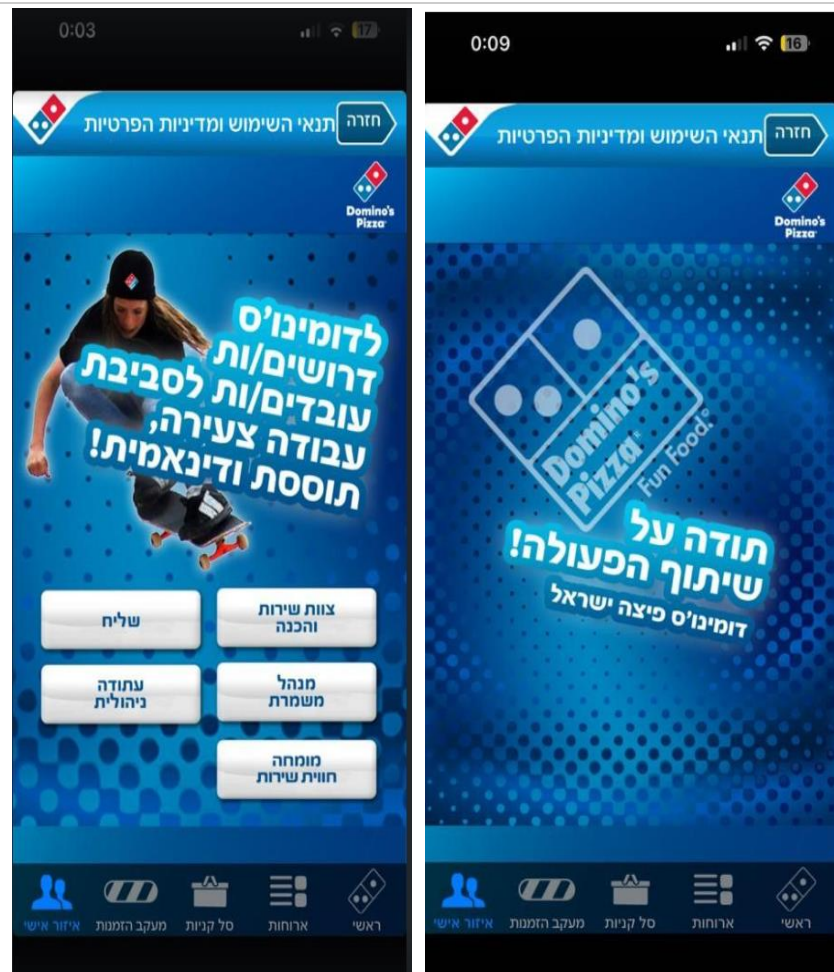
Only the correct street will display

**[TI-5] [Submitting job applications without prior conditions.](#)** Created: 02/Aug/23 Updated: 03/Aug/23 Due: 02/Aug/23

<b>Status:</b>	To Do
<b>Project:</b>	<a href="#">Domino's App-Tzach&amp;Ilan</a>
<b>Components:</b>	None
<b>Affects versions:</b>	None
<b>Fix versions:</b>	None

<b>Type:</b>	Bug	<b>Priority:</b>	Lowest
<b>Reporter:</b>	<a href="#">Ilan Golan</a>	<b>Assignee:</b>	<a href="#">tzach.2012</a>
<b>Resolution:</b>	Unresolved	<b>Votes:</b>	0
<b>Labels:</b>	None		
<b>Remaining Estimate:</b>	Not Specified		
<b>Time Spent:</b>	Not Specified		
<b>Original estimate:</b>	Not Specified		
<b>Environment:</b>	<a href="#">Browse</a> Chrome <a href="#">Operating System</a> IOS17 <a href="#">Device</a> Iphone 13		

## Attachments:



## Description

Steps to Reproduce

1. Enter the Dominos Pizza application on the iPhone.
2. Access the personal area from the bottom left.
3. Go to the terms of use and privacy policy.
4. Scroll down almost to the middle of the page until you see a blue link ([www.dominis.co.il](http://www.dominis.co.il)) and click on it.
5. Scroll down to the end and click on 'Careers.'
6. Click on any job you want (it will take you to the same place) and enter incorrect and illogical details. Finally, press 'Submit.'
7. Fill in the details and submit.

Actual Result

All functions lead to the same page

Expected Result

Clicking on any of the functions will lead to the requested page

**[TI-4] Unable to insert correct streed name to delivery from " בארות יצחק**

Created: 02/Aug/23 Updated: 02/Aug/23

<b>Status:</b>	To Do
<b>Project:</b>	<a href="#">Domino's App-Tzach&amp;Ilan</a>
<b>Components:</b>	None
<b>Affects versions:</b>	None
<b>Fix versions:</b>	None

<b>Type:</b>	Bug	<b>Priority:</b>	Medium
<b>Reporter:</b>	<a href="#">tzach.2012</a>	<b>Assignee:</b>	<a href="#">Ilan golan</a>
<b>Resolution:</b>	Unresolved	<b>Votes:</b>	0
<b>Labels:</b>	None		
<b>Remaining Estimate:</b>	Not Specified		
<b>Time Spent:</b>	Not Specified		
<b>Original estimate:</b>	Not Specified		
<b>Environment:</b>	<a href="#">Browse</a> Chrome <a href="#">Operating System</a> Android <a href="#">Device</a> Galaxy A71		

## Attachments:



## Description

Steps to Reproduce

1. Appload the application.
2. Click on the "הזמנה רגילה" button.
3. Click on the "משלוח עתידי" button.
4. Insert to the city field the name "בארות יצחק".
5. Notice than the Street names are not display.

Actual Result

There is only 3 unreal streets that shows up - "לצאת לשער", "לצלצל לפני", "הערות".

Expected Result

All the correct street at "בארות יצחק" will display

**[TI-3] The registration window does not appear on the home page and is difficult to find** Created: 02/Aug/23 Updated: 02/Aug/23

<b>Status:</b>	To Do
<b>Project:</b>	<a href="#">Domino's App-Tzach&amp;Ilan</a>
<b>Components:</b>	None
<b>Affects versions:</b>	None
<b>Fix versions:</b>	None

<b>Type:</b>	Bug	<b>Priority:</b>	Medium
<b>Reporter:</b>	<a href="#">tzach.2012</a>	<b>Assignee:</b>	<a href="#">Ilan golan</a>
<b>Resolution:</b>	Unresolved	<b>Votes:</b>	0
<b>Labels:</b>	None		
<b>Remaining Estimate:</b>	Not Specified		
<b>Time Spent:</b>	Not Specified		
<b>Original estimate:</b>	Not Specified		
<b>Environment:</b>	<a href="#">Browse</a> Chrome <a href="#">Operating System</a> Android <a href="#">Device</a> Galaxy A71		

## Attachments:



## Description

Steps to Reproduce

1. Applload the application.
2. Click on the "אזור אישי" button on the bottom of the page from your left.
3. Click on the "תנאי שימוש ומדיניות הגבלה" button.
4. Scroll down until you notice the dominos link painted in blue.
5. Notice the "www.dominos.co.il/מדיניות הפרטיות" link.
6. Click on the "תנאי שימוש ומדיניות הגבלה" button.
7. Click on the "התחבר" button at the top of the page from right .

Actual Result

Very hard to find do login area

Expected Result

Login area will be display at the home page in a visible place



**[TI-2] Unable to register with new username to the Application** Created:

02/Aug/23 Updated: 02/Aug/23

<b>Status:</b>	To Do
<b>Project:</b>	<a href="#">Domino's App-Tzach&amp;Ilan</a>
<b>Components:</b>	None
<b>Affects versions:</b>	None
<b>Fix versions:</b>	None

<b>Type:</b>	Bug	<b>Priority:</b>	High
<b>Reporter:</b>	<a href="#">tzach.2012</a>	<b>Assignee:</b>	<a href="#">Ilan golan</a>
<b>Resolution:</b>	Unresolved	<b>Votes:</b>	0
<b>Labels:</b>	None		
<b>Remaining Estimate:</b>	Not Specified		
<b>Time Spent:</b>	Not Specified		
<b>Original estimate:</b>	Not Specified		
<b>Environment:</b>	<a href="#">Browse</a> Chrome <a href="#">Operating System</a> Android <a href="#">Device</a> Galaxy A71		

## Attachments:

הרשמה לאתר

שם: Tzach

שם משפחה: Cohen

דוא"ל: tzach.2012@gmail.com

טלפון: 050 8887005

סיסמה: \*\*\*\*\*

סיסמה בשנית: \*\*\*\*\*

תאריך לידה: 6 06 1972

מאשר/ת קבלת פרסום כולל בהתאמה אישית של כל העדפותי ב-SMS, מייל וכל אמצעי אחר. אם אין ברצונך לקבל פרסום יש ללחוץ על לחצני השימוש מסומנים/ה לחצני השימוש

אישור

## Description

Steps to Reproduce

1. Applload the application.
2. Click on the "אזור אישי" button on the bottom of the page from your left.
3. Click on the "תנאי שימוש ומדיניות הגבלה" button.
4. Scroll down until you notice the dominos link painted in blue.
5. Click on the "www.dominos.co.il/פרטיות" link.
6. Click on the "תנאי שימוש ומדיניות הגבלה" button.
7. Click on the "הרשמה" button.
8. Inserc correct valus and password to the fields.
9. Click on the "אישור" button.

Actual Result

No responing, unsucessfully login

Expected Result

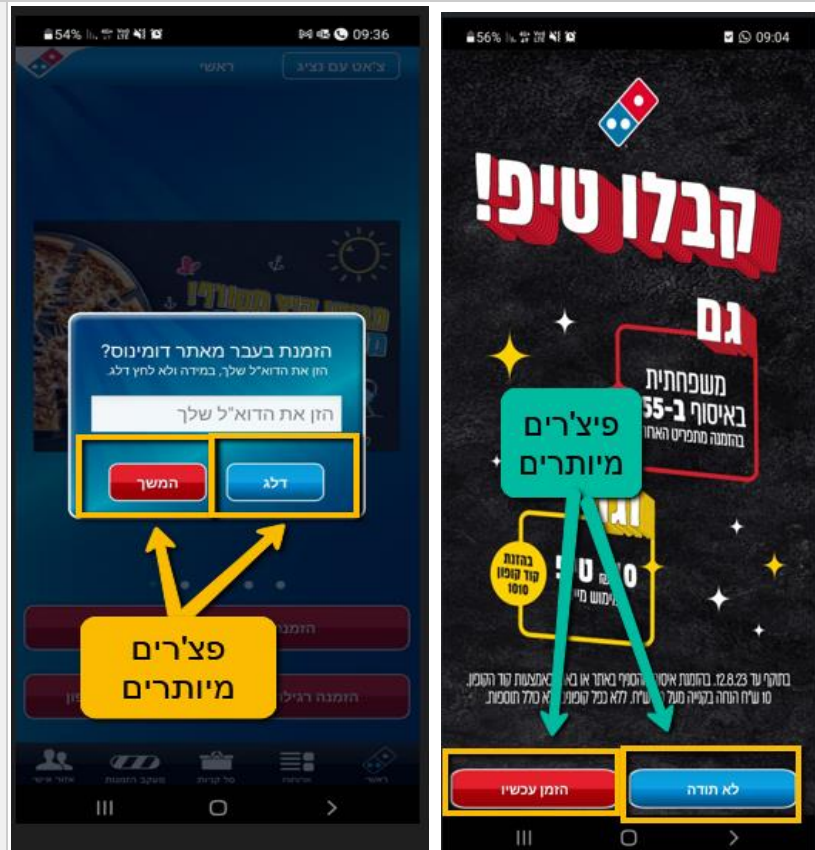
Successfully login with a new username .

**[TI-1] An advertisement window pops up while loading the application including Unnecessary features** . Created: 02/Aug/23 Updated: 02/Aug/23

<b>Status:</b>	To Do
<b>Project:</b>	<a href="#">Domino's App-Tzach&amp;Ilan</a>
<b>Components:</b>	None
<b>Affects versions:</b>	None
<b>Fix versions:</b>	None

<b>Type:</b>	Bug	<b>Priority:</b>	Low
<b>Reporter:</b>	<a href="#">tzach.2012</a>	<b>Assignee:</b>	<a href="#">Ilan golan</a>
<b>Resolution:</b>	Unresolved	<b>Votes:</b>	0
<b>Labels:</b>	None		
<b>Remaining Estimate:</b>	Not Specified		
<b>Time Spent:</b>	Not Specified		
<b>Original estimate:</b>	Not Specified		
<b>Environment:</b>	<a href="#">Browse</a> Chrome <a href="#">Operating System</a> Android <a href="#">Device</a> Galaxy A71		

## Attachments:



## Description

Steps to Reproduce

1. Go to Google store / Apple store (depend on your mobile type).
2. Download the Domino's Pizza App.
3. Appload the application.
4. Click on the "המשך" button.
5. Click on the "לא תודה" button.
6. Click on the "הזמן עכשיו" button.
7. Notice the pop-up window to fill in the email address.

Actual Result

Click on both buttons lead to pop-up window to fill in the email address .

Expected Result

This Unnecessary pop-up window will not show up.

Generated at Wed Jul 19 13:03:13 UTC 2023 by tzach.2012 using Jira 1001.0.0-SNAPSHOT#100232-sha1:304e1c75f7090ef87bc559436c8e571e4cfbf50c.