

HR Analytical Scorecard

KPI

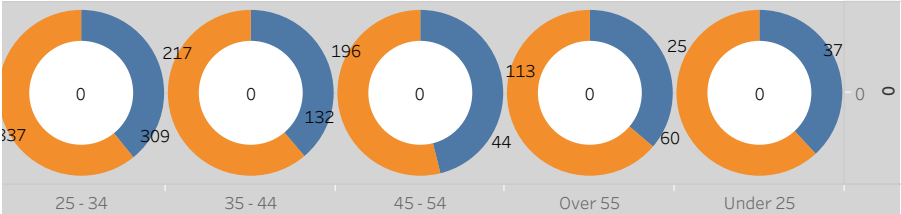
Active Employee	1,470
Attrition Rate	0
Attrition count	1,470
Avg. Age	37

Gender  
Female  
Male

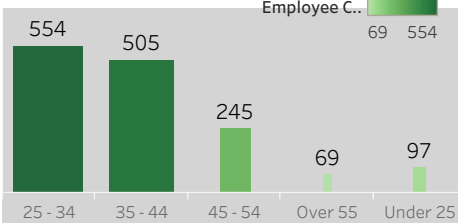
Attrition by Gender



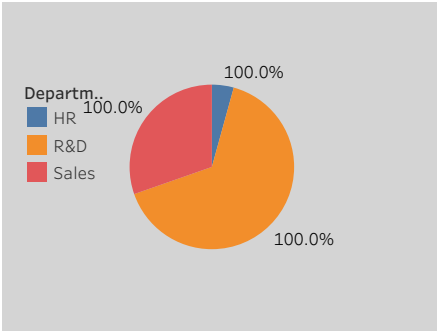
Attrition Rate by Gender for Different Age Group



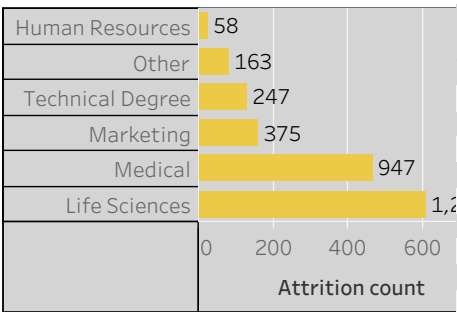
NO.of Employee by Age Group



Department Wise Attrition



Education Field wise Attrition



Job Satisfaction Rating

Job Role	Job Satisfaction			
	1	2	3	4
Healthcare Rep..	#####	#####	#####	#####
Human Resour..	#####	#####	#####	#####
Laboratory Tec..	#####	#####	#####	#####
Manager	#####	#####	#####	#####
Manufacturing ..	#####	#####	#####	#####
Research Direc..	#####	#####	#####	#####
Research Scien..	#####	#####	#####	#####
Sales Executive	#####	#####	#####	#####
Sales Represen..	#####	#####	#####	#####
Grand Total	#####	#####	#####	#####