

The Gapminder Dashboard

Interactive Controls

Checkbox: Continent

- ☐ New York City
- ☒ Montréal
- ☐ San Francisco

Allow user to filter for desired continent (e.g. Asia)

Filter: Sub-region

Select...

Allow user to filter for desired sub-region (e.g. Western Asia)

Filter: Country

Select...

Allow user to filter for desired country (e.g. China)

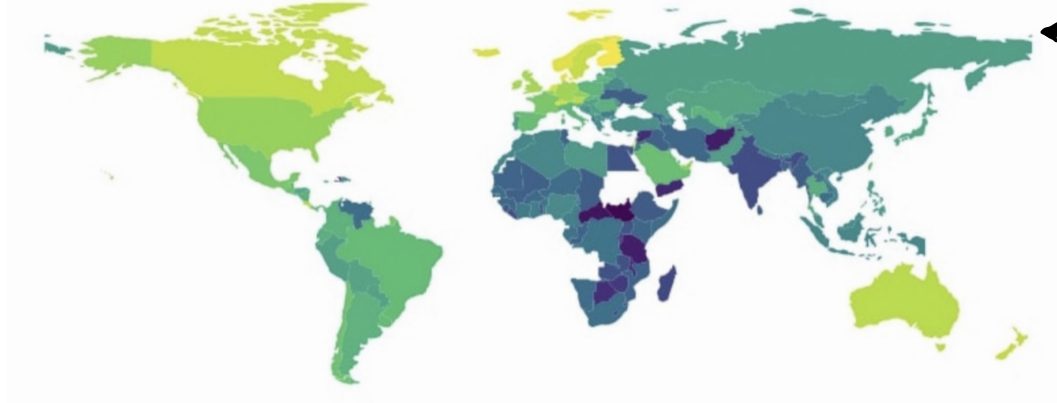
Slider: Year

0 5 10 15 20

Allow user to select a single year to visualize from slider

Display child mortality distribution for income groups, with a box for each filtered continent

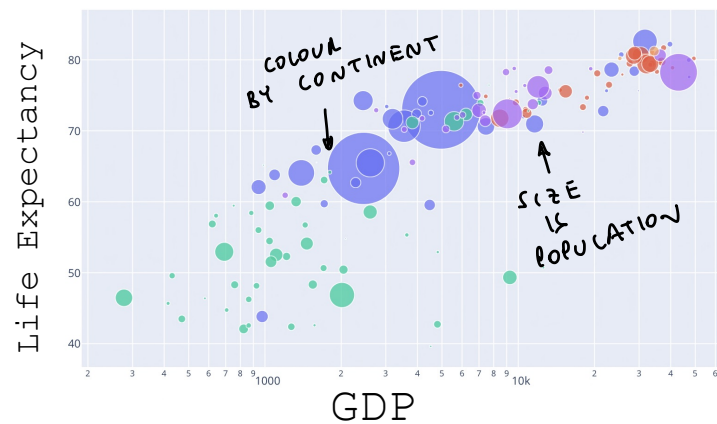
Visual: Life Expectancy by Country



Display life expectancy in a Map for the filtered continent, sub-region, country

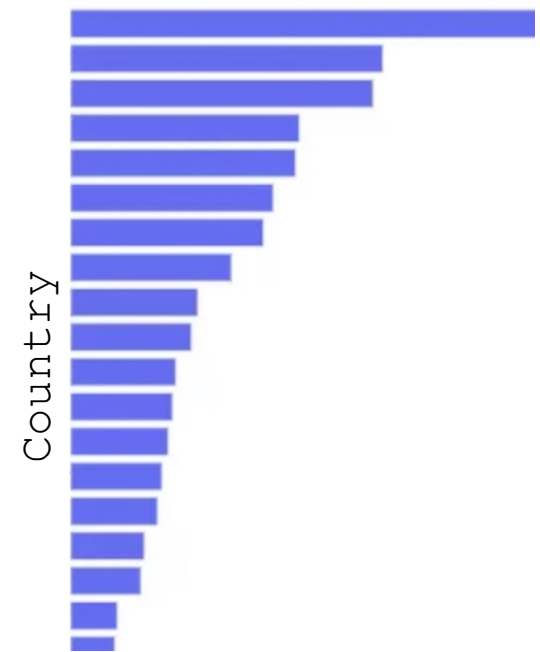
Shows top 10 life expectancies for filtered countries

Visual: GDP vs Life Expectancy



Bubble chart of GDP vs. Life Expectancy

Visual: Top 10 Countries



Life Expectancy

Visual: Child Mortality Dist.

