

Team 4 Dashboard

Date range: June 26 - June 28

Which tasks are going to be targeted from the next cycle with time estimates and owners (ie planning and who is going to own/work on each task)

1	🕒 Front End Import Page #177	 knaychuk	In Progress	▼
2	🕒 Create progress bar for dashboard #217	 aaan-gelina	In Progress	▼
3	🕒 Create add target hours #176	 cmagoke	In Progress	▼
4	🕒 Edit/Remove target hours #182	 cmagoke	In Progress	▼
▼ 1	🕒 Course Details for instrcutors #171	 Sumer26	To Do	▼
2	🕒 Course Details Department head #172	 Sumer26	To Do	▼
3	🕒 Add role-based access to login #184	 aaan-gelina	To Do	▼
4	🕒 Side Bar Permissions #181	 aaan-gelina	To Do	▼
5	🕒 Add all pages to side bar #180	 aaan-gelina	To Do	▼
6	🕒 Import Page - Convert CSV to JSON #183	 knaychuk	To Do	▼
7	🕒 Service Role Management #186	 Cleman25	To Do	▼

Burn-up chart (velocity)

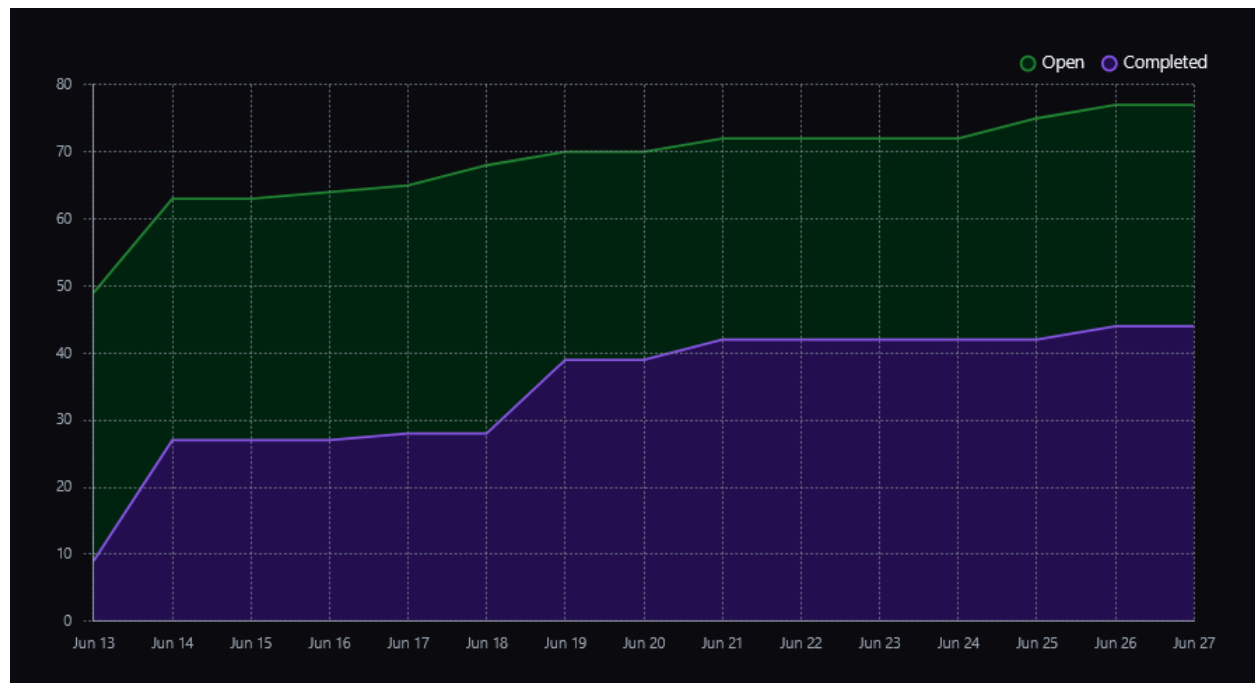


Table view of completed tasks on project board (by which username)

**Done but haven't merged to development branch yet*

1	🕒 Import Page Drag and Drop #187	👤 knaychuk	In Review
2	🕒 Sorting for staff list #189	👤 cmagoke	In Review
3	🕒 Link staff list to database #174	👤 cmagoke	In Review
4	🕒 Create filtering for staff list #175	👤 cmagoke	In Review
5	🕒 Import Page Modal #191	👤 knaychuk	In Review
6	🕒 Insert SEI Data Form #214	👤 knaychuk	In Review
7	🕒 Insert Workday Data Form #215	👤 knaychuk	In Review

Table view of in progress tasks on project board (by which username)

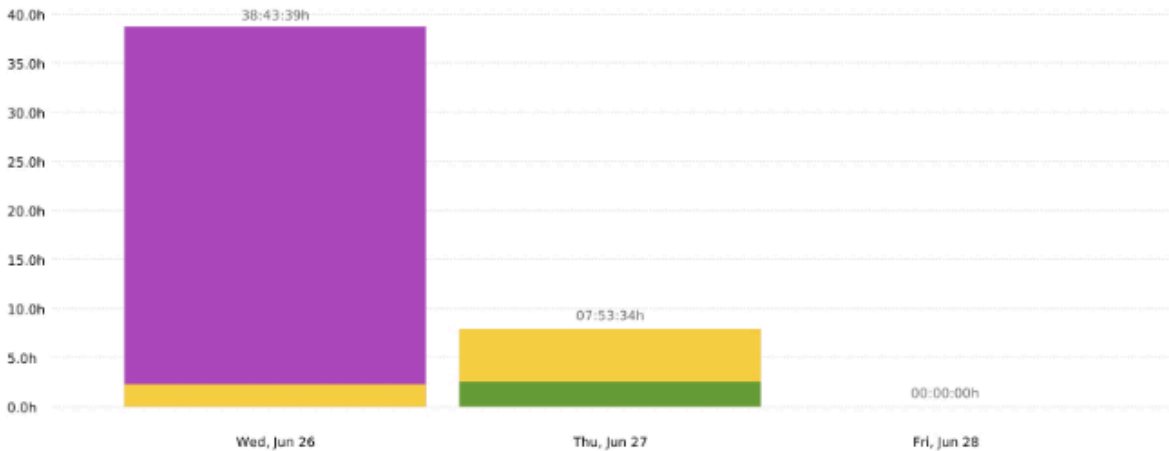
1	🕒 Front End Import Page #177	👤 knaychuk	In Progress
2	🕒 Create progress bar for dashboard #217	👤 aaan-gelina	In Progress
3	🕒 Create add target hours #176	👤 cmagoke	In Progress
4	🕒 Edit/Remove target hours #182	👤 cmagoke	In Progress

Summary report

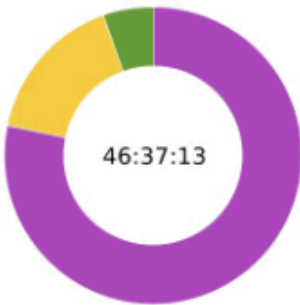


06/26/2024 - 06/28/2024

Total: 46:37:13 Billable: 00:00:00 Amount: USD0.00

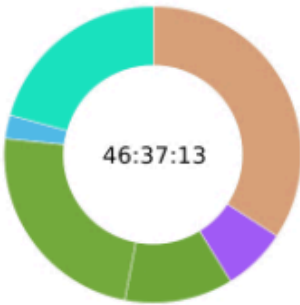


Project



Back End	02:32:36	5.46%
Front End	07:37:14	16.35%
Project Meeting	36:27:23	78.20%

Description



Feature-Import-Data	09:40:00	20.73%
Troubleshooting	01:11:19	2.55%
Feature-Staff List	11:02:36	23.69%
Environment Setup	05:30:00	11.80%
Dashboard Visualizations	03:15:00	6.97%
Feature-Course Details	15:58:18	34.26%

Project / Description	Duration	Amount
Back End	02:32:36	USD0.00
Feature-Staff List	02:32:36	0.00 USD
Front End	07:37:14	USD0.00
Troubleshooting	01:11:19	0.00 USD
Feature-Course Details	06:25:55	0.00 USD
Project Meeting	36:27:23	USD0.00
Feature-Import-Data	09:40:00	0.00 USD
Feature-Staff List	08:30:00	0.00 USD
Environment Setup	05:30:00	0.00 USD
Dashboard Visualizations	03:15:00	0.00 USD
Feature-Course Details	09:32:23	0.00 USD