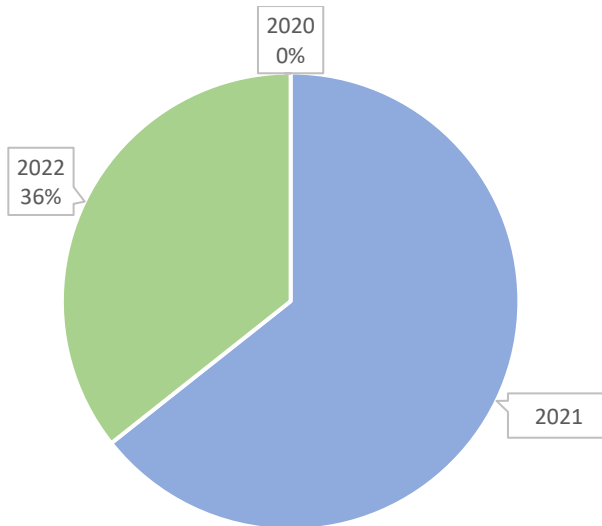


TOTAL VACCINATIONS FOR DIFFERENT COUNTRIES

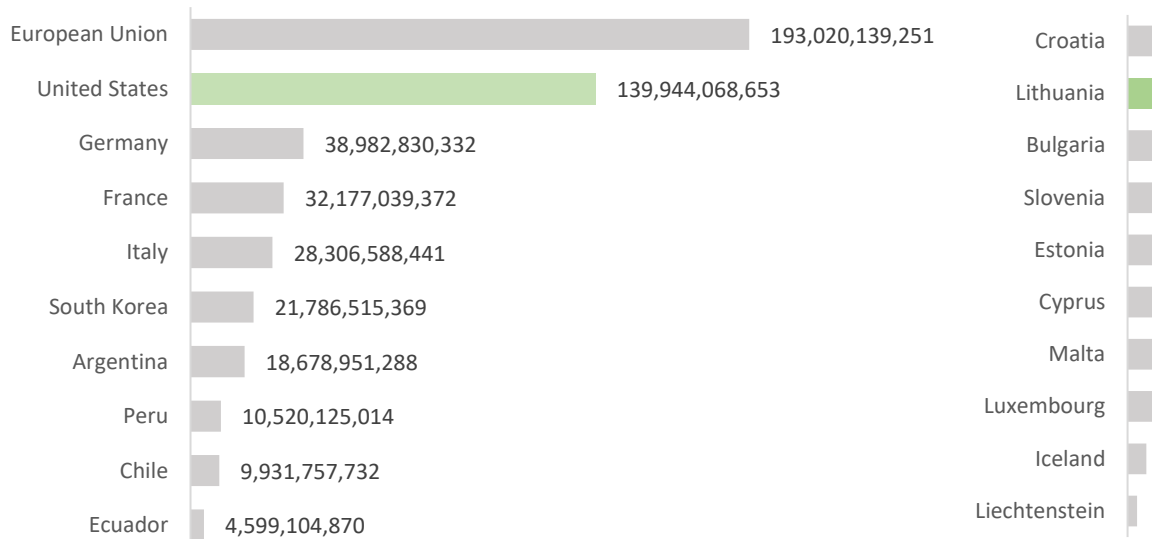
Vaccination by Year



Total Vaccinations



Top 10 Vaccinated Countries

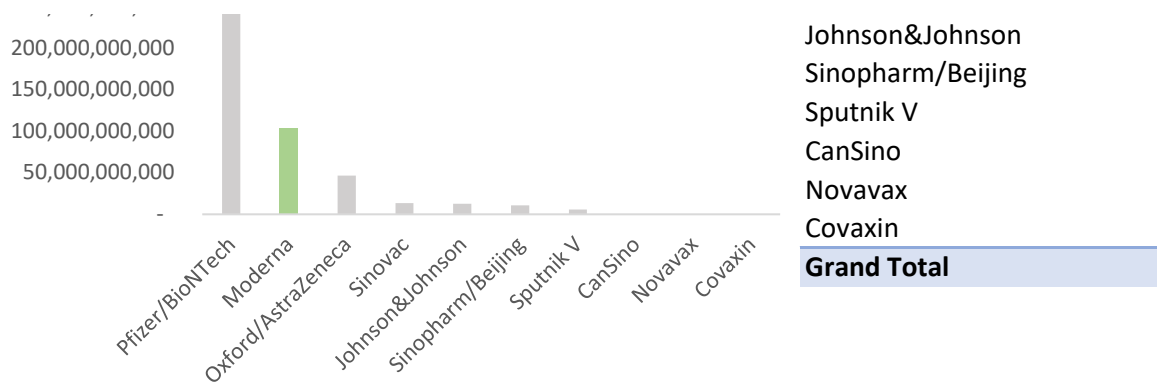


Most Administered Vaccines

350,000,000,000
300,000,000,000
250,000,000,000

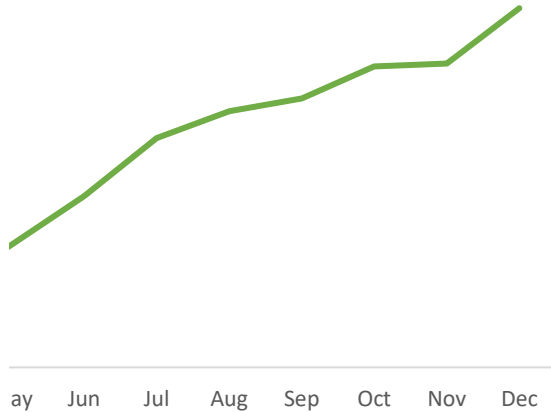
Sum of Total_Vaccinations Row Labels

Pfizer/BioNTech
Moderna
Oxford/AstraZeneca
Sinovac



DIFFERENT COUNTRIES

Vaccination by Month



Year

2020

2021

2022

Month

Jan

Feb

Mar

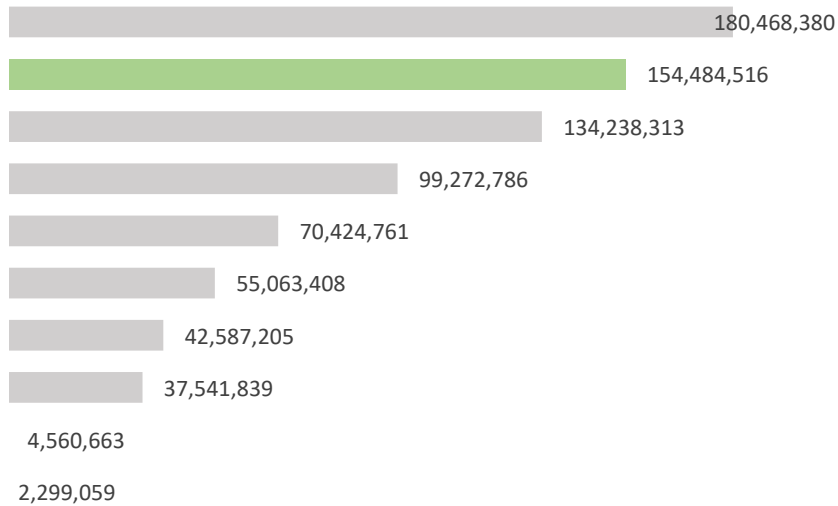
Apr

May

Jun

Jul

Bottom 10 Vaccinated Countries



Column Labels

	2,020	2,021	2,022	Grand Total
	1,435,939	221,779,191,671	123,055,327,427	344,835,955,037
	272	62,949,160,629	40,122,986,720	103,072,147,621
	35	33,129,349,247	13,322,160,215	46,451,509,497
	-	9,717,703,305	3,689,459,970	13,407,163,275

11	8,224,244,809	4,387,131,061	12,611,375,881
3	5,877,367,123	4,999,639,391	10,877,006,517
104,452	3,883,589,438	1,903,649,309	5,787,343,199
	169,535,949	101,861,726	271,397,675
-	309	8,267,804	8,268,113
-	2,604	968	3,572
1,540,712	345,730,145,084	191,590,484,591	537,322,170,387