

User Story

As a user

I'm able to create a new account:

so that I can login to my account

Wireframe:

PokéPal

☐ Trainer ☐ Nurse

Acceptance criteria:

- if E-mail already in use give a message: "E-mail already in use".
- if the password don't match give a message: "password don't match".
- if a user created an account login automatic.
- password has to be shown as " * ".

As a user

I'm able to login as a trainer or nurse

So that I can see my pokemons and place new ones

Wireframe:

PokéPal

☐ Trainer

☐ Nurse

Acceptance criteria:

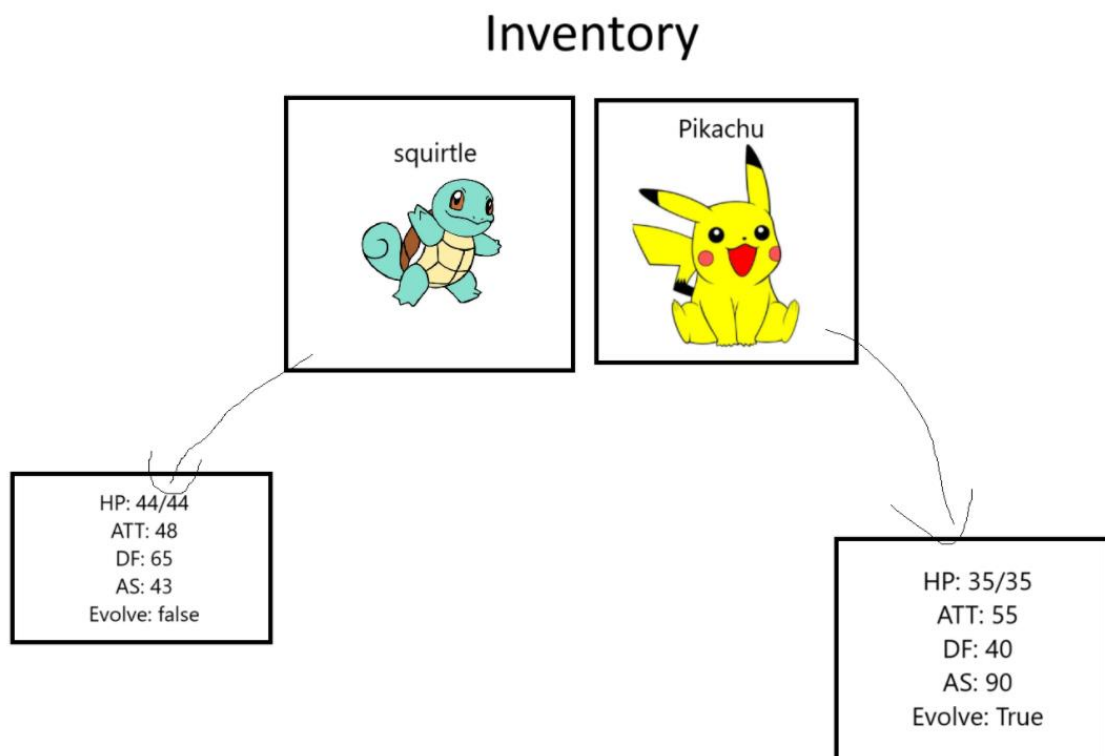
- if the user made a trainer account. then he can't login as a nurse.
- if the E-mail and the password don't match when he created an account.
Don't login and send a message: "Wrong E-mail or password".
- password has to be shown as " * ".

As a Trainer

I'm able to click on my pokemons

So that I can see their stats and health

Wireframe:



Acceptance criteria:

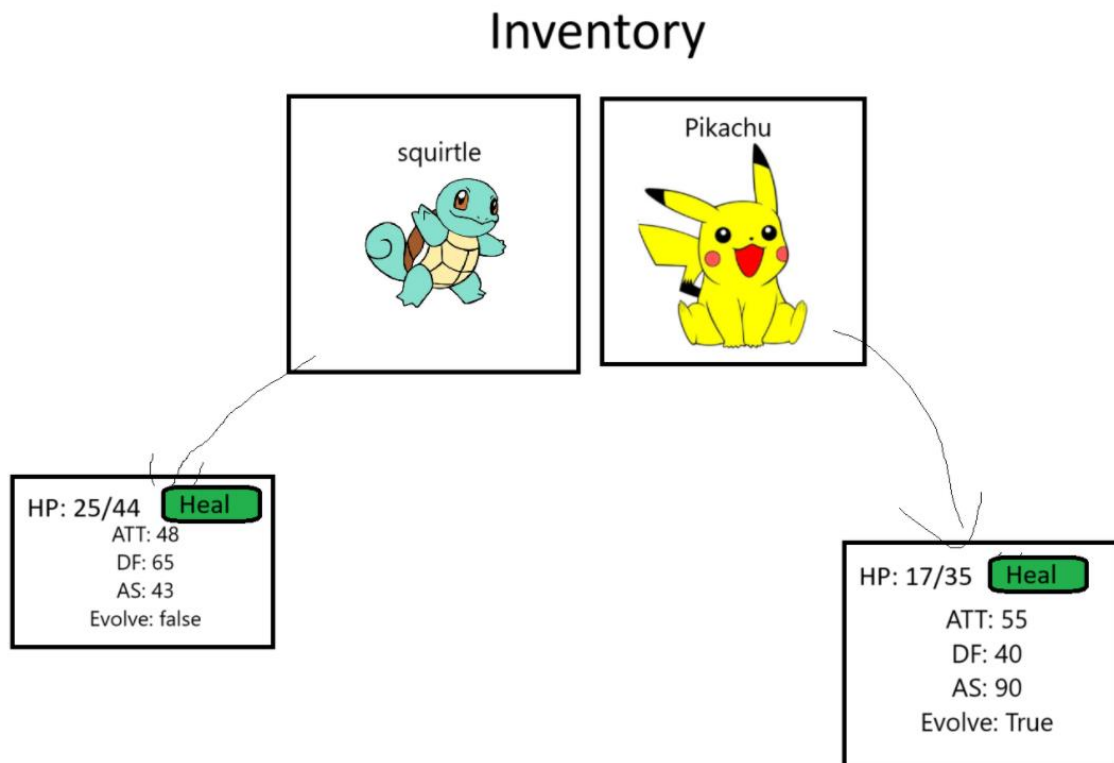
- can easy see all his pokemons
- see all their stats and if possible evolve them.

As a Trainer

I'm able to send my pokemons to the hospital

So that they can heal and return with full health.

Wireframe:



Acceptance criteria:

- can't send pokemons to the hospital when they are full health
- pokemon remove from the inventory when send to the hospital.


As a Trainer

I'm able to edit my calendar

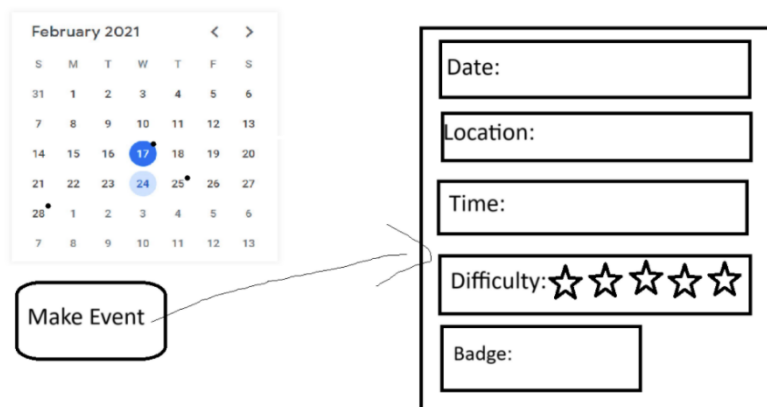
so that I can see when I have a new gym battle

Wireframe:

Calendar



Calendar



Acceptance criteria:

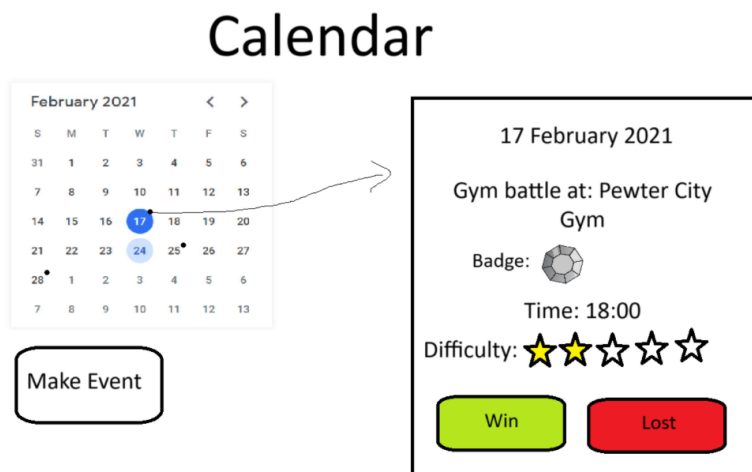
- can't have a gym battle at the same hour.
- trainer can make a new event and shown in the calendar.

As a trainer:

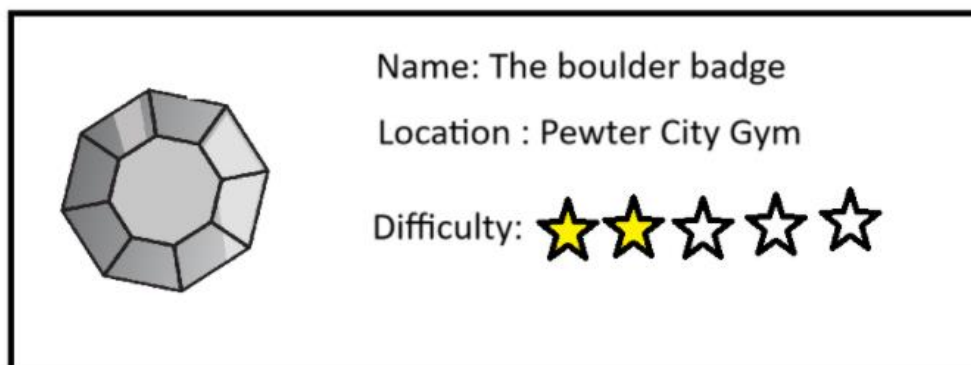
I'm able to add badges directly from the calendar

So that I can see my badges in my badge inventory:

Wireframe:



Badges inventory



Acceptance criteria:

- after getting a badge you can't add the same badge to you inventory.
- can't add a badge after lose.
- can't add a badge before the gym battle.

As a nurse

I'm able to login as nurse

so that I can start my job

Wireframe:

PokéPal

Login

Sign up

☐ Trainer☐ Nurse

Name:

Password:

Acceptance criteria:

- if the user made a nurse account. than he can't login as a trainer.
- if the E-mail and the password don't match when he created an account.
Don't login and send a message: "Wrong E-mail of password".
- password has to be shown as " * ".

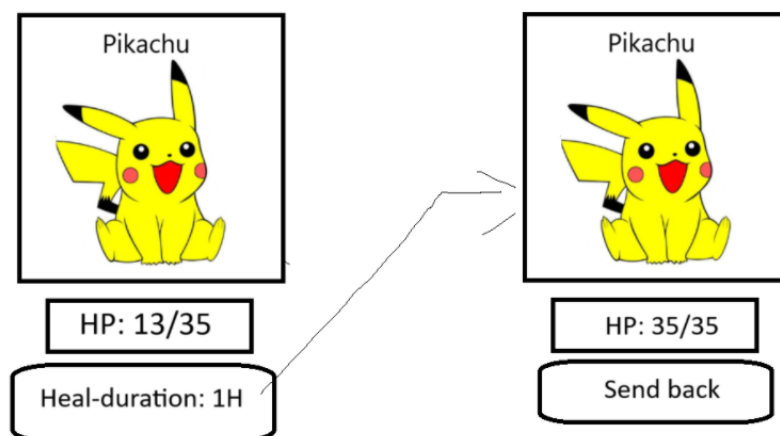
As a nurse

I'm able to see all the pokemons that need healing

so that I can look after the pokemon and heal them. after the healing return to their trainers

Wireframe:

Hospital



Acceptance criteria:

- when a pokemon is send to the hospital the nurse can see it.
- nurse need to heal them manual and return them to their trainers
- pokemons in the hospital can't be swap to a different trainer