

Project Description

Title: ComfortRide: Transport perfectly fitted for your needs

Description: The ComfortRide app registers managers, costumers, drivers, rides and vehicles. Customers can book a ride for their desired location, date and time. The app will then match a driver to the booking. The costumer will be asked whether their own car should be used or a vehicle from the ComfortRide fleet. To ensure quality for both client and driver, a quotation system through reviews is put in place based on previous rides.

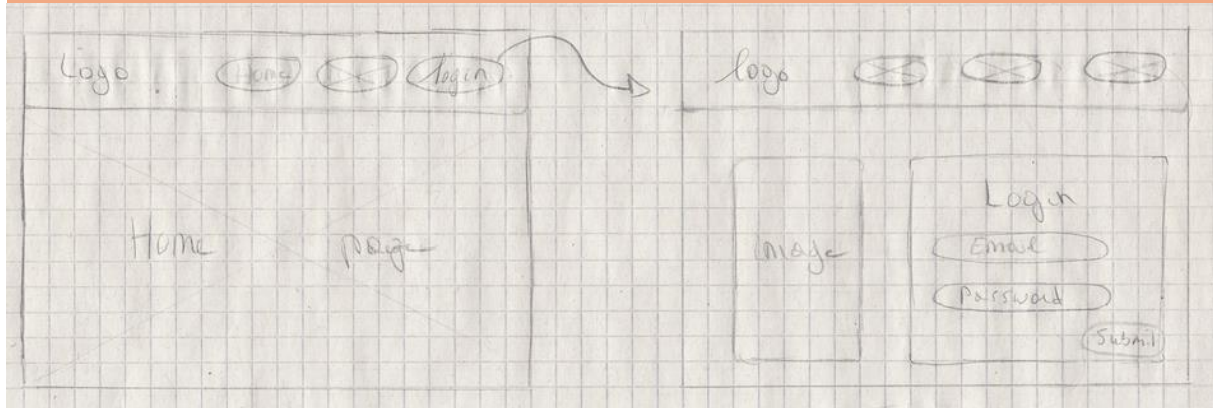
User story – Manager login

As a manager

I'm able to log in as a manager

So that I can access everything accessible for a manager

Wireframe



Acceptance criteria

- In the navigation bar a log in button is shown
- When clicking the log in button, the log in tab is displayed
- A manager can login with their credentials, user-email and password
- When the given user does not exist, display "user not registered"
- When the user exists but the password is false, display "wrong password"

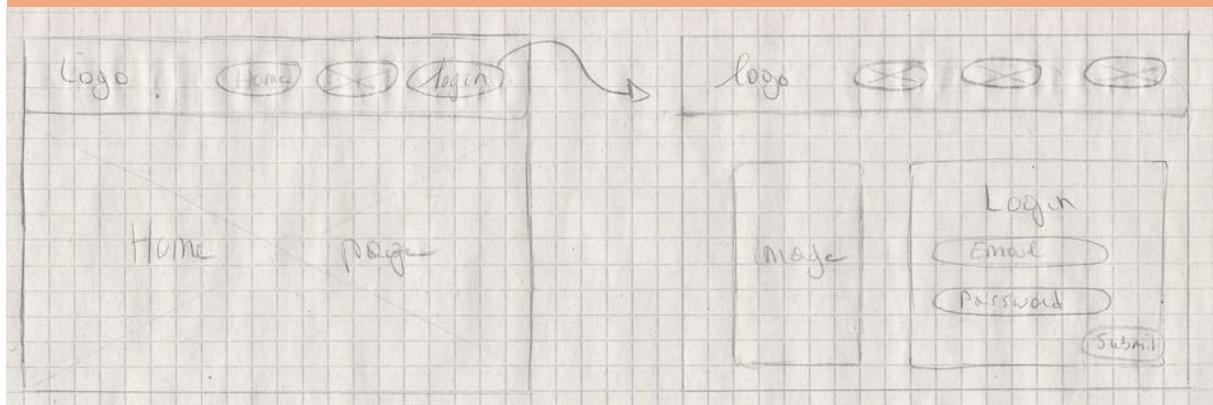
User story – Driver login

As a driver

I'm able to log in as a driver

So that I can access everything accessible for a driver

Wireframe



Acceptance criteria

- In the navigation bar a log in button is shown
- When clicking the log in button, the log in tab is displayed
- A driver can login with their credentials, user-email and password

- When the given user does not exist, display “user not registered”
- When the user exists but the password is false, display " wrong password”

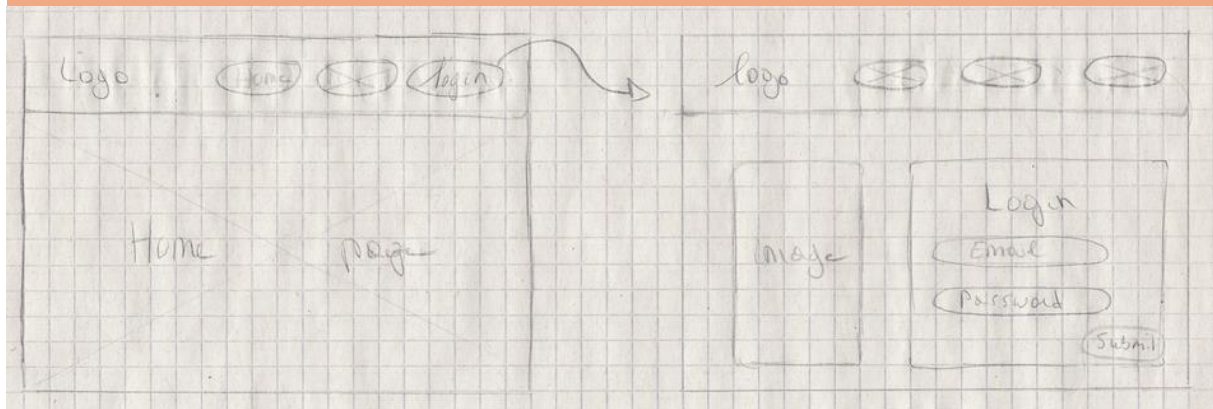
User story – Customer login

As a customer

I'm able to log in as a customer

So that I can access everything a customer needs

Wireframe



Acceptance criteria

- In the navigation bar a log in button is shown
- When clicking the log in button, the log in tab is displayed
- A customer can login with their credentials, user-email and password
- When the given user does not exist, display “user not registered”
- When the user exists but the password is false, display " wrong password”

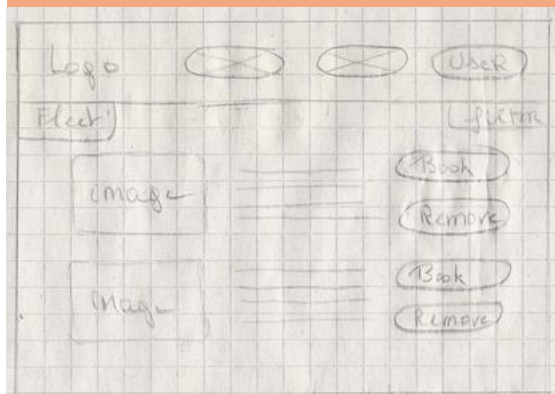
User story – Manage vehicles

As a manager

I'm able to add or remove vehicles

So that I can keep the fleet up to date

Wireframe



Acceptance criteria

- A list of active vehicles are displayed with their brand, chassis-number and license plate
- A list of inactive vehicles are displayed with their brand, chassis and license plate
- When there are no vehicles, display "No vehicles"


User story – Overview rides

As a driver

I'm able to see a list of the rides I am appointed to

So that I can be on time for future rides

Wireframe



Acceptance criteria

- A list of upcoming rides for the driver is displayed with their date and vehicle, ordered by date ascending
- A list of past rides for the driver is displayed


User story – Book ride

As a customer

I'm able to book a ride

So that I can be in the right place at the right time

Wireframe



Acceptance criteria

- A button to book a ride is displayed
- When clicking the book a ride button, a menu to book a ride is displayed
- A customer can choose in the book a ride menu the date, vehicle, start and destination


User story – Overview ratings

As a Manager

I'm able to see ratings of drivers

So that I can locate poor performing drivers

Wireframe



Acceptance criteria

- A list with drivers are displayed with their average rating on 5
- If there are no drivers, display “no drivers”


User story – Rate driver

As a customer

I'm able to give a rating to a driver

So that I can give the driver and company feedback

Wireframe



Acceptance criteria

- After a ride is completed an option is displayed for the customer to rate a driver

- After clicking on the rate driver option, a menu is shown to give a score on five and an optional text explication.


User story – Rate customer

As a driver

I'm able to give a rating to a customer

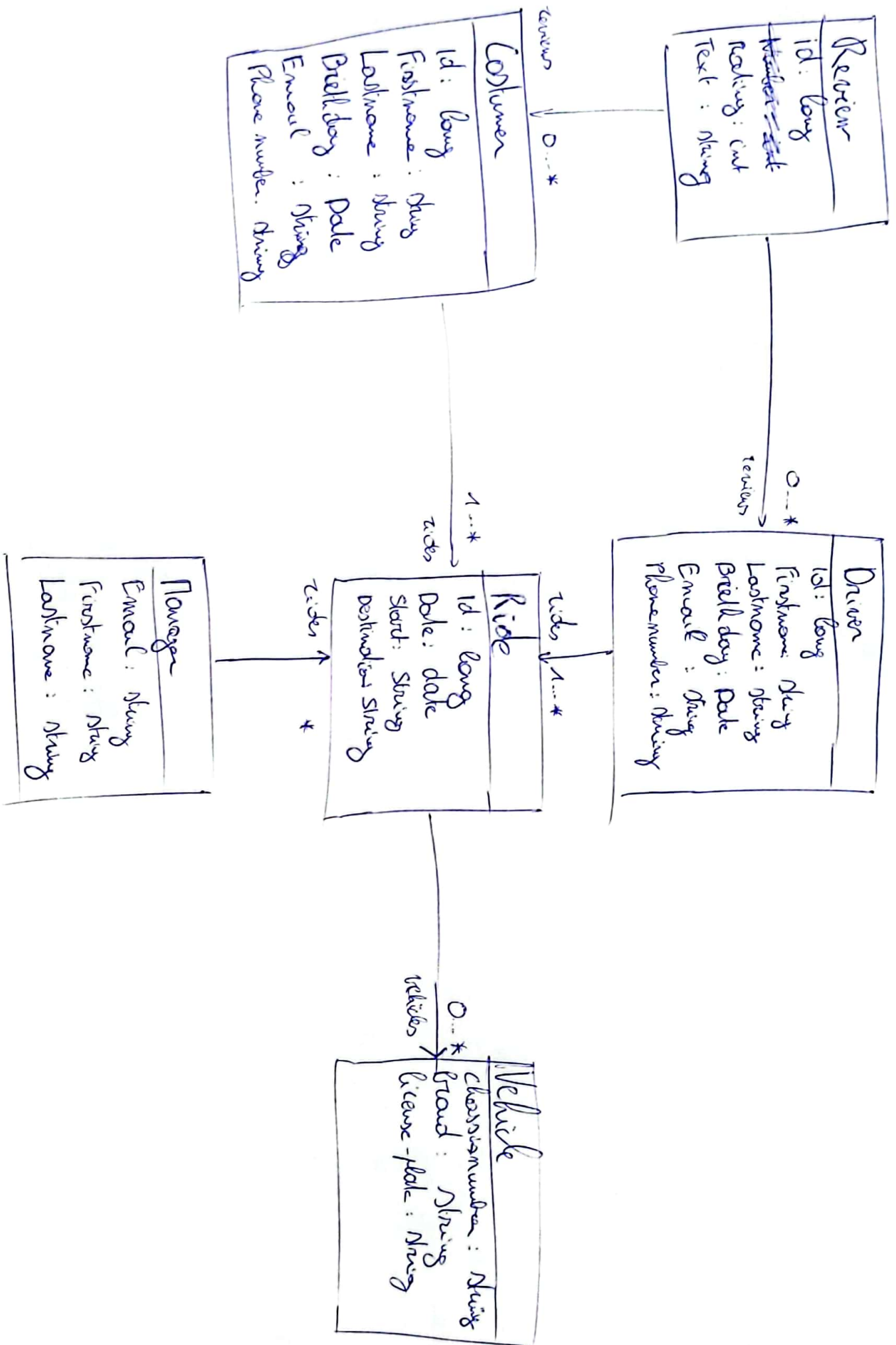
So that I can help the company locate difficult customers

Wireframe



Acceptance criteria

- After a ride is completed an option is displayed for the driver to rate a customer
- After clicking on the rate customer option, a menu is shown to give a score on five



Entiteits Relaties

