










Top 5 Stocks

Company Name	LTP 	Change 	% Change 
 Motilal Oswal	710.45	 45.45	10.03
 RIL	1179.35	 74.40	9.66
 Natco Pharma	728.95	 55.95	8.21
 Oberoi Reality	406.80	 26.40	6.94
 ITI Ltd.	132.45	 10.40	6.73



Stocks						
Company Name	LTP	Change	% Change	Volumes	Day's Low / High	
Motilal Oswal	710.45	45.45	10.03	313200	<div><div></div></div>	665 715
RIL	1179.35	74.40	9.66	413212	<div><div></div></div>	1098 1194
Natco Pharma	728.95	55.95	8.21	36765	<div><div></div></div>	670 738
Oberoi Reality	406.80	26.40	6.94	212345	<div><div></div></div>	380 412
ITI Ltd.	132.45	10.40	6.73	432332	<div><div></div></div>	123 132



