



Attribution of CBPF allocations

FINLAND

This product illustrates the results of Finland's contributions to CBPFs by attributing a proportional share of Finland's contribution towards the 2024 allocations from all CBPFs.

As of March 2025

“Evidence shows that the Country Based Pooled Funds have helped to save millions of lives, demonstrating the power of locally driven humanitarian responses. These Funds, which are guided by the people they serve, effectively deliver aid to people who need it the most.

António Guterres,
Secretary-General of the United Nations

Localization



\$4.30M

OUT OF A TOTAL OF \$421.85M GRANTED TO LOCAL PARTNERS IS ATTRIBUTED TO FINLAND

Protection



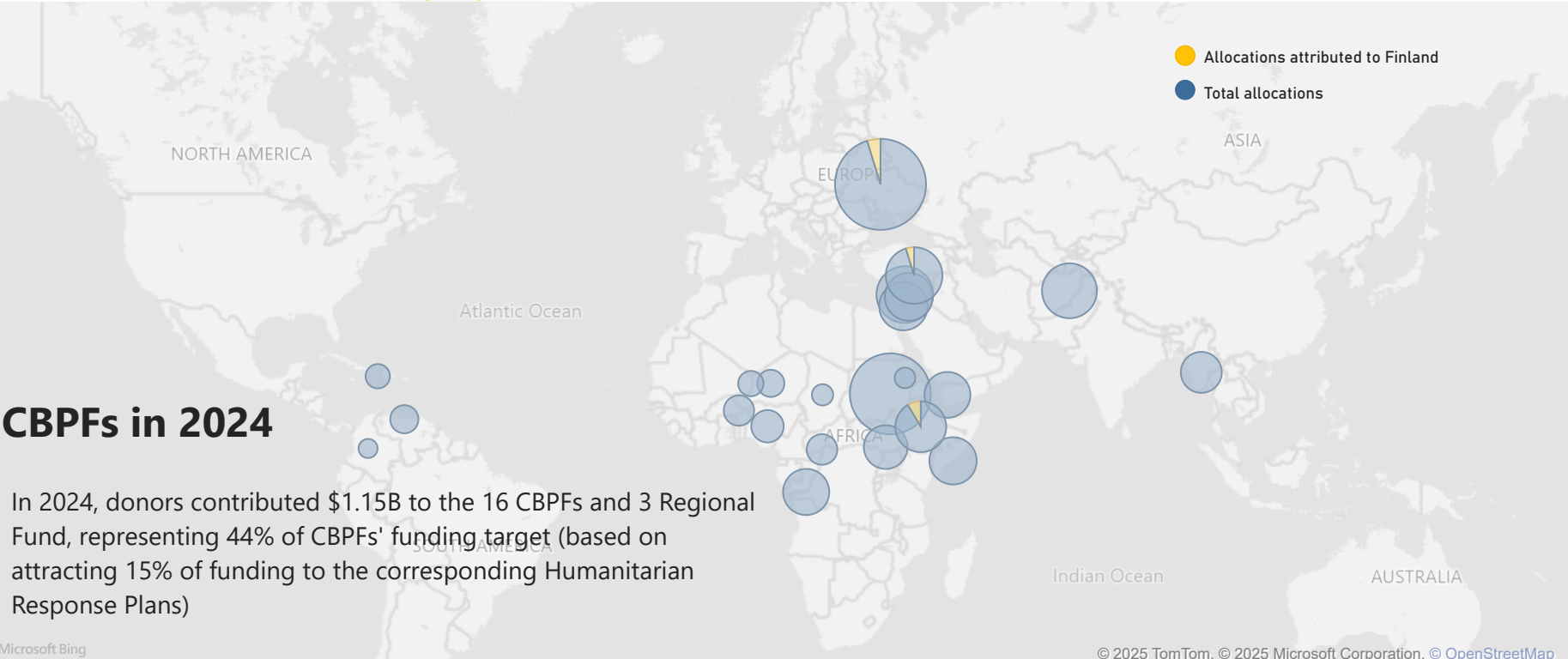
\$2.21M

OUT OF A TOTAL OF \$216.58M GRANTED TO PROTECTION ACTIVITIES IS ATTRIBUTED TO FINLAND

CBPFs in 2024

In 2024, donors contributed \$1.15B to the 16 CBPFs and 3 Regional Fund, representing 44% of CBPFs' funding target (based on attracting 15% of funding to the corresponding Humanitarian Response Plans)

Donor generosity enabled CBPFs to allocate more than \$921.03M to ensure life-saving assistance and protection for 50 million people caught in humanitarian crises in Africa, Asia, Europe, the Middle East and Latin America, with a specific focus on the most vulnerable, including women, children and people with disabilities.



Finland contributions by CBPF		
	Finland contributions	Contributions in US\$
Ukraine	45.70%	5.36M
Ethiopia	45.15%	5.29M
Syria Cross border	9.15%	1.07M

Finland's funding overview



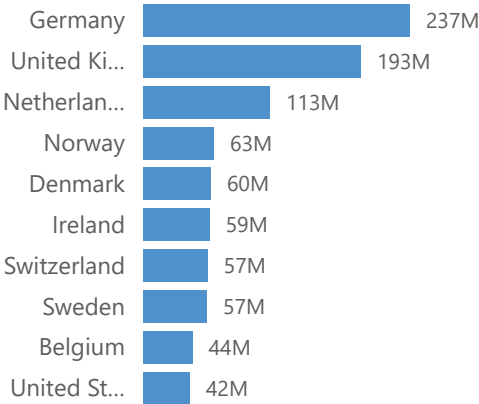
\$11.73M

FINLAND'S CONTRIBUTIONS OUT OF A TOTAL \$1.15B CONTRIBUTIONS

1.02%

OF TOTAL CONTRIBUTIONS

CBPF top 10 donors in 2024 in US\$ million



Finland's (\$11.73M) rank is 15

CBPFs' achievements in 2024 – attributed to FINLAND



508.55K

PEOPLE OUT OF A TOTAL OF 49.94M PEOPLE ASSISTED BY FINLAND

People assisted by gender and age attributed to Finland



155.30K out of total 15.25M women assisted



123.41K out of total 12.12M girls assisted



116.70K out of total 11.46M men assisted



113.14K out of total 11.11M boys assisted



People assisted attributed to Finland by sector



129.01K

Out of total 12.67M with critical health care



47.46K

Out of total 4.66M people with nutrition support



125.21K

Out of total 12.29M people with water and sanitation



12.87K

Out of total 1.26M people with camp management assistance



47.06K

Out of total 4.62M people with food assistance and agricultural inputs



41.66K

Out of total 4.09M total people with shelter and NFIs



65.13K

Out of total 6.40M total people with protection



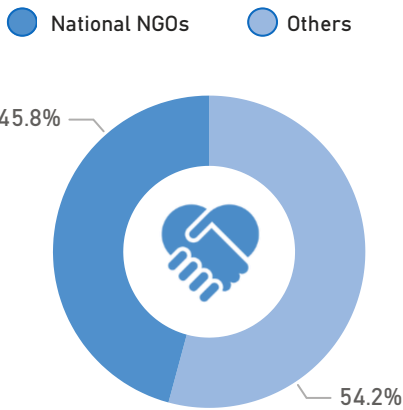
5.54K

Out of total 0.54M people with education



\$4.30M

OUT OF TOTAL \$421.85M RECEIVED BY LOCAL PARTNERS IS ATTRIBUTED TO FINLAND



By Partner type

National Partners	\$4.30M
National Partners	\$4.30M
Others	\$5.08M
International NGO	\$4.45M
Red Cross/Red Crescent Society	\$0.04M
UN Agency	\$0.59M
Total	\$9.38M

Quality Programming

In 2024, Finland contribution to CBPF ensured that assistance reached some of the most vulnerable groups caught in humanitarian crises.



Cash and Voucher Assistance (CVA)

\$1.38M

CONTRIBUTED BY FINLAND
OUT OF A TOTAL OF \$135.43M PROVIDED IN CASH ASSISTANCE

28.38K

OUT OF A TOTAL OF 2.79M PEOPLE RECEIVED UNCONDITIONAL CASH TRANSFERS



Gender-based Violence (GBV)

\$750.12K

OUT OF A TOTAL OF \$73.66M PROVIDED FOR PROJECTS WITH GBV COMPONENT OR FOCUS



Women-led Organizations (WLO)

\$1.02M

OUT OF A TOTAL OF \$99.80M WAS PROVIDED TO WLO

Ethiopia allocations attributed to FINLAND

This product illustrates the results of Finland's contributions to CBPFs by attributing a proportional share of Finland's contribution towards the 2024 allocations from all CBPFs

As of March 2025



Evidence shows that the Country Based Pooled Funds have helped to save millions of lives, demonstrating the power of locally driven humanitarian responses. These Funds, which are guided by the people they serve, effectively deliver aid to people who need it the most.

António Guterres,
Secretary-General of the United Nations



Localization



\$2.40M

OUT OF A TOTAL OF \$28.08M GRANTED TO LOCAL PARTNERS IS ATTRIBUTED TO FINLAND

Protection



\$817.15K

OUT OF A TOTAL OF \$9.72M GRANTED TO PROTECTION ACTIVITIES IS ATTRIBUTED TO FINLAND

Finland support to the Ethiopia in 2024

In 2024, the Ethiopia Humanitarian Fund allocated \$62.70M , thanks to generous support of Finland.

The Fund enabled partners to deliver life-saving assistance to more than \$5.11M people (including \$2.77M of women and girls) through allocations to the following sectors: Camp Coordination, Education, Emergency, Shelter and NFI, Food Security, Logistics, Health, Protection, Nutrition and WASH.

Finland accounted for 8.56% of the funding to the Fund, totalling \$5.29M. The impact of this contribution, based on its share, can be attributed as demonstrated below.



Finland's funding overview



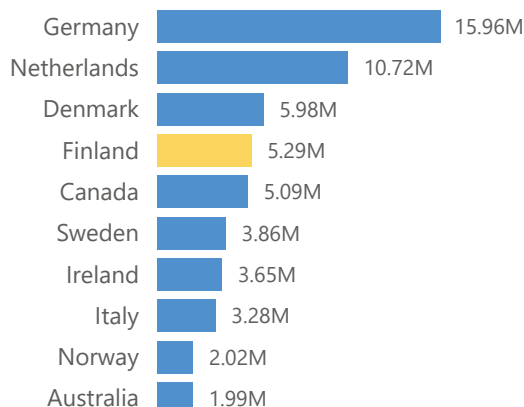
\$5.29M

CONTRIBUTION OUT OF TOTAL \$61.84M CONTRIBUTIONS IN 2024

8.56%

OF TOTAL CONTRIBUTIONS

CBPF top 10 donors in 2024 in US\$ million



CBPF allocations attributed to Finland

Ethiopia 5.29M




Ethiopia achievements in 2024 – attributed to

FINLAND

As of March 2025

**437.17K**PEOPLE OUT OF A TOTAL OF **5.11M** PEOPLE ASSISTED BY **ETHIOPIA** IS ATTRIBUTED TO FINLAND

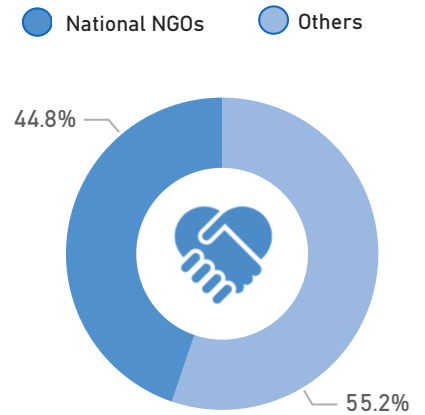
People assisted by gender and age attributed to Finland

**137.77K** out of total 1.61M women assisted**99.36K** out of total 1.16M girls assisted**107.14K** out of total 1.25M men assisted**92.90K** out of total 1.09M boys assisted

People assisted attributed to Finland by sector

**167.21K**Out of total 1.95M people with **critical health care****96.09K**Out of total 1.12M people with **nutrition support****123.81K**Out of total 1.45M people with **water and sanitation****Not Available**

The attributable data per Sector is not available per Fund

**76.83K**Out of total 897.49K people with **food assistance and agricultural inputs****11.26K**Out of total 131.56K people with **shelter and NFIs****13.25K**Out of total 154.82K people with **protection****1.08K**Out of total 12.66K people with **education****\$2.40M**OUT OF TOTAL **\$28.08M** RECEIVED BY LOCAL PARTNERS IS ATTRIBUTED TO FINLAND

By Partner type

National Partners	2,403.61K
National Partners	2,403.61K
Others	2,964.35K
International NGO	2,932.35K
Red Cross/Red Crescent Society	32.00K
Total	5,367.96K

Quality Programming

In 2024, **Finland** contribution to the CBPF ensured that assistance reached some of the most vulnerable groups caught in humanitarian crises.

Cash and Voucher Assistance (CVA)

\$637.37K

CONTRIBUTED BY FINLAND OUT OF A TOTAL OF \$7.45M PROVIDED IN CASH ASSISTANCE



Gender-based Violence (GBV)

\$387.71K

OUT OF A TOTAL OF \$4.53M PROVIDED FOR PROJECTS WITH GBV COMPONENT OR FOCUS



Women-led Organizations (WLO)

\$637.37K

OUT OF A TOTAL OF \$2.10M WAS PROVIDED TO WLO IN ETHIOPIA

18K

OUT OF A TOTAL OF 212K PEOPLE RECEIVED UNCONDITIONAL CASH TRANSFERS



Syria Cross border allocations attributed to FINLAND

This product illustrates the results of Finland's contributions to CBPFs by attributing a proportional share of Finland's contribution towards the 2024 allocations from all CBPFs

As of March 2025

Evidence shows that the Country Based Pooled Funds have helped to save millions of lives, demonstrating the power of locally driven humanitarian responses. These Funds, which are guided by the people they serve, effectively deliver aid to people who need it the most.

António Guterres,
Secretary-General of the United Nations

Localization



\$648.58K

OUT OF A TOTAL OF \$46.77M GRANTED TO LOCAL PARTNERS IS ATTRIBUTED TO FINLAND

Protection



\$64.20K

OUT OF A TOTAL OF \$11.63M GRANTED TO PROTECTION ACTIVITIES IS ATTRIBUTED TO FINLAND

Finland support to the Syria Cross border in 2024

In 2024, the Syria Cross border Humanitarian Fund allocated \$67.19M , thanks to generous support of Finland.

The Fund enabled partners to deliver life-saving assistance to more than \$3.93M people (including \$2.21M of women and girls) through allocations to the following sectors: Camp Coordination, Education, Emergency, Shelter and NFI, Food Security, Logistics, Health, Protection, Nutrition and WASH.

Finland accounted for 1.39% of the funding to the Fund, totalling \$1.07M. The impact of this contribution, based on its share, can be attributed as demonstrated below.



Finland's funding overview



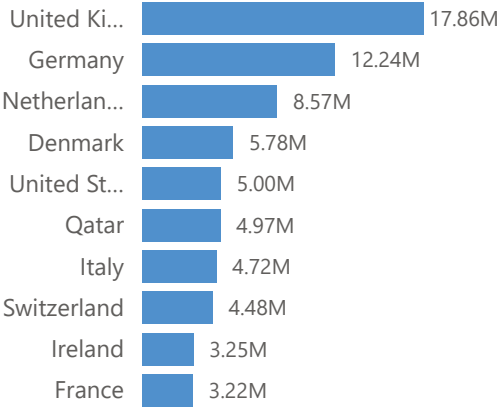
\$1.07M

CONTRIBUTION OUT OF TOTAL \$77.36M CONTRIBUTIONS IN 2024

1.39%

OF TOTAL CONTRIBUTIONS

CBPF top 10 donors in 2024 in US\$ million



Finland's (\$1.07M) rank is 14

CBPF allocations attributed to Finland



Syria Cross border achievements in 2024 – attributed to

FINLAND

As of March 2025

**54.44K**PEOPLE OUT OF A TOTAL OF **3.93M** PEOPLE ASSISTED BY SYRIA CROSS BORDER IS ATTRIBUTED TO FINLAND

People assisted by gender and age attributed to Finland

**16.24K** out of total 1.17M women assisted

1.2M

**14.46K** out of total 1.04M girls assisted

1.0M

**10.19K** out of total 734.54K men assisted

0.7M


**13.55K** out of total 977.06K boys assisted

1.0M

People assisted attributed to Finland by sector

**20.32K**Out of total 1.46M people with **critical health care****13.78K**Out of total 993.69K people with **water and sanitation****1.86K**Out of total 134.40K people with **food assistance and agricultural inputs****2.60K**Out of total 187.06K people with **protection****3.41K**Out of total 245.64K people with **nutrition support****3.37K**Out of total 242.94K people with **camp management assistance****1.06K**Out of total 76.50K people with **shelter and NFIs****2.01K**Out of total 145.18K people with **education****\$648.58K**OUT OF TOTAL **\$46.77M** RECEIVED BY LOCAL PARTNERS IS ATTRIBUTED TO FINLAND

National NGOs Others



By Partner type

National Partners	648.58K
National Partners	648.58K
Others	283.21K
International NGO	224.81K
Red Cross/Red Crescent Society	14.68K
UN Agency	43.72K
Total	931.79K

Quality Programming

In 2024, **Finland** contribution to the CBPF ensured that assistance reached some of the most vulnerable groups caught in humanitarian crises.



Cash and Voucher Assistance (CVA)

\$175.80K

CONTRIBUTED BY FINLAND OUT OF A TOTAL OF \$12.68M PROVIDED IN CASH ASSISTANCE



Gender-based Violence (GBV)

\$25.16K

OUT OF A TOTAL OF \$1.81M PROVIDED FOR PROJECTS WITH GBV COMPONENT OR FOCUS



Women-led Organizations (WLO)

\$175.80K

OUT OF A TOTAL OF \$595.28K WAS PROVIDED TO WLO IN SYRIA CROSS BORDER

2K

OUT OF A TOTAL OF 155K PEOPLE RECEIVED UNCONDITIONAL CASH TRANSFERS



Ukraine allocations attributed to FINLAND

This product illustrates the results of Finland's contributions to CBPFs by attributing a proportional share of Finland's contribution towards the 2024 allocations from all CBPFs

As of March 2025

Evidence shows that the Country Based Pooled Funds have helped to save millions of lives, demonstrating the power of locally driven humanitarian responses. These Funds, which are guided by the people they serve, effectively deliver aid to people who need it the most.

António Guterres,
Secretary-General of the United Nations

Localization



\$2.17M

OUT OF A TOTAL OF \$93.98M GRANTED TO LOCAL PARTNERS IS ATTRIBUTED TO FINLAND

Protection



\$116.44K

OUT OF A TOTAL OF \$59.29M GRANTED TO PROTECTION ACTIVITIES IS ATTRIBUTED TO FINLAND

Finland support to the Ukraine in 2024

In 2024, the Ukraine Humanitarian Fund allocated \$162.02M , thanks to generous support of Finland.

The Fund enabled partners to deliver life-saving assistance to more than \$1.38M people (including \$778.73K of women and girls) through allocations to the following sectors: Camp Coordination, Education, Emergency, Shelter and NFI, Food Security, Logistics, Health, Protection, Nutrition and WASH.

Finland accounted for 2.31% of the funding to the Fund, totalling \$5.36M. The impact of this contribution, based on its share, can be attributed as demonstrated below.



Finland's funding overview



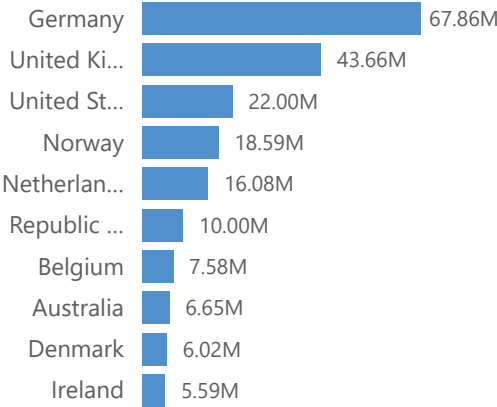
\$5.36M

CONTRIBUTION OUT OF TOTAL \$232.21M CONTRIBUTIONS IN 2024

2.31%


OF TOTAL CONTRIBUTIONS

CBPF top 10 donors in 2024 in US\$ million



Finland's (\$5.36M) rank is 11

CBPF allocations attributed to Finland



Ukraine achievements in 2024 – attributed to

FINLAND

As of March 2025



31.95K

PEOPLE OUT OF A TOTAL OF 1.38M PEOPLE ASSISTED BY UKRAINE IS ATTRIBUTED TO FINLAND

People assisted by gender and age attributed to Finland



14.16K out of total 613.56K women assisted

0.6M



3.81K out of total 165.17K girls assisted

0.2M



10.62K out of total 459.96K men assisted

0.5M



3.37K out of total 145.91K boys assisted

0.1M

People assisted attributed to Finland by sector



2.12K

Out of total 91.66K people with critical health care



9.85K

Out of total 426.83K people with water and sanitation



355

Out of total 15.36K people with food assistance and agricultural inputs



15.53K

Out of total 672.92K people with protection



Not Available

The attributable data per Sector is not available per... support



773

Out of total 33.46K people with camp management assistance



5.11K

Out of total 221.47K people with shelter and NFIs



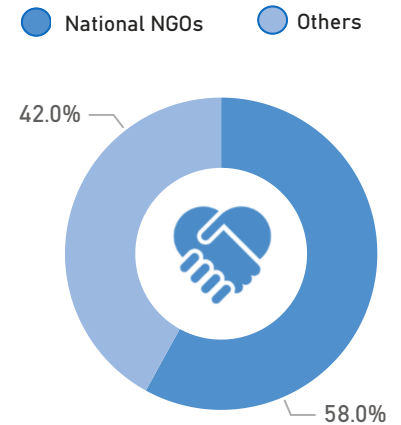
1.78K

Out of total 77.10K people with education



\$2.17M

OUT OF TOTAL \$93.98M RECEIVED BY LOCAL PARTNERS IS ATTRIBUTED TO FINLAND



By Partner type

National Partners	2,168.92K
National Partners	2,168.92K
Others	1,570.20K
International NGO	1,454.82K
UN Agency	115.39K
Total	3,739.13K

Quality Programming

In 2024, Finland contribution to the CBPF ensured that assistance reached some of the most vulnerable groups caught in humanitarian crises.



Cash and Voucher Assistance (CVA)

\$869.43K

CONTRIBUTED BY FINLAND OUT OF A TOTAL OF \$37.67M PROVIDED IN CASH ASSISTANCE



Gender-based Violence (GBV)

\$208.94K

OUT OF A TOTAL OF \$9.05M PROVIDED FOR PROJECTS WITH GBV COMPONENT OR FOCUS



Women-led Organizations (WLO)

\$869.43K

OUT OF A TOTAL OF \$36.75M WAS PROVIDED TO WLO IN UKRAINE

4K

OUT OF A TOTAL OF 161K PEOPLE RECEIVED UNCONDITIONAL CASH TRANSFERS