

COFFE SALES DASHBOARD

Month

All

DAY

All

Store Location

Astoria

Hell's Kitchen

Lower Manhatt...

Total Transaction Qty

214K

Total Sales

149.12K

Product Type

29

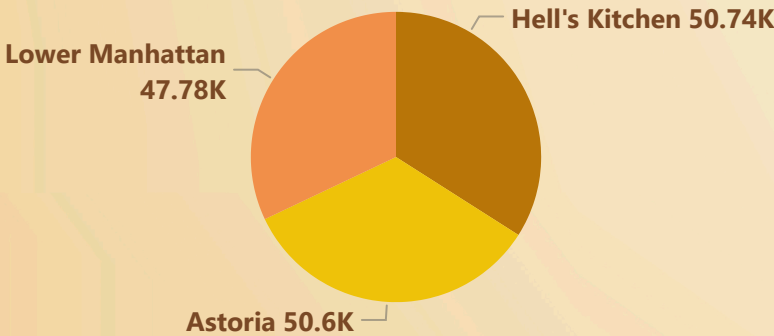
Store Location

3

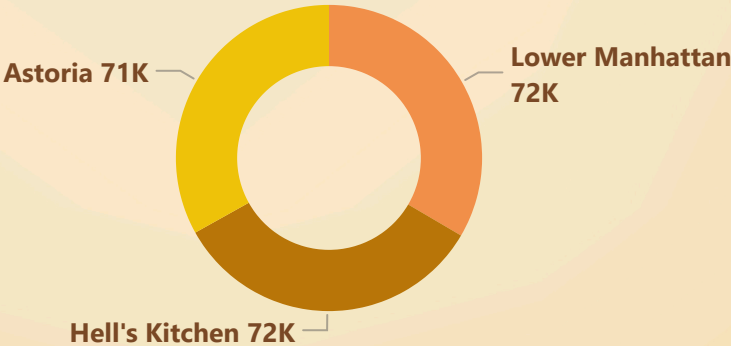
Average Unit Price

3.38

Count of Total Sales By Store Location

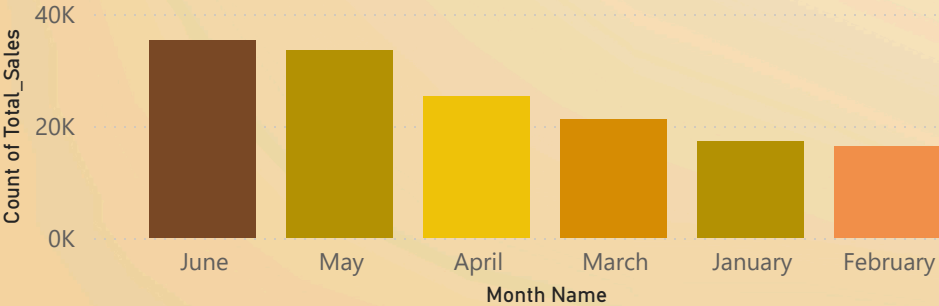


Sum of Transaction Qty By Store Location



product_type	Count of Sales_per_unit
Sugar free syrup	1811
Scone	10173
Regular syrup	4979
Premium brewed coffee	8135
Premium Beans	336
Pastry	6912
Organic Chocolate	221
Organic brewed coffee	8485
Total	149116

Count Of Total Sales By Month Name



Sum Of Hour Of Day By Product Category

