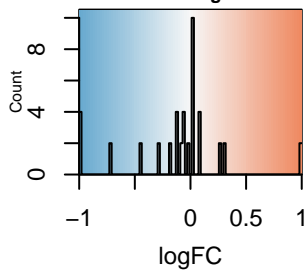


Color Key  
and Histogram


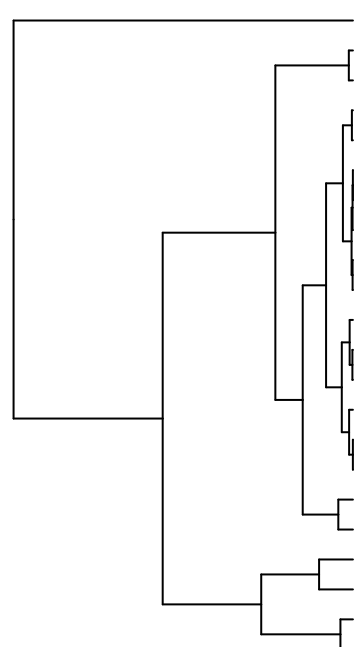


## Pyruvate metabolism(logFC)

Significance of DE

FDR ≤ 0.05

FDR > 0.05



LDHD

PDHA2

PCK2

ACACB

FH

ALDH7A1

PDHA1

DLD

ME2

PDHB

ME1

ACAT2

PKM

LDHB

MDH1

ALDH2

ME3

LDHAL6B

PC

ACOT12

LDHAL6A

GLO1