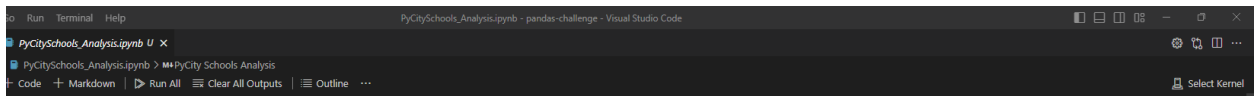
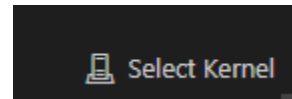


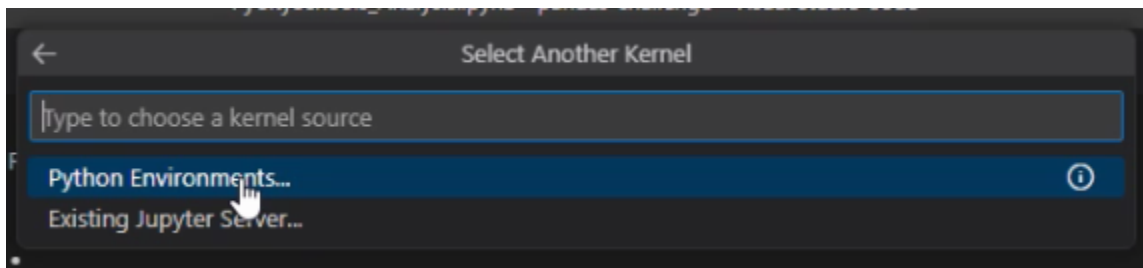
Checklist before running Jupyter Source File

I. KERNEL SELECTION

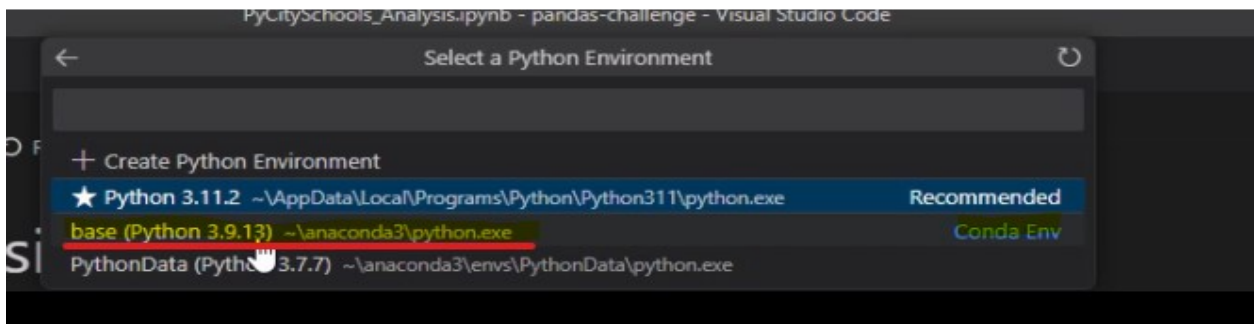
Click on 'SELECT KERNAL' on the right side of the screen




Select Python Environments



Then click Condo Env (\anaconda3\python.exe)



After selected ensure Python kernel listed like below



II. DATA SET FOLDER VERIFICATION

1. Ensure required data folder and “pymaceuticals_analysis” Jupyter Source File are placed in the same level as highlighted and shown below.
 - a. DATA FOLDER
 - b. PYMACEUTICALS_ANALYSIS.IPYNB (JUPYTER SOURCE FILE)

» Desktop » UTBootCamp » GitHubRepo » matplotlib-challenge				Search matplotlib
Name	Status	Date modified	Type	
.ipynb_checkpoints	✓	4/3/2023 1:33 PM	File folder	
data	✓	4/3/2023 1:33 PM	File folder	
pymaceuticals_analysis	✓	4/3/2023 10:25 AM	Jupyter Source File	
README	✓	4/3/2023 1:31 PM	Markdown Source...	

2. Ensure the below 2 data files are present inside the data folder. d
 - a. MOUSE_METADATA.CSV
 - b. STUDY_RESULTS.CSV

» UTBootCamp » GitHubRepo » matplotlib-challenge » data					Search data
Name	Status	Date modified	Type	Size	
Mouse_metadata	✓	4/2/2023 8:14 PM	Microsoft Excel C...	8 KB	
Study_results	✓	4/2/2023 8:14 PM	Microsoft Excel C...	40 KB	