

Office of Student Financial Aid
Annual Reports

Glen C. Falk

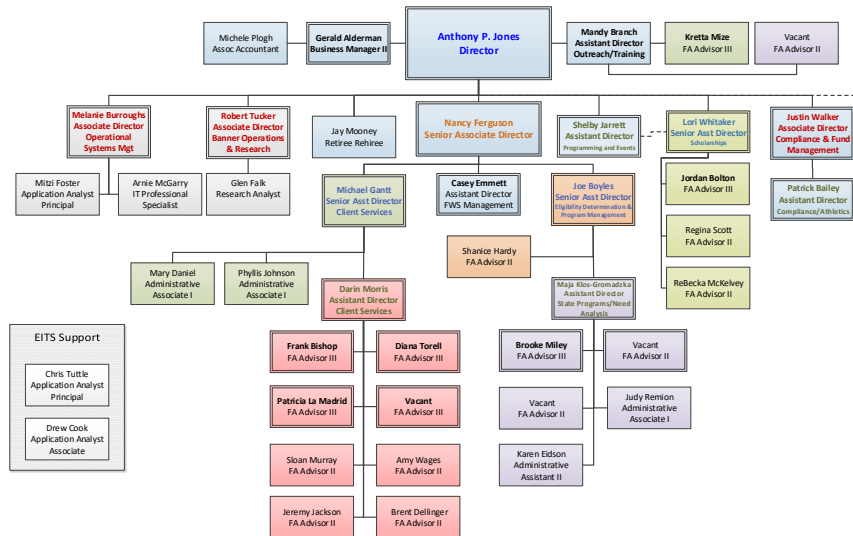
2020-03-09

Contents

OSFA Org Chart	5
1 01. Student Financial Aid Summary	7
2 COA	9
2.1 COA Tables	9
2.2 COA Charts	12
3 Financial Aid Awarded	15
4 Types and Sources of Aid.xls	17
4.1 Example one	17
4.2 Example two	17
5 Academic Year Student Financial Aid Awards by Type	19

OSFA Org Chart

Here is the current OSFA Organization chart.



June 17, 2019

Figure 1: OSFA Org Chart

Chapter 1

01. Student Financial Aid Summary

You can label chapter and section titles using `{#label}` after them, e.g., we can reference Chapter 1. If you do not manually label them, there will be automatic labels anyway, e.g., Chapter ??.

Figures and tables with captions will be placed in `figure` and `table` environments, respectively.

```
par(mar = c(4, 4, .1, .1))  
plot(pressure, type = 'b', pch = 19)
```

Reference a figure by its code chunk label with the `fig:` prefix, e.g., see Figure 1.1. Similarly, you can reference tables generated from `knitr::kable()`, e.g., see Table 1.1.

```
knitr::kable(  
  head(iris, 20), caption = 'Here is a nice table!',  
  booktabs = TRUE  
)
```

You can write citations, too. For example, we are using the **bookdown** package (Xie, 2020) in this sample book, which was built on top of R Markdown and **knitr** (Xie, 2015).

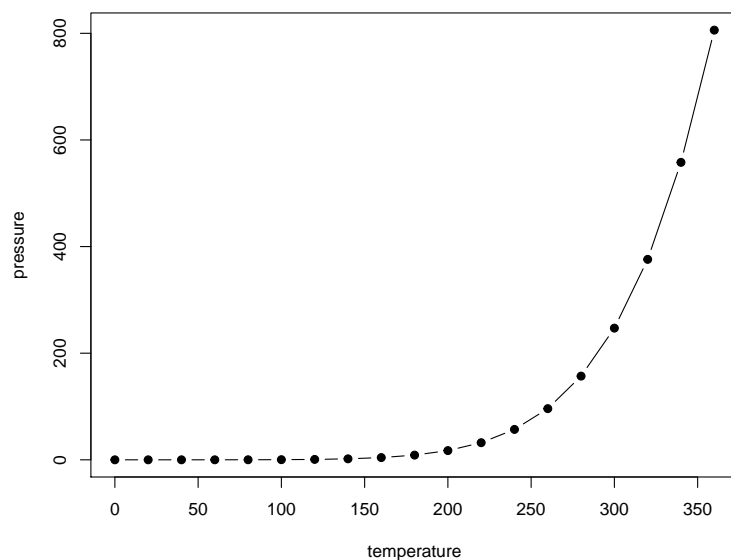


Figure 1.1: Here is a nice figure!

Table 1.1: Here is a nice table!

Sepal.Length	Sepal.Width	Petal.Length	Petal.Width	Species
5.1	3.5	1.4	0.2	setosa
4.9	3.0	1.4	0.2	setosa
4.7	3.2	1.3	0.2	setosa
4.6	3.1	1.5	0.2	setosa
5.0	3.6	1.4	0.2	setosa
5.4	3.9	1.7	0.4	setosa
4.6	3.4	1.4	0.3	setosa
5.0	3.4	1.5	0.2	setosa
4.4	2.9	1.4	0.2	setosa
4.9	3.1	1.5	0.1	setosa
5.4	3.7	1.5	0.2	setosa
4.8	3.4	1.6	0.2	setosa
4.8	3.0	1.4	0.1	setosa
4.3	3.0	1.1	0.1	setosa
5.8	4.0	1.2	0.2	setosa
5.7	4.4	1.5	0.4	setosa
5.4	3.9	1.3	0.4	setosa
5.1	3.5	1.4	0.3	setosa
5.7	3.8	1.7	0.3	setosa
5.1	3.8	1.5	0.3	setosa

Chapter 2

COA

2.1 COA Tables

2.1.1 Example one - flextable

costs	ay2009-10	ay2010-11	ay2011-12	ay2012-13	ay2013-14	ay2014-15	ay2015-16	ay2016-17	ay2017-18	ay2018-19
Resident Costs*:										
Tuition & Fees	\$7,530	\$8,736	\$9,472	\$9,842	\$10,262	\$10,836	\$11,622	\$11,634	\$11,818	\$11,830
Books & Supplies	960	1,030	1,078	848	916	800	840	1,006	986	986
Room & Board	8,046	8,460	8,708	8,970	9,246	9,246	9,450	9,616	10,060	10,038
Misc. & Travel	1,464	1,510	1,562	1,590	1,640	1,798	3,222	3,952	3,540	3,834
Resident Total Costs	\$18,000	\$19,736	\$20,820	\$21,250	\$22,064	\$22,680	\$25,134	\$26,208	\$26,404	\$26,688
Nonresident Costs*:										
Tuition & Fees	\$25,740	\$26,946	\$27,682	\$28,052	\$28,472	\$29,046	\$29,832	\$29,844	\$30,392	\$30,404
Books & Supplies	960	1,030	1,078	848	916	800	840	1,006	986	986
Room & Board	8,046	8,460	8,708	8,970	9,246	9,246	9,450	9,616	10,060	10,038
Misc. & Travel	1,464	1,510	1,562	1,590	1,640	1,798	3,746	4,662	4,250	4,334
Nonresident Total Costs	\$36,210	\$37,946	\$39,030	\$39,460	\$40,274	\$40,890	\$43,868	\$45,128	\$45,688	\$45,762

2.1.2 Example two - gt

COA Undergrad							
costs	ay2009-10	ay2010-11	ay2011-12	ay2012-13	ay2013-14	ay2014-15	ay2015-16
Resident Costs*:							
Tuition & Fees	\$7,530	\$8,736	\$9,472	\$9,842	\$10,262	\$10,836	\$11,622
Books & Supplies	960	1,030	1,078	848	916	800	840
Room & Board	8,046	8,460	8,708	8,970	9,246	9,246	9,450

Misc. & Travel	1,464	1,510	1,562	1,590	1,640	1,798
Resident Total Costs	\$18,000	\$19,736	\$20,820	\$21,250	\$22,064	\$22,680
Nonresident Costs*:						
Tuition & Fees	\$25,740	\$26,946	\$27,682	\$28,052	\$28,472	\$29,046
Books & Supplies	960	1,030	1,078	848	916	800
Room & Board	8,046	8,460	8,708	8,970	9,246	9,246
Misc. & Travel	1,464	1,510	1,562	1,590	1,640	1,798
Nonresident Total Costs	\$36,210	\$37,946	\$39,030	\$39,460	\$40,274	\$40,890

2.1.3 Example three - kable

costs	ay2009-10	ay2010-11	ay2011-12	ay2012-13	ay2013-14	ay2014-15
Resident Costs*:						
Tuition & Fees	\$7,530	\$8,736	\$9,472	\$9,842	\$10,262	\$10,836
Books & Supplies	960	1,030	1,078	848	916	800
Room & Board	8,046	8,460	8,708	8,970	9,246	9,246
Misc. & Travel	1,464	1,510	1,562	1,590	1,640	1,798
Resident Total Costs	\$18,000	\$19,736	\$20,820	\$21,250	\$22,064	\$22,680
Nonresident Costs*:						
Tuition & Fees	\$25,740	\$26,946	\$27,682	\$28,052	\$28,472	\$29,046
Books & Supplies	960	1,030	1,078	848	916	800
Room & Board	8,046	8,460	8,708	8,970	9,246	9,246
Misc. & Travel	1,464	1,510	1,562	1,590	1,640	1,798
Nonresident Total Costs	\$36,210	\$37,946	\$39,030	\$39,460	\$40,274	\$40,890

costs	ay2009-10	ay2010-11	ay2011-12	ay2012-13	ay2013-14	ay2014-15
Resident Costs*:						
Tuition & Fees	\$7,530	\$8,736	\$9,472	\$9,842	\$10,262	\$10,836
Books & Supplies	960	1,030	1,078	848	916	800
Room & Board	8,046	8,460	8,708	8,970	9,246	9,246
Misc. & Travel	1,464	1,510	1,562	1,590	1,640	1,798
Resident Total Costs	\$18,000	\$19,736	\$20,820	\$21,250	\$22,064	\$22,680
Nonresident Costs*:						
Tuition & Fees	\$25,740	\$26,946	\$27,682	\$28,052	\$28,472	\$29,046
Books & Supplies	960	1,030	1,078	848	916	800
Room & Board	8,046	8,460	8,708	8,970	9,246	9,246
Misc. & Travel	1,464	1,510	1,562	1,590	1,640	1,798
Nonresident Total Costs	\$36,210	\$37,946	\$39,030	\$39,460	\$40,274	\$40,890

2.1.4 Example four - xtable

```
## % latex table generated in R 3.6.2 by xtable 1.8-4 package
## % Mon Mar 09 10:22:45 2020
## \begin{table}[ht]
## \centering
## \begin{tabular}{c}
## \toprule
## & costs & ay2009-10 & ay2010-11 & ay2011-12 & ay2012-13 & ay2013-14 & ay2014-15 & ay2015-16 & \\
## \midrule
## 1 & Resident Costs*: & & & & & & & & \\
## 2 & Tuition \& Fees & \$7,530 & \$8,736 & \$9,472 & \$9,842 & \$10,262 & \$10,836 & \$11,622 \\
## 3 & Books \& Supplies & 960 & 1,030 & 1,078 & 848 & 916 & 800 & 840 & 1,006 & 986 & 986 \\
## 4 & Room \& Board & 8,046 & 8,460 & 8,708 & 8,970 & 9,246 & 9,246 & 9,450 & 9,616 & 10,060 \\
## 5 & Misc. \& Travel & 1,464 & 1,510 & 1,562 & 1,590 & 1,640 & 1,798 & 3,222 & 3,952 & 3,540 \\
## 6 & Resident Total Costs & \$18,000 & \$19,736 & \$20,820 & \$21,250 & \$22,064 & \$22,680 & \\
## 7 & Nonresident Costs*: & & & & & & & & \\
## 8 & Tuition \& Fees & \$25,740 & \$26,946 & \$27,682 & \$28,052 & \$28,472 & \$29,046 & \$29,842 \\
## 9 & Books \& Supplies & 960 & 1,030 & 1,078 & 848 & 916 & 800 & 840 & 1,006 & 986 & 986 \\
## 10 & Room \& Board & 8,046 & 8,460 & 8,708 & 8,970 & 9,246 & 9,246 & 9,450 & 9,616 & 10,060 \\
## 11 & Misc. \& Travel & 1,464 & 1,510 & 1,562 & 1,590 & 1,640 & 1,798 & 3,746 & 4,662 & 4,250 \\
## 12 & Nonresident Total Costs & \$36,210 & \$37,946 & \$39,030 & \$39,460 & \$40,274 & \$40,842 & \\
## \bottomrule
## \end{tabular}
## \end{table}
```

2.2 COA Charts

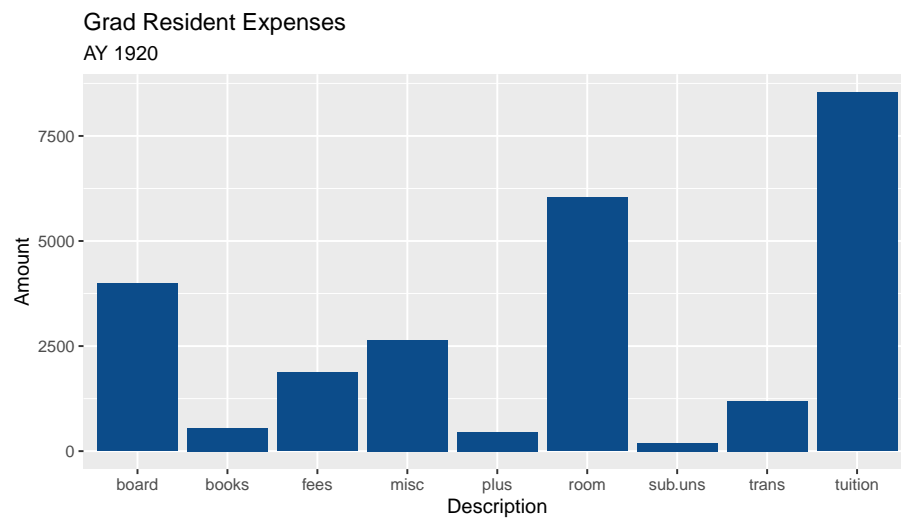
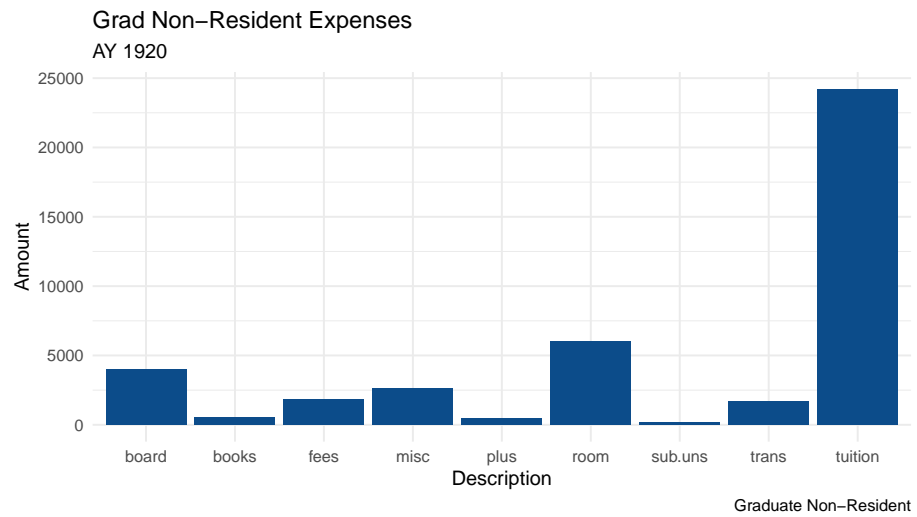


Figure 2.1: (#fig:2.2.2-coa-res)coa-res

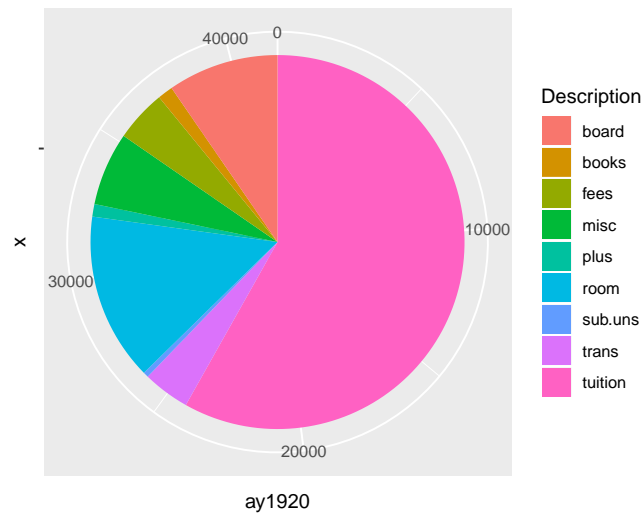
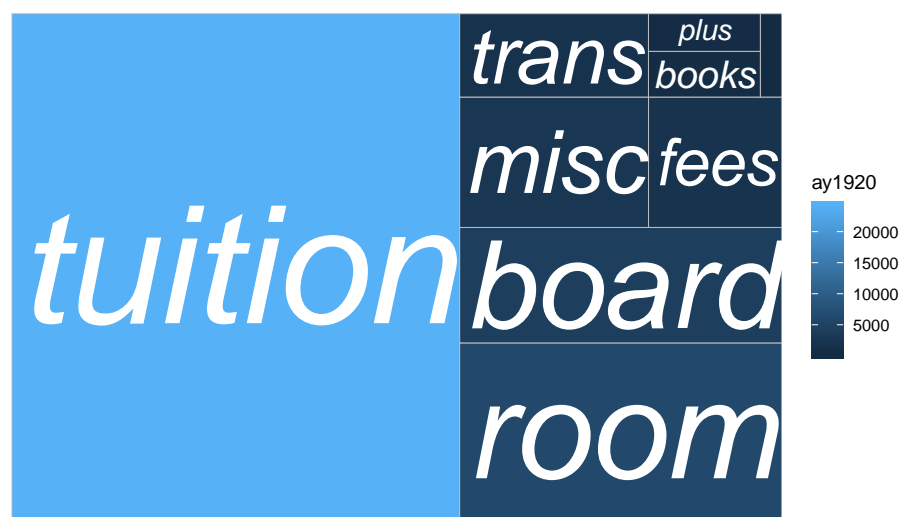


Figure 2.2: (#fig:2.2.3-coa-non)coa-grad-non-pie





Chapter 3

Financial Aid Awarded



UNIVERSITY OF GEORGIA

Undergraduate Cost of Attendance

Undergraduate Cost of Attendance	
pdf.html	
.7530,960,8046,1464,18000,,25740,960,8046,1464,36210	
.8736,1030,8460,1510,19736,,26946,1030,8460,1510,37946	
.9472,1078,8708,1562,20820,,27682,1078,8708,1562,39030	
.9842,848,8970,1590,21250,,28052,848,8970,1590,39460	
.10262,916,9246,1640,22064,,28472,916,9246,1640,40274	
.10836,800,9246,1798,22680,,29046,800,9246,1798,40890	
.11622,840,9450,3222,25134,,29832,840,9450,3746,43868	
.11634,1006,9616,3952,26208,,29844,1006,9616,4662,45128	
.11818,986,10060,3540,26404,,30392,986,10060,4250,45688	
.11830,986,10038,3834,26688,,30404,986,10038,4334,45762	

(#tab:2.o-UG-COA) Undergraduate Cost of Attendance Table

x	x	x	x	x	x	x	x
NA	NA	NA	NA	NA	NA	NA	NA
7530	8736	9472	9842	10262	10836	11622	11634
960	1030	1078	848	916	800	840	1006
8046	8460	8708	8970	9246	9246	9450	9616
1464	1510	1562	1590	1640	1798	3222	3952
18000	19736	20820	21250	22064	22680	25134	26208
NA	NA	NA	NA	NA	NA	NA	NA
25740	26946	27682	28052	28472	29046	29832	29844
960	1030	1078	848	916	800	840	1006
8046	8460	8708	8970	9246	9246	9450	9616
1464	1510	1562	1590	1640	1798	3746	4662
36210	37946	39030	39460	40274	40890	43868	45128
			x	x			
			NA	NA			
			11818	11830			
			986	986			
			10060	10038			
			3540	3834			
			26404	26688			
			NA	NA			
			30392	30404			
			986	986			
			10060	10038			
			4250	4334			
			45688	45762			

Chapter 4

Types and Sources of Aid.xls

Some *significant* applications are demonstrated in this chapter.

4.1 Example one

4.2 Example two

Chapter 5

Academic Year Student Financial Aid Awards by Type

We have finished a nice book.

Bibliography

Xie, Y. (2015). *Dynamic Documents with R and knitr*. Chapman and Hall/CRC, Boca Raton, Florida, 2nd edition. ISBN 978-1498716963.

Xie, Y. (2020). *bookdown: Authoring Books and Technical Documents with R Markdown*. R package version 0.17.