

# Dreamy Bites | Customer Analysis (Sep 2019 - Dec 2020)

Product

All

Customer

Product

No of Customers

5

Total Expenses

\$1.97M

Total Orders

700

Total Profit

\$2.72M

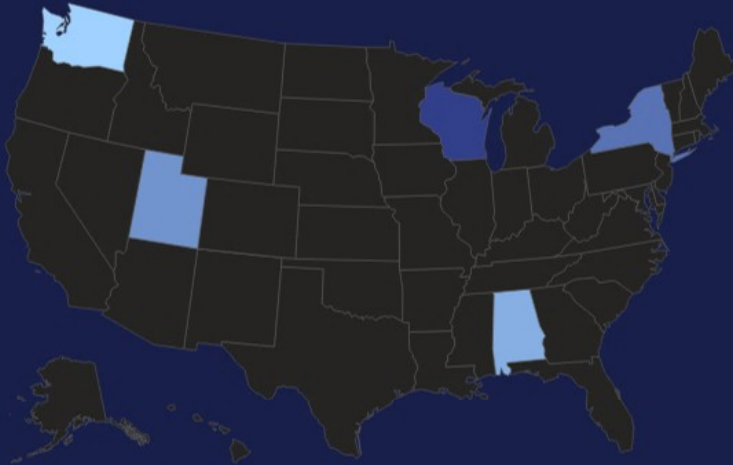
Customer | Profit Target



Customer | Qty Sold Target



Customer | Profit by State




Customer | Profit and Total Expenses

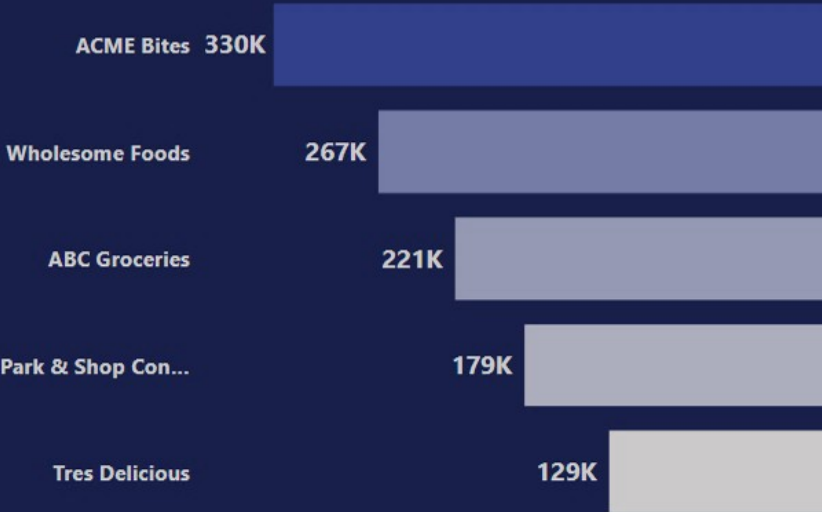
Profit Expenses



Customer | Orders



Customer | Quantity Sold



Name

All

Customer

Product

No of Products	Total Expenses	Total Profit	Total Orders	Total Qty Sold	Profit Margin
6	\$1.97M	\$2.72M	700	1.13M	58%

