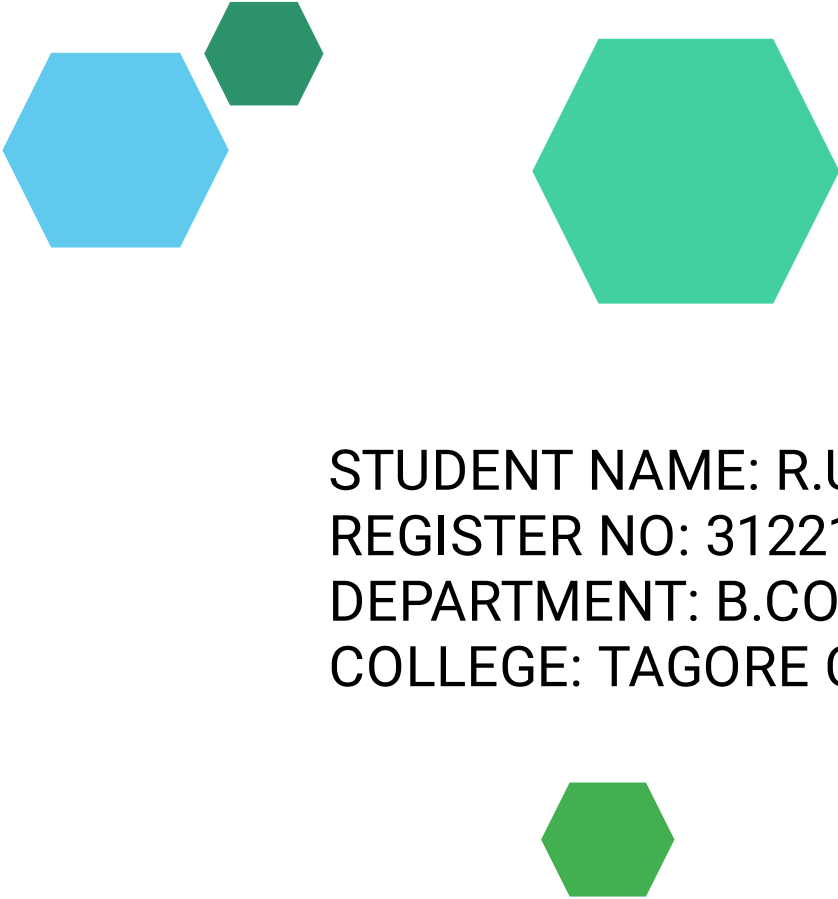



Employee Data Analysis using Excel



STUDENT NAME: R.UDHAYAKUMAR
REGISTER NO: 312213423 / asunm1455312213423
DEPARTMENT: B.COM(GENERAL)
COLLEGE: TAGORE COLLEGE OF ARTS AND SCIENCE



PROJECT TITLE



Employee Performance Analysis using Excel



Edit with WPS Office

AGEND

A

1. Problem Statement
2. Project Overview
3. End Users
4. Our Solution and Proposition
5. Dataset Description
6. Modelling Approach
7. Results and Discussion
8. Conclusion



PROBLEM STATEMENT

As an HR Manager, I need to analyze the performance of employees in our organization to identify top performers, areas for improvement, and trends in performance over time. I have access to employee data,



PROJECT OVERVIEW

- To analyze employees performance data using excel and provide insights to inform talent development programs, improve team performance, and enhance the overall employee experience



WHO ARE THE END USERS?

HR Manager,
Supervisor
Department heads
Operation manager
Business analysts



OUR SOLUTION AND ITS VALUE PROPOSITION



Solutions:

Collect and clean

Create a customizable excel

Analyze performance

Identify top performance

Develop recommendations for
improvement



Edit with WPS Office

Dataset Description

This data set contains employee performance data for [company name] employees, collected over a period of [Time frame].

The data includes:

1. Employee id
2. Name
3. Department
4. Job title
5. Performance rating



THE "WOW" IN OUR SOLUTION



The main feature is identify top performance



Edit with WPS Office

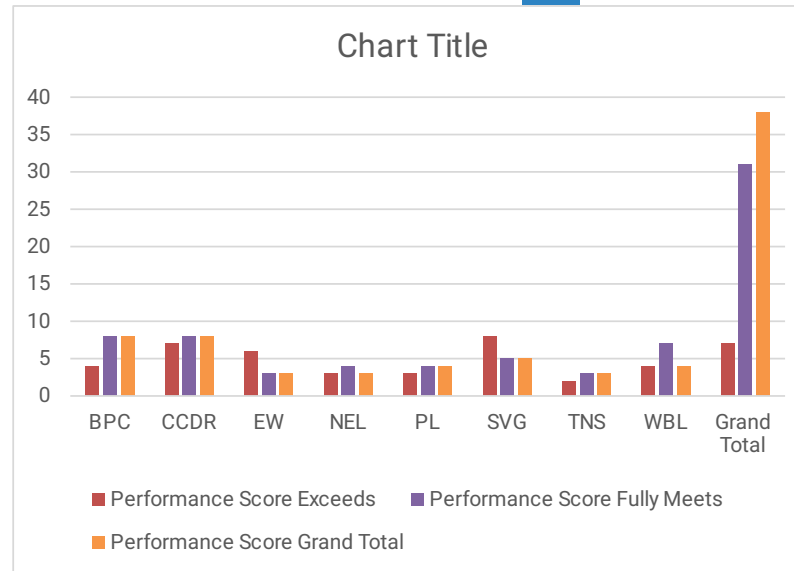


MODELLIN G

1. Descriptive analytics
2. Inferential analytics
3. Predictive analytics
4. Correlation analytics
5. Regression analytics



RESULTS



conclusion

This employee performance analysis using Excel has provided valuable insights into the relationships between performance ratings, sales targets, employee satisfaction, and other key metrics. The findings suggest that:

