

Credit Card Customer Report

Revenue
55M

Total Interest
45M

Income
576M

CSS
3.19

Q4

Q3

Q2

Q1

Week_Start_Date

All

M

30M

F

25M

Swipe

Online

Chip

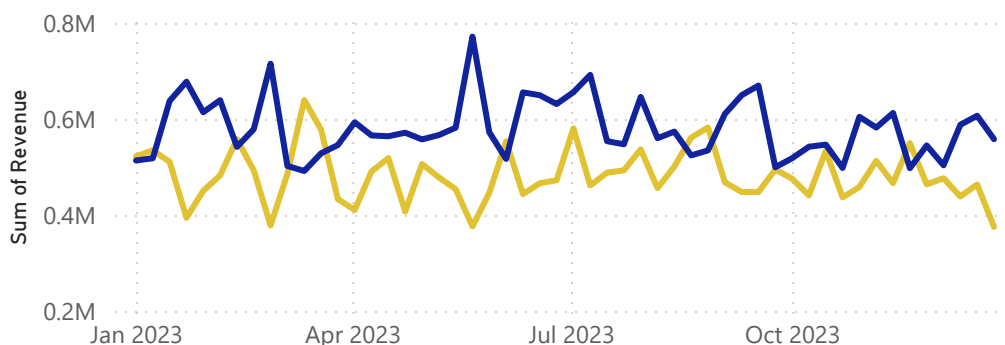
Silver

Blue

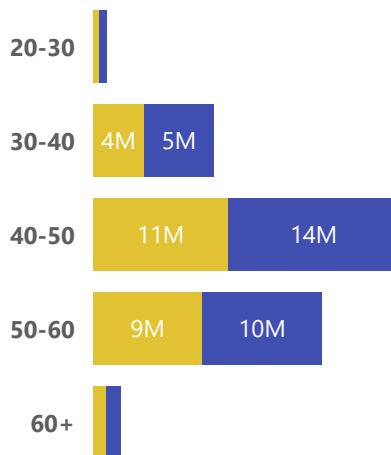
Gold

Platinum

Revenue by Week

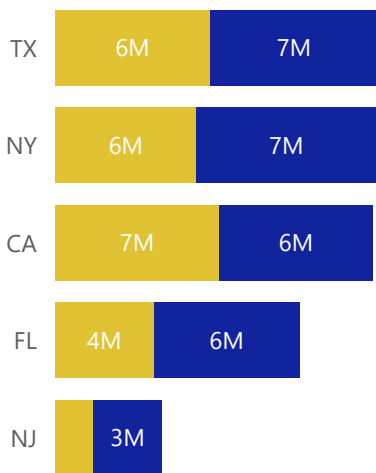


Revenue by Age

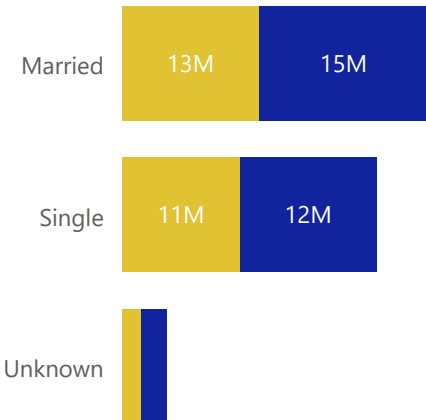


Customer_Job	Sum of Revenue	Sum of Interest_Earned	Sum of Income
Businessman	17387832	2539390	186959919
White-collar	10114656	1441074	103930055
Govt	8111701	1160016	88773989
Selfemployed	8261758	1119742	75313288
Blue-collar	6904279	952801	72262158
Retirees	4535184	630359	48675030
Total	55315410	7843382	575914439

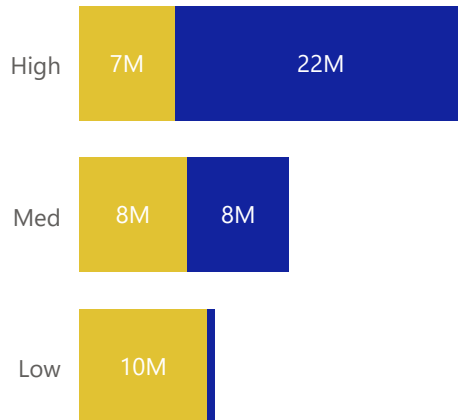
Top 5 States



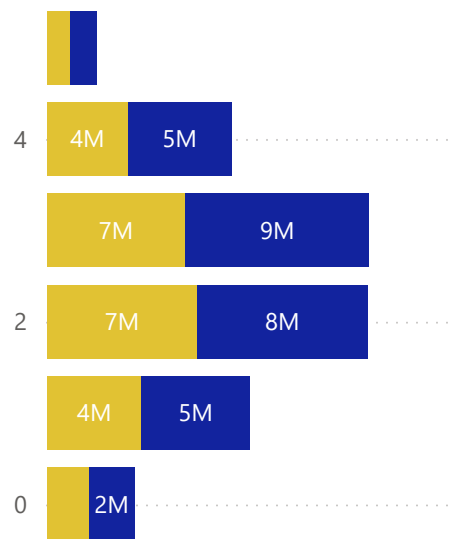
Revenue by Marital



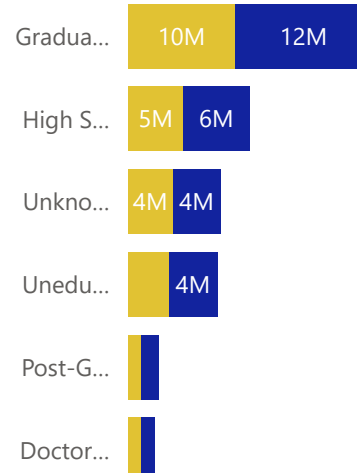
Revenue by Income



Revenue by Dependent



Revenue by Education



Credit Card Transaction Report

Revenue
55M

Total Interest
45M

Amount
8M

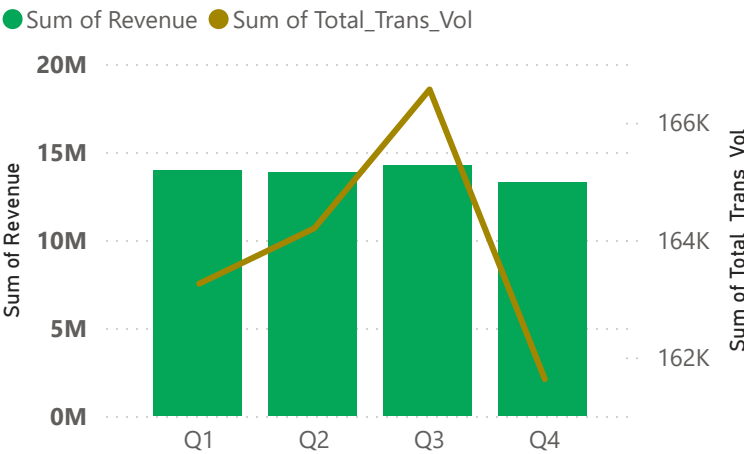
Count
656K

Card_Category	Sum of Revenue	Sum of Total_Trans_Amt	Sum of Interest_Earned
Blue	46139398	36957875	6495888
Gold	2454072	2024078	373784
Platinum	1135608	953314	161629
Silver	5586332	4586746	812081
Total	55315410	44522013	7843382

Silver Blue Gold Platinum

Low Med High

QRT Revenue and total trans count



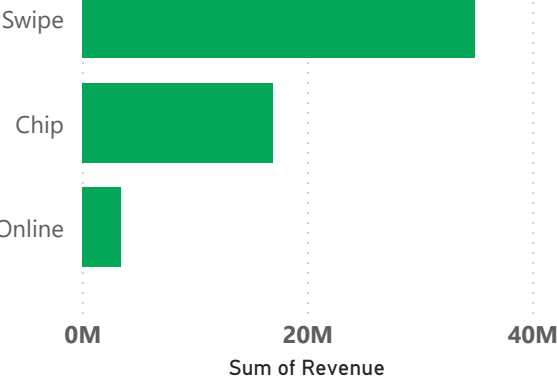
Week_Start_Date

All

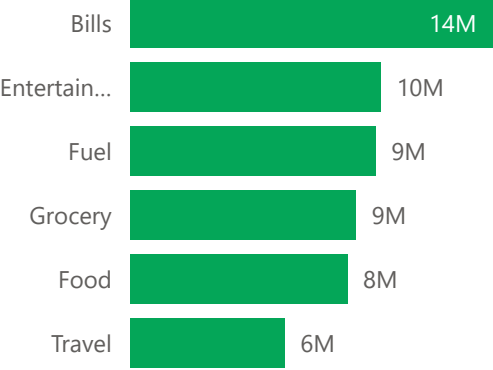
F

M

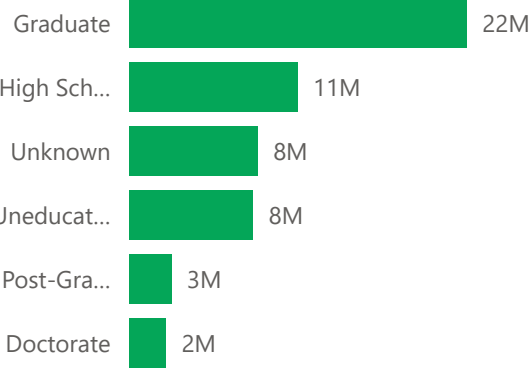
Revenue by chip



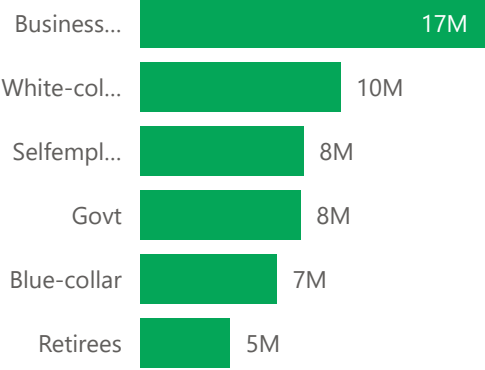
Revenue by Exp Type



Revenue by Edu_level



Revenue by customer job



Revenue by card

